

## 2 ADOPTION OF BUDGET 2017-2018

**FILE REFERENCE INT1734210** 

RESPONSIBLE GENERAL MANAGER Derek Madden

**AUTHOR** Richard Williams

### RECOMMENDATION

That Council having advertised the Budget for the financial year 2017-18 and considered the submissions received resolves as follows;

- 1. The Budget as presented for the financial year 2017-18 be adopted, without amendment;
- 2. The Chief Executive Officer be authorised to give public notice of the adoption of such budget;
- 3. All person that lodged submissions be thanked for their interest and a written response be forwarded to all submitters advising that the budget has been adopted without amendment and responding to the matters raised in their individual submissions;
- 4. The amount which Council intends to raise by general rates and the annual service charges be declared as \$81,763,700 and calculated as follows:

General Rates \$70,110,700 Garbage Charge \$9,050,900 Green Waste Charge \$2,602,100

or such further amount as is lawfully levied as a consequence of this resolution;

- 5. A general rate be declared in respect of the 2017-18 financial year and that the general rate be raised by the application of differential rates;
- 6. Each differential rate will be determined by multiplying the capital improved value of each rateable land (categorised by the characteristics described in the Budget document) by the relevant cents in the dollar of the Capital Improved Value of each property indicated in the following table:

Туре	\$/CIV
Base Rate	0.003431
Agricultural Land	0.002573
Urban Rate	0.003637
Urban Vacant Land	0.007892
Urban Commercial and Industrial	0.004976
Urban Agricultural Land	0.002916
Lakeside Residential	0.003706
Lakeside Vacant Land	0.007995

- 7. In accordance with section 4(4) of the Recreational Lands Act 1963, the amount of rates payable in respect of each of the rateable land to which that Act applies be determined by multiplying the capital improved value of that rateable land by .2573% (or 0.2573 cents in the dollar of capital improved value);
- 8. That council adopt the fees and charges for 2017-18 included within the budget;
- 9. An annual service charge be declared in respect of 2017-18 financial year for the collection and disposal of refuse and that this charge be set at of \$235.05 for land (or part) in respect of which any annual service charge may be levied, and be based on the criterion of location within council's municipal district;

## SPECIAL COUNCIL MEETING - 29 MAY 2017



- An annual service charge be declared in respect of 2017-18 financial year for the collection of green waste and that this charge be in the sum of \$132.85 for land (or part) supplied with a green waste collection service;
- 11. All rates and charges be paid in four instalments, in accordance with section 167(1) of the Local Government Act 1989:
- 12. If any rates and charges are not paid by the date on which they are due, interest be paid by the person liable to pay them in accordance with section 172 of the Local Government Act 1989:
- 13. The General Manager Corporate Services be authorised to levy and recover the general rates, annual service charges and interest in accordance with the Local Government Act 1989.

### **Attachments**

Draft Budget
 Submissions received
 Pages

### **EXECUTIVE SUMMARY**

To formally consider the Budget for the 2017-18 financial year and to resolve on the submissions received.

### **BACKGROUND**

Council at a Special Meeting held on Monday 3 April 2017 resolved to give public notice of the preparation of the budget for the forthcoming financial year and the advertising undertaken indicated that the Council would consider a recommendation to adopt the Budget at this meeting.

Any persons that lodged a submission regarding the Draft Budget or Council Plan were given the opportunity to speak to their submission at a Special Council Meeting held on Tuesday 16 May.

Council is therefore now in a position to formally resolve on the budget.

### **POLICY IMPLICATIONS**

Nil

### RELEVANCE TO COUNCIL PLAN

The budget for the forthcoming financial year has been prepared on the basis of delivering the Council Plan activities.

## CONSULTATION/COMMUNICATION

The appropriate public notice has appeared advising that the draft budget was available for inspection at the Shire Offices and at the Pakenham, Emerald and mobile libraries as well as on the Council's website seeking comment and submissions.

At the closing date for the lodgement of submissions on the Proposed Budget 2017-18 and Amended Council Plan, 18 submissions had been received. In addition, approximately 158



anonymous submissions had been received, these being postcards produced by the Property Council of Australia, titled 'Stop Penalising Retirement Village Residents'. Those persons who wished to speak in support of their submission were provided with this opportunity at a Special Council Meeting held on Tuesday 16 May 2017.

Community information sessions were held at the Officer Civic Centre, Gembrook Community Centre and Koo Wee Rup Community Centre during April 2017.

### Written submissions were received from:

Name	Date	Details
Emerald Museum and Nobelius Heritage Park Committee of Management	22/7/16	Breakdown of annual maintenance grant plus request for a Council funded Museum Officer for one day a week.

## Response:

The Nobelius Heritage Park and Emerald Museum committee budget submission consisted of:

- An increase in the annual maintenance budget from \$16,870 to \$19,400 to cover current operating costs such as internet and phone, insurances, utility costs, cleaning and security. This budget request has been supported.
- 2. The second request is for a Museum Officer 1 day per week at a cost of \$15,000 to provide professional assistance to the volunteers. This request was not funded for the following reason. In line with the now outdated museum strategic plan, Council funded and employed a Museum Officer three days per week for a 15-month period from April 2014 to June 2015. During this time the outcomes of the strategic plan were achieved. This fulfilled Council's obligation to this action of the strategic plan (Action 1.1.1)

It is recommended that the Nobelius Heritage Park and Emerald Museum committee revisit the now outdated strategic plan with a view to updating it (including outlining actions and resources required for the next 3 years).

Cockatoo Township	3/2/17	Submission of a list of 7 maintenance works projects in
Committee		order of priority.

Item 1 – Township Signage: The majority of the identified items are within the Alma Treloar reserve. Connecting the pedestrians in and around the reserve as well as directing them from McBride streets would require some targeted signage. There are currently no provisions in the draft 17/18 budget for installation of new township signage. Similar requests have previously been made by other townships who have also been informed that there is no budget available. Information board and associated directional signage could be included within the reserve and McBride Streets (wouldn't meet VicRoads standards for roadside signage on Pakenham Road). A minor signage requirements review for the township would be required to identified the required signs and their best locations as well as a design for the new information board. It is estimated that this would be in the order of \$25,000 for the review, design and implementation.

Item 2 - Seaview Avenue upgrade: To reduce some of the maintenance issues experienced on Seaview Road, Council sealed the intersection of Seaview and Lowen Roads. These works have significantly improved the safety and driveability of this road. Sealing of the remainder of Seaview Road would need to be completed under a Special Charge Scheme. Council will continue to proactively inspect and maintain Seaview Road in accordance with its Road Management Plan as well as explore alternative treatments to maintain its vast unsealed road network.

Item 3 – Puffing Billy Station Upgrade: Council officers are in support of this action and are already advocating to the Puffing Billy Railway regarding this matter. The upgrade of the



Name	Date	Details

Cockatoo station is within their masterplan, however is listed as a lower priority. Council officers will continue to advocate to have this particular project brought forward.

Item 4 – Township Art- As part of Councils commitment to Public Art, an allocation is included in the Capital Works Program for the Bi Annual Public Art works. Funds are included in the 2017/18 financial year to identify a location, engage with the community and agree on a proposed work. \$80,000 is included in the 2018/19 financial year for the delivery of the work. The next Public Art project is to be delivered in Ranges Ward.

Item 5 – Alma Treloar Playground: The Alma Treloar playground was one of the 6 playgrounds successful in receiving funding under the Growing Suburbs Fund. \$150,000 has been allocated to the upgrade of the playground. Consultation is already underway with the playground scheduled to be completed early 2018.

Item 6: Additional Bin Pickup post-Christmas period: The garbage charge is a fee-for-service provision based on a weekly pick up of the general rubbish and fortnightly pick up of recycling. Should additional services be offered or increased, this would lead to an increase in the garbage charge.

Item 7: Upgrade of Allan Bailey Hall Facilities – Council sets aside funds each year for rectification works across Council facilities. In 2017/18 \$540,000 is allocated in the budget to address building facility items across the shire. Minor maintenance has already been identified for the Allan Bailey Hall Facilities, however this will not address the issues raised. In consultation with the relevant representative/s of the Committee, Council endeavours to review the works required as part of 2017/18 financial year and prioritise works based on a comparison of other requirements across the shire.

Anonymous	Various	Postcard produced by the Property Council of Australia
		titled 'Stop Penalising Retirement Village Residents'.
		Approximately 158 of these have been received
		anonymously.
Mrs. Anna Barrie	21/4/17	Postcard produced by the Property Council of Australia
		titled 'Stop Penalising Retirement Village Residents'.
Mr Jim Barrie	21/4/17	Postcard produced by the Property Council of Australia
		titled 'Stop Penalising Retirement Village Residents'.
Mrs Judith Broad	21/4/17	Postcard produced by the Property Council of Australia
		titled 'Stop Penalising Retirement Village Residents'.
Ms Marie Loy	21/4/17	Postcard produced by the Property Council of Australia
		titled 'Stop Penalising Retirement Village Residents'.
Mr Walter Kiley	21/4/17	Postcard produced by the Property Council of Australia
		titled 'Stop Penalising Retirement Village Residents'.
E & P Cole	21/4/17	Postcard produced by the Property Council of Australia
		titled 'Stop Penalising Retirement Village Residents'.
Heritage Villas Owners	4/4/17	The fifty-five residents of the village should be entitled to a
Corporation		discount off their Council rates due to Council not called
		upon to provide any services.

## Response:

Approximate cost of giving a 5% discount to residents of retirement villages is \$20,000. This is unbudgeted at this point and should council decide to proceed it can be treated as a shortfall with savings to be found or the rate burden can be shifted to the remainder of the rate population.



Name	Date	Details
Max Hobson	4/4/17	Requests steps be taken to eliminate the health hazard being generated by dust from Council's gravel roads.

Council maintain approximately 865 kilometres of unsealed roads within the shire. To assist in minimising dust emissions, Council currently applies a road stabilising product to selected roads which is designed to bind the pavement surface which in turn minimises dust emissions. The current criteria for roads to be eligible for this program is based on road hierarchy as defined in Councils Road Management Plan. Only Local Arterial and Local Collector unsealed roads are treated. The density of abutting development, only medium and high density abutting developments are treated and impact on industry/agriculture or places of interest where the presence of an abutting establishment that may be impacted by dust generation (e.g. school, sporting facility etc).

Outside of this program, Council offer a residential funded dust suppressant program, which uses a Magnesium Chloride product known as DustMag, which is specifically designed to suppress dust emissions for a temporary period, ranging anywhere between 6 to 12 weeks depending on traffic and weather conditions that may affect the longevity of this product. Expressions of interest for this program are advertised in December and February each year. Details of this program can be found on Councils website.

Village Residents	4/4/17	Amazed and disappointed at the huge increase and
Association, Hillview		glaring inequity in the rating policy for retirement villages.
Bunyip Aged Care		Requests that Council considers setting a differential rate
		that adequately reflects the concerns of residents of all
		retirement villages within the Shire.

### Response:

Approximate cost of giving a 5% discount to residents of retirement villages is \$20,000. This is unbudgeted at this point and should council decide to proceed it can be treated as a shortfall with savings to be found or the rate burden can be shifted to the remainder of the rate population.

Nar Nar Goon Progress	12/4/17	Submission is on behalf of the Nar Nar Goon Progress
Association		Association, Nar Nar Goon Primary School and Nar Nar
		Goon Recreation Reserve Committee and requests that
		the gravel car park at the Nar Nar Goon Soldiers Memorial
		Community Centre be sealed.

## Response:

Council currently maintains a car park resealing budget aimed at maintaining the current standard of facilities. Similarly, to the management of Councils unsealed road network, the budget does not have capacity to provide for the upgrade of these types of facilities at this stage. This request has however been noted for consideration at further capital works budget developments along with other car parks identified. The estimated cost for the upgrade of this particular car park is \$35,000.

Cardinia Art Society	22/4/17	Support the proposed development of the Cardinia
		Cultural Centre, stating the project has been well
		considered and is very exciting. A petition demonstrating
		the support from the community has been included in the
		submission.

### Response:

Funds for the project have been included in the 2017/18 and 2018/19 Capital Works Program for this project. External funds will also be sought to potentially reduce the cost of the project to Cardinia.

A planning permit for the project has recently been received and detailed design will be completed by mid-2017.



Name	Date	Details
Jillian Henderson	28/4/17	Refers to Property Council of Australia postcard and the unfairness of the Council rating system for retirement village residents across Australia.
	•	ount to residents of retirement villages is \$20,000. This is

unbudgeted at this point and should council decide to proceed it can be treated as a shortfall

with savings to be found or the rate burden can be shifted to the remainder of the rate population.

1 1		
Cardinia Waters Village	1/5/17	Seek consideration for a rate differential or rate rebate
Services Association		scheme that acknowledges the fact that retirement
		villages do not use or place strain on the general
		infrastructure expenditure that Council collects on
		rateable properties.

### Response:

Approximate cost of giving a 5% discount to residents of retirement villages is \$20,000. This is unbudgeted at this point and should council decide to proceed it can be treated as a shortfall with savings to be found or the rate burden can be shifted to the remainder of the rate population.

Shoheli Sunjida	3/5/17	Things we can do and achieve – social cohesion by
		involving community, schools and businesses.

### Response:

The Australian Human Rights Commission describes the importance of Local Government's role in enabling social cohesion as follows:

"Social cohesion refers to positive social relationships – it is the bond or 'glue' that binds people.[1] A socially cohesive society is one which works towards the wellbeing of all its members, fights exclusion and marginalisation, creates a sense of belonging, promotes trust and offers its members the opportunity of upward mobility.[2]

Compared to other countries, Australia has a remarkable degree of social cohesion given its diversity. However, maintaining this cohesion can be a challenge.

Rapid social change, particularly in growth areas, can result in disharmony between newly arrived groups and established communities. Social tensions in the wider community can also play out at the local level.

Local governments are at the centre of this ever-changing environment. They know and understand their communities better than any other level of government. They deliver economic, environmental and social outcomes across a range of areas which affect community cohesion. As such, they are well placed to implement initiatives to reap the benefits of stronger, more resilient and productive communities."

From our Community Strengthening perspective we are working in partnership with our community to deliver the following initiatives:

- Providing opportunities for residents to meaningfully participate in decision making processes that affect their community.
- Supporting individuals and communities through the provision of resources, building community capacity and fostering of partnerships.
- Assisting with the development of strong and resilient communities that have the ability to identify and meet the communities' needs, achieve self-reliance, contribute to solutions and support their own advocacy efforts.

These portfolio responsibility areas demonstrate the various programs and grants supporting social cohesion. This is a snapshot of the diverse work Council undertakes:



Name	Date	Details

- Community Engagement opportunities that inform and add value to all aspects of Council business
- Neighbourhood House annual funding, programing and facility provision
- Placed based projects & initiatives such as the Neighbourhood Project enabling community groups to determine their own priority areas
- Events & awards including Australia Day celebrations, Anzac Day services (financial support), Stan Henwood and National Volunteer Week Reception and recognition.
- Community grants including Community Wellbeing & Festival & Events grants
- Facility development including design, engagement building and activation e.g. Toomah community centre and the Hills Hub
- Community Leadership initiatives. Partnering with Leadership Victoria to Deliver a comprehensive leadership program to twelve Cardinia Shire residents
- Section 86 liaison and support / governance for Township committees, halls and Progress Associations
- General community support and conduit between Council business units and community groups and individuals
- Addressing social issues with initiatives such as Together We Can to address Family Violence, Bless Food Collective to support homelessness and Food Circle Project increase food security
- Attracting new services or programs into the Shire through our Service for Success Model
- Designing and maintaining Council facility that are inclusive /accessible for residents to meet and use for activities, programs or services
- Cultural Diversity through the establishment of information referral hub, celebration of a diverse range of cultural events, with a focus on Harmony Week celebrations
- Access & Inclusion policy and action plan
- Council Reconciliation Action Plan and our partnership with various Indigenous organisations
- Ageing Well Strategy, initiatives and partnerships
- Creating a safer community through community safety strategies and actions
- Facilitating the Interfaith network
- Established a program which allows young people to tour various places of worship to understand the differences in religions
- Delivering community resilience programs and initiatives to ensure communities are more resilient to shocks and stresses in emergencies

In order to achieve social cohesion between young people and community youth services deliver a range of programs in schools. These include; GLBTI programs, respectful relationships programs, positive mental health workshops, resilience workshops and activities that support young people to be connected to their peers, school and community.

Council Youth Services are a conduit between schools, community and the service sector.

Cardinia Ratepayers & Residents Association	3/5/17	Submission includes comments in regards to the Council Plan as well as recommending items needing Council
		attention which should be noted and included in the Budget allocation.

### Response:

Plan/Budget is prepared on a conservative basis and accurately reflects the view of the organisation at this time.

# SPECIAL COUNCIL MEETING - 29 MAY 2017



Name	Date	Details	
Ivaille	Date	Details	
In accordance with its Road Management Plan. Council proactively and reactively inspects its underground and surface drainage network. Maintenance works identified as a result of these inspections are programmed to be rectified based on priority. Council is not aware of any specific drainage points requiring urgent attention north of the highway and suggests that these issues be reported to Council to enable an inspection to occur. Council is not aware of any issues regarding the drainage on Latta Road, Nar Nar Goon, however will complete an inspection of this road to determine any maintenance requirements.  The damaged metal bollard on the corner of John and Main Streets, Pakenham will be inspected			
as a result of this submission.  Rob Castelow  2/5/17  Submission relates to the draft 'Pedestrian and Bicycle Strategy 2017', which is still to be finalised and adopted by Council. By not including the draft strategy, the budget estimates beyond the current year or so are likely to be seriously understated.			
Response: The Pedestrian and Cycle Strategy, when adopted will be used by Council to advocate to State and Federal Governments to assist with the cost of delivering projects. Council has recently received \$1mill from the Federal Government and \$545,000 from the State Government for the Cockatoo to Gembrook Link of the Emerald to Gembrook Multi Use Trail. Council will include matching funding, as required in subsequent Capital Works Programs.			

## SPECIAL COUNCIL MEETING - 29 MAY 2017



All persons who lodged submissions will be thanked for their interest and a written response will be forwarded advising that the Budget has been adopted without amendment and responding to the matters raised in their individual submissions.

### FINANCIAL AND RESOURCE IMPLICATIONS

Council must prepare and adopt a budget for the forthcoming financial year to be able to fund the various services and programs required. Any reduction in revenue or increase in expenditure would require corrections to be made to the 2017-18 Budget document.

### CONCLUSION

Having complied with the Local Government Act provisions and considered the submissions received Council is in a position to formally resolve on the Budget for the 2017-18 financial year and resolve on the submissions received.



Cardinia Shire Council
Proposed Budget 2017-18

# Cardinia Shire Council Proposed Budget 2017-18

Contents		
Executive Summary		
Budget reports (contains all statutory requirements)		
Link to the Council Plan	6	
2. Services and service performance indicators	8	
3. Financial Statements	21	
Financial performance indicators	28	
<ol><li>Other budget information (grants, borrowings)</li></ol>	30	
Detailed list of capital works	33	
7. Rates and charges	41	
Budget analysis (best practice)		
Summary of financial position	51	
Budget influences	55	
10. Analysis of operating budget	57	
11. Analysis of budgeted cash position	63	
12. Analysis of capital budget	65	
13. Analysis of budgeted financial position	69	
Long term strategies		
14. Strategic resource plan	72	
15. Rating information	74	
16. Future borrowings	76	
Appendices		
A Fees and charges schedule	78	
B Budget process	85	
C Borrowing guidelines	86	

2

CARDINIA SHIRE COUNCIL

## **Executive Summary**

Council has prepared a Budget for 2017-18 which is aligned to the vision in the Council Plan. It seeks to maintain and improve services and infrastructure as well as deliver projects and services that are valued by our community, and do this within the rate increase mandated by the State Government.

#### I. Rate rise

General rates are to increase by 2.0% for the 2017-18 year. This raises total rates of \$70.111m, including \$687k generated from supplementary rates. The rate increase for the 2016-17 year was 2.5%.

Refer to Section 7 for further Rates and Charges details.

### 2. Result

The projected result for 2017-18, before adjusting for capital and other once-off items, is a surplus of \$7.664m, which is \$1.659m lower than in 2016-17. The adjusted underlying result is the net surplus or deficit for the year adjusted for capital grants, contributions of non-monetary assets and other once-off adjustments. It removes the impact of non-recurring or once-off items of revenues and expenses. The adjusted underlying result for the 2017-18 year is a surplus of \$14k which is \$29k lower than the 2016-17 year.

Refer to Sections 3 and 10 for further information on the operating budget.

### 3. Capital Works

The proposed capital works program totals \$44.864m, compared to \$36.793m for 2016-17. The program is funded by Council cash of \$31.205m, grants and contributions of \$10.659m, and \$3.0m of borrowings. \$38.971m is budgeted for infrastructure works (which includes recreation, leisure and community facilities, as well as roads, drains and footpaths), \$2.480m is budgeted for plant and equipment, and \$3.413m for property (land and buildings). The Statement of Capital Works can be found in Section 3 and further details on the capital works program can be found in Sections 6 and 12.

New projects in the capital works program total \$21.491m, the major projects being Deep Creek Reserve \$6.825m, Lang Lang recreation facility \$3.351m, James Bathe Recreation Reserve \$2.720m and Comely Banks children's facility \$2.0m. In addition, \$23.373m is budgeted for renewal and upgrade projects, including \$12.517m for recreational, leisure and community facilities and \$4.8m for roads.

The Statement of Capital Works can be found in Section 3 and further details on the capital works program can be found in Sections 6 and 12.

### 4. Budget Influences

#### External Influences

In preparing the 2017-18 budget, a number of external influences have been taken into consideration because they are likely to impact significantly on the services delivered by Council in the budget period. These include:

- Lower rate environment The overall financial impact of the lower rate environment has lead council to review it services and capital works program and to source alternative funding.
- Cost Shifting this occurs where Local Government provides a service to the community on behalf of the State or Federal Government. Over time the funds received by Local Governments do not increase in line with real cost increases. An example of this is Maternal & Child Health, where the level of payment received by Council from the State Government does not reflect the real Cost of providing the service to the community.
- Councils across Australia raise approximately 3% of the total taxation collected by all levels of Government in Australia. In addition Councils are entrusted with the maintenance of more than 30% of all Australian public assets including roads, bridges, parks, footpaths and public buildings. This means that a large proportion of Council's income must be allocated to the maintenance and replacement of these valuable public assets in order to ensure the quality of public infrastructure is maintained at satisfactory levels.

3

CARDINIA SHIRE COUNCIL

- Fire Services Property Levy this will continue to be collected by Council on behalf of the State Government with the introduction of the Fire Services Property Levy Act 2012.
- Population growth will continue to place significant stress on Council's resources.

### Internal Influences

As well as external influences, there are also internal influences which are expected to have an impact on the preparation of the 2017-18 budget. These include;

- Continued demands on Council resources for the renewal of existing assets; and The value of developer contributed assets and completed capital works together with an increase in the value of existing assets which have led to a significant increase in depreciation expense.

CARDINIA SHIRE COUNCIL

## **Budget Reports**

The following reports include all statutory disclosures of information and are supported by the analysis contained in sections 8 to 13 of this report.

This section includes the following reports and statements in accordance with the Local Government Act 1989 and the Local Government Model Financial Report.

5

- 1 Link to Council Plan
- 2 Services and service performance indicators
- 3 Financial statements
- 4 Financial performance indicators
- 5 Other budget information
- 6 Detailed list of capital works
- 7 Rates and charges

### I. Link to the Council Plan

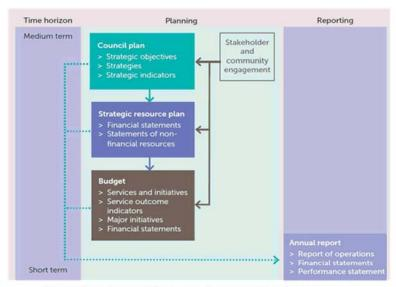
This section describes how the Annual Budget links to the achievement of the Council plan within an overall planning framework. This framework guides the Council in identifying community needs and aspirations over the long term (Vision), medium term (Council Plan) and short term (Annual Budget) and then holding itself accountable (Audited Statements).

## 1.1 Strategic planning and accountability framework

Council's strategic planning framework is designed to deliver key outcomes for the community in a financially sustainable manner. The Council Plan is prepared with reference to Council's vision.

Council determines the key outcomes it would like to achieve which form the basis of the four year Council Plan.

The Strategic Resource Plan, included in the Council Plan, summarises the financial and non-financial impacts of the objectives and strategies and determines the sustainability of these objectives and strategies. The Annual Budget is then framed within the Strategic Resource Plan, taking into account the services and initiatives included in the Annual Budget which contribute to achieving the strategic objectives specified in the Council Plan. The diagram below depicts the planning and accountability framework that applies to local government in Victoria.



Source: Department of Transport, Planning and Local Infrastructure

The timing of each component of the planning framework is critical to the successful achievement of the planned outcomes. The Council Plan, including the Strategic Resource Plan, is required to be completed by 30 June following a general election and is reviewed each year in advance of the commencement of the Annual Budget process.

CARDINIA SHIRE COUNCIL

## 1.2 Our purpose

### **Our Vision**

Cardinia Shire will be developed in a planned manner to enable present and future generations to live healthy and productive lives and to enjoy the richness of the diverse and distinctive characteristics of the Shire.

### **Our Values**

Council will provide leadership, including community engagement with stakeholders, to ensure the long-term sustainability of our communities and townships. We will be mindful of the social, environmental and economic impacts of our decisions and ensure future generations benefit from our decisions. We will practise good governance and meet recognised standards of excellence. Council will work diligently to achieve excellence in every aspect of our activities.

## 2. Services and service perfomance indicators

This section provides a description of the activities and initiatives to be funded in the Budget for the 2017-18 year and how these will contribute to achieving the strategic objectives specified in the Council Plan. It also includes a number of initiatives, major initiatives and service performance outcome indicators.

## 2.1 Strategic Objectives

The Council delivers activities and initiatives under 61 major service categories. Each contributes to the achievement of the Council's Vision as set out in the Council Plan. In addition, Council has identified five Strategic Objective Areas for the 2017-18 year, which are an integral part of achieving the Council Plan. The Annual Budget converts these activities and initiatives into financial terms to ensure that there are sufficient resources for their achievement. The following table lists the Strategic Objectives as described in the Council Plan.

Our People	We support a variety of needs and lifestyles through programs
	and activities that promote and develop the wellbeing of Cardinia
	Shire's people.
2. Our Community	We will foster a strong sense of connection between Cardinia
	Shire's diverse communities.
3. Our Environment	We will continue to plan and manage the natural and built environment for present and future generations.
4. Our Economy	We will create and support local employment and business opportunities for our community and the wider region.
5. Our Governance	We will consult with the community, as appropriate, in an open and accountable way to help in determining the key direction of Council.

## 2.2 Strategic Objective I: Our People

Goal: To support a variety of needs and lifestyles through programs and activities that promote and develop the wellbeing of Cardinia Shire's people.

### Services

Services	Service Objective	Net Surplus (Deficit) \$'000
Aquatic & Recreation Facilities	Develop and maintain high quality aquatic and dry recreation venues to encourage high level of participation at all facilities, and work in partnership with service providers to ensure the provision of high quality, well managed facilities and services.	(877)
Child and Family Services	Provide support and resources for children's services in the municipality and advocate on their behalf, support the inclusion of children with additional needs and culturally and linguistically diverse backgrounds in mainstream children's services, assist with the future planning of children's services in Cardinia, and advocate for the provision of infrastructure with government departments. To implement externally funded projects including the Preschool Field Officer and Best Start.	(648)
Community Recreation	Maximise opportunities for local residents to participate in recreation by ensuring people with special needs are included in the planning and delivery of community recreation facilities and services, supporting reserve committees of management in managing and improving facilities, supporting sport-recreation clubs to provide-improve recreational opportunities, and promote healthy lifestyles and participation in sport and recreation activities.	(1,274)
Compliance Services	Compliance Services was formed with the bringing together of the following areas: Local Laws, Health, and Planning Enforcement. Services provide to the community include animal management, enforcement of Local Laws, management of school crossing, immunisation for adults and children through public sessions and school programs, investigation of complaints about situations which can affect the health and wellbeing of the public and work with food premises business owners providing advice on food safety.	(1,026)
Emerald Lake Park - Business Management	Support the value of the park to the community of Cardinia and Victoria by effectively managing the park's commercial and recreational visitor services, coordinating the park's marketing and promotion, increasing park usage, optimising park revenues, and attracting funding for park improvements.	119
Health	To minimise environmental problems within the community and as far as practicable to ensure food safety within the community.	(675)
Infectious Diseases Control	To increase the community's immunity to preventable infectious diseases and to increase the rate of immunisation against vaccine preventable diseases.	(222)
Library	Council's Library program services the Pakenham and Emerald Libraries, and provides for a mobile library service to other townships within the Shire.	(1,916)
Maternal & Child Health		(1,336)

9

CARDINIA SHIRE COUNCIL

Recreation	Provide assets and infrastructure that improve the quality of life and	(230)
Planning	are sustainable, and ensure young people of the Shire are provided	, , ,
	with access to a range of support services, and social, cultural, and	
	recreational opportunities.	
Youth Services	Provide quality services, events and programs for young people and	(900)
	their families. Seek the opinions of Cardinia's young people in	
	relation to personal and community issues and aspirations.	
	Encourage community leadership and volunteer initiatives that	
	strengthen youth support networks and individuals.	

#### Major Initiatives

Support implementation of family violence projects in the shire at a local, regional and state level including Together We Can initiative, Family Violence Regional Strategy and White Ribbon Accreditation.

Gum Scrub Creek Integrated Child and Family Centre constuction - opening January 2018 and development of the Joint Use Agreement.

Lang Lang - design and build new community centre.

Emerald Netball Pavilion - design and build new sports facility on Pepis land.

James Bathe Reserve - design and build new sport and community facility.

Officer precinct - design and build new integrated childrens' facility.

Refurbishment and additions to the Pakenham Kindergarten facility.

Bunyip Soccer Facility - design and build new sports facility.

Worrell Reserve Pavilion - commence design of new sports facility.

Cora Lynn Reserve - commence design of new sports pavilion.

Commence design of Timbertop Integrated Childrens Centre.

Deep Creek Reserve - commence construction of eco centre, all abilities playground, demonstration wetlands and associated civil works.

### Initiatives

Support neighbourhood houses and U3As to deliver a range of training opportunities at a local level through annual funding and advice on community needs and identified gaps.

Continue to support and work colloboratively with the Section 86 Township Committees, Progress Associations, Residents and Community Groups under the placed based model of community development.

Development of Pakenham Hills Parentzone facility (partnership between Council, Primary School and Anglicare Victoria) - dependent on Shared Facility Fund.

Monitor and evaluate outcomes (with Youth Stratgy Reference Group) of the Windermere young people's mental health project.

Disseminate the new Child, Youth and Family Strategy and implement objectives.

Identify the outcomes for vulnerable and 'at risk' children and young people being achieved through the work of the Area Partnership and ensure that children and young people in vulnerable situations are kept safe and that strategies are developed for young people disenaged from education, training and work are developed.

Work with the Department of Education and Training (DET) in the pipeline planning for new schools and integrated child and family centres.

Advocate for the development of a headspace.

Identify need for new schools annually and advocate to the Victorian Government and local MPs for the allocation of funding in the state budget.

Advocate for the development of a Cardinia Shire Early Parenting Support Centre.

Advocate for the development of a Regional Autism Centre at Gum Scrub Creek.

CARDINIA SHIRE COUNCIL

10

Work in collaboration and monitor Committees of Management obligations under the Building Maintenance Policy document, to ensure building assets are being appropriately maintained and looked after.

Advocate for a large mulitservice youth facility in the growth corridor (replacement of My Place).

Pepi's Land (Emerald) Master Plan – commence construction of path linkage to Hamilton Road and revegetation planting along watercourse.

Deep Creek Reserve (Pakenham) - Master Plan – undertake earth works, service installation and commence building construction.

PB Ronald Reserve (Pakenham) – demolish depot buildings and construct car park.

Streamline and enhance online capability throughout Compliance Services and Health to improve customer experience.

### Service Performance Outcome Indicators

Service	Indicator	Performance Measure	Computation
Maternal and Child Health	Participation	Participation in the MCH service (Percentage of children enrolled who participate in the MCH service)	[Number of children who attend the MCH service at least once (in the year) / Number of children enrolled in the MCH servicel x100
Maternal and Child Health	Participation	Participation in MCH service by Aboriginal children (Percentage of Aboriginal children enrolled who participate in the MCH service)	[Number of Aboriginal children who attend the MCH service at least once (in the year) / Number of Aboriginal children enrolled in the MCH servicel x100
Libraries	Participation	Active library members (Percentage of the municipal population that are active library members)	[Number of active library members / municipal population] x100
Aquatic Facilities	Utilisation	Utilisation of aquatic facilities (Number of visits to aquatic facilities per head of municipal population)	Number of visits to aquatic facilities / Municipal population
Animal Management	Health and safety	Animal management prosecutions (Number of successful animal management prosecutions)	Number of successful animal management prosecutions
Food safety	Health and safety	Critical and major non- compliance notifications (Percentage of critical and major non-compliance notifications that are followed up by Council)	[Number of critical non-compliance notifications and major non-compliance notifications about a food premises followed up / Number of critical non-compliance notifications and major non-compliance notifications about food premises] x100

П

CARDINIA SHIRE COUNCIL

## 2.3 Strategic Objective 2: Our Community

Goal: To foster a strong sense of connection between Cardinia Shire's diverse communities.

### Services

Services	Service Objective	Net Surplus (Deficit) \$'000
Communications and Customer Communications	Facilitate effective communication between Cardinia Council, the community and other stakeholders.	(870)
Arts & Culture	Provide the Cardinia community with a high quality venue for community, civic, cultural, social, business, and entertainment events and services. Attract regional use of the venue and its services and experiences. Contribute to the cultural development of the Shire.	(354)
Family & Community Services Management	To provide leadership and community partnerships that create, sustain and enhance connected, inclusive and engaged communities that value diversity and healthy lifestyles. To manage and support community services business unit in the effective and efficient delivery of programs across the municipality. To provide evidenced based best practice in community services delivery in Cardinia.	(378)
Community Strengthening Management and Community Development and Social & Community Planning	To develop and strengthen the capacity of local not-for-profit community organisations to meet community needs using an integrated community strengthening approach. To plan and advocate for adequate and appropriate services for the Aged and other socially excluded groups and the wider community within the municipality. Support and maintain effective communication channels between Cardinia Council and Cardinia's communities. Support local community organisations to contribute to the community's benefit. Involve the community in improving quality of life in Cardinia.	(2,078)
Events	Provide Support for seven key events per year, including Australia Day Events and volunteer ceremonies and others.	(10)

### Major Initiatives

Redevelopment of Cardinia Cultural Centre stage 1 works - arts facility, dance studios, improvements to operational areas.

### Initiatives

Coordinate a range of community engagement activities in the shire. Continue to support the delivery of community identified prirorites such as the Cockatoo Road Forum advocacy issues. Provide support and expertise across a wide range of Council projects, initiatives and policies. Deliver a range of community leadership initiatives in the shire to meet identified local needs by providing targeted training for community groups/leaders.

Implement the Community Engagement policy, framework and toolkit in order to ensure community input on council projects and policies where appropriate.

12

CARDINIA SHIRE COUNCIL

Provide updates for the Child and Family Centre Build Plan.

To faciliate the work of the Aged and Disability Servcie Provider Partnership to support the delivery of the Commonwealth Home Support Program (CHSP) and the National Disability Insurance Scheme (NDIS).

Scheme (NDIS).

Upgrade pathways and walking tracks across the shire in accordance with the footpath program and revised Pedestrian Bicycle Strategy.

Upgrade identifed six playspaces from neighbourhood to regional via Growing Suburbs Funding grant.

CARDINIA SHIRE COUNCIL

13

## 2.4 Strategic Objective 3: Our Environment

Goal: To continue to plan and manage the natural and built environment for present and future generations.

### Services

Services	Service Objective	Net Surplus (Deficit) \$'000
Asset	To ensure that council's strategic and corporate objectives in	(573)
Management	relation to assets and infrastructure are effectively implemented.	
Bridges	To maintain the bridge network in order to provide the safe travel of vehicles and pedestrians. To enable the preservation of the network at an acceptable standard.	
Building	To administer and enforce building legislation within the Shire.	(3,827)
Management		
Cleansing	To ensure that parks, reserves and roads are maintained free of litter and to maintain public conveniences in a hygienic condition.	(723)
Development	To ensure that council's strategic and corporate objectives in	524
	relation to assets and infrastructure are effectively implemented.	
Development	To administer and enforce the aims and objectives of the Cardinia	(514)
Services and	Planning Scheme.	` 1
Developer		
Contribution		
Plans		
Domestic Waste	To ensure that domestic water is disposed of in accordance with the	(91)
Water	State Environment Protection Policy, Environment Protection Act	
	and Cardinia Council policy.	
Drainage	To maintain the drainage infrastructure in order to protect both the	(1,752)
Maintenance	road asset and private property and ensure a safe road network in	
	all weather conditions.	
Emerald Lake	To provide a safe, enjoyable environment for users of the park,	(297)
Park -	while improving facilities and service levels and reducing ratepayer	
Operations	subsidy.	
Safe & Inclusive Communities	To work in collaboration with relevant agencies to continuously improve the Municipal Emergency Management Plan. To facilitate planning to ensure Cardinia Shire Council remains at the forefront of Emergency Management. Develop Council's capacity and capability to undertake its mandated Emergency Management roles and responsibilities.	(885)
Engineering	To ensure that council's strategic and corporate objectives in	(2,444)
Services and	relation to assets and infrastructure are effectively implemented.	
Infrastructure		
Services Environment	Facilitate the on-going maintenance of natural and cultural	(321)
Maintenance &	resources in the Shire.	(321)
	resources in the Shire.	
Programs Environment	To facilitate sound environmental management of natural and	(662)
Management	cultural resources within the Cardinia shire. To lead Council and the	(002)
Iwanayement	community towards an environmentally sustainable future.	
Footpaths &	To maintain the street furniture, footpaths and shared path network	(1,050)
Street Furniture (Depot)	while ensuring safety and accessibility to residents and visitors.	
General Garbage Charge	To deliver efficient and cost effective waste disposal to the	474
Carbage Charge	community.	

14

CARDINIA SHIRE COUNCIL

Landscape	To maintain and enhance the landscaping under Council's control.	248
Development	To maintain and emiance the landscaping under council's control.	240
Operations	To efficiently and effectively manage Cardinia Council's operational	(968)
Management	activities whilst ensuring compliance with the road management act	(000)
Managomont	and other relevant legislation.	
Parks &	Maintain Council's parks, wet lands, garden beds, street and road-	(5,990)
Gardens	side trees and playgrounds to an aesthetically pleasing and safe	, , ,
Operations	standard to enable maximum utilisation by the community.	
Planning Policy	To administer and enforce the aims and objectives of the Cardinia	(19)
& Projects	Planning Scheme.	
Sealed Roads &	To maintain the sealed road network & bridges in order to provide	(1,045)
Bridges	safe travel for vehicles - pedestrians and to enable the preservation	
	of the network at an acceptable standard.	
Strategic	Develop and maintain a sound planning policy framework to provide	(2,497)
Planning	for the sustainable development of the natural and built environment	
	in the Shire.	
Unsealed Roads	To maintain the unsealed road network in order to provide safe	
	travel of vehicles - pedestrians and to enable the preservation of the	
	network at an acceptable standard.	
Green Waste	To ensure the efficient and effective collection, removal and	119
	disposal of waste within the Municipality. To provide services that	
	encourage diversion of waste from landfill and resource recovery.	
Weed	To manage current weed populations in an effective manner across	(204)
Management	the Shire's open space and road reserve network, with a long term	
	aim to reach eradication.	

#### Major Initiatives

Hills Hub (Emerald) Redevelopment – undertake construction and fit-out of the facility.

Depot stage 3 & 4 - complete works to the new administration centre.

Annual Access & Inclusion works in ensuring our facilities continue to meet the diverse needs of our community.

### Initiatives

Support the South East Councils Climate Change Alliance (SECCCA) through membership and participating in relevant projects.

Implement the Aspirational Energy Transition plan including completion energy retrofits of council buildings.

Implement the Integrated Water Management Plan including water-efficiency upgrades as outlined in recent water audits.

Completion and adoption of the new Sustainable Environment Strategy.

Completion of the Cannibal Creek biodiversity project that aims to improve biodiversity value along the creek via pest plant control, revegetation and education programs for neighbouring properties. Develop a Community focussed Service Planning strategy for the management of facilities, that aligns with community and service delivery needs.

Develop a Facilities Standards manual (including for Ecologically Sustainable Development (ESD) measures to be achieved, Crime Prevention Through Environmental Design (CPTED), Access & Inclusion standards, etc.) for use by staff, consultants and contractors, that ensures facilities are built and maintained to highest standards and in meeting diverse community needs.

Develop a performance based Cleaning Contract, separate from the Facilities Management Contract, for implementation by December 2017, that meets community and service standards expectations.

Consult and undertake the statutory process for the construction of a special charge scheme for O'Sullivans Road, Hill Street and Peet Street (Pakenham).

Cockatoo–Gembrook Trail – prepare tender documentation for construction of the trail and complete land acquisition.

CARDINIA SHIRE COUNCIL

15

Provide information when required to the Interface Councils' Group and South Eastern Metro Integrated Transport Group as part of aim to enhance the frequency and coverage of public transport within Cardinia and the south-east region.

Liaise with and support schools in the areas of waste minimisation, litter and recycling.

Continue working with Metropolitan Waste Resource Recovery Group and Sustainability Victoria and partnering councils to advocate advances in resource recovery.

Review effectiveness of kerbside flexible plastics recycling inititive and further promote to the community. Review Council's e-waste collection service.

Construction of the Wheeler Road Special Charge Scheme.

Promote and expand recycling of less common items (i.e. batteries, light globes etc) to accessible community locations, such as libraries and community hubs.

Commence a Township Strategy for Nar Nar Goon - collaborate with the Nar Nar Goon Township Progress Association.

Undertake a review of the Municipal Strategic Statement (MSS) in 2017-18.

Seek authorisation of Pakenham East and Pakenham South Precinct Structure Plans.

Streamline and enhance online capability throughout Development Services (Planning and Building Services) to improve customer experience.

#### Service Performance Outcome Indicators

Service	Indicator	Performance Measure	Computation
Statutory planning	Decision making	Council planning decisions upheld at VCAT (Percentage of planning application decisions subject to review by VCAT and that were not set aside)	[Number of VCAT decisions that did not set aside Council's decision in relation to a planning application / Number of VCAT decisions in relation to planning applications] x100
Waste collection	Waste diversion	Kerbside collection waste diverted from landfill (Percentage of garbage, recyclables and green organics collected from kerbside bins that is diverted from landfill)	[Weight of recyclables and green organics collected from kerbside bins / Weight of garbage, recyclables and green organics collected from kerbside bins] x100
Roads	Satisfaction	Satisfaction with sealed local roads (Community satisfaction rating out of 100 with how Council has performed on the condition of sealed local roads)	Community satisfaction rating out of 100 with how Council has performed on the condition of sealed local roads.

16

## 2.5 Strategic Objective 4: Our Economy

Goal: To create and support local employment and business opportunities for our community and the wider region.

### Services

Services	Service Objective	Net Surplus (Deficit) \$'000
Economic Development	Increase local employment opportunity, economic prosperity, and community amenity through encouragement and support for sustainable business development and sustainable new investment.	(124)
Active Communities Management	Provide co-ordinated and strategic leadership to the Active Communities business unit, including co-ordination of strategy development in each area of operation, and ensure effective management and operation of the business unit.	(249)

### Major Initiatives

Casey Cardinia Tourism - Continue to implement the Tourism Strategy to build the capacity of the group.

Undertake the Officer Employment Precinct Structure Plan with a focus on attracting local employment.

Casey Cardinia Economic Strategy - continue to work with local business to increase employment.

### Initiatives

Complete the review of Officer Town Centre in partnership with the Victorian Planning Authority (VPA) to facilitate its development.

Hold business functions to facilitate networking across local businesses.

Increase the ability for businesses to engage with Council on-line in Planning and Health.

### Service Performance Outcome Indicators

Service	Indicator	Performance Measure	Computation
Economic Development	Economic activity	Change in number of businesses (Percentage change in the number of businesses with an ABN in the municipality)	[Number of businesses with an ABN in the municipality at the end of the financial year less the number of businesses at the start of the financial year / Number of businesses with an ABN in the municipality at the start of the financial year] x 100

## 2.6 Strategic Objective 5: Our Governance

Goal: To consult with the community, as appropriate, in an open and accountable manner to assist in determining the key direction of Council.

#### Services

Services	Service Objective	Net Surplus (Deficit) \$'000
Corporate Management	Provide leadership and direction to Council staff to ensure Council's vision and Council plans and decisions are achieved.	(3,508)
Finance Management and Corporate Financials	Ensure balanced budget outcomes and prudent management of debt and asset management, for a sustainable financial environment recognising inter-generational responsibility.	3,159
Depreciation	Wear and tear of Council's non-currents assets over their useful life.	(21,843)
Governance & Property and Property & Valuation	Promote Council activities in a positive way, develop policy as required, and monitor compliance with legislative requirements.	(454)
Mayor & Councillors	Effectively resource the operations of the elected Council.	(874)

## Major Initiatives

Develop annual budget and five-year financial plan which will deliver on the actions presented in the Council plan and maintain long-term financial goals.

Ensure that asset management and financial management are transparent via the budget and planning process and ensure the long-term viability of Council.

### Initiatives

Monitor compliance with statutory reporting requirements.

Maintain and update the register of information to be available to the public.

Following adoption of the Councillor Code of Conduct and Protocols, monitor adherence to commitments and take appropriate action if required.

Ensure all contracts and procurement guidelines adhere to a full life cycle cost and are not purely driven on any one factor.

#### Service Performance Outcome Indicators

Service	Indicator	Performance Measure	Computation
Governance	Satisfaction	decisions (Community satisfaction rating	Community satisfaction rating out of 100 with how Council has performed in making decisions in the interests of the community

18

CARDINIA SHIRE COUNCIL

## 2.7 Corporate Expenditure and Revenue

The balance of funds represents the corporate expenditure and revenue to deliver the key outcomes of Council.

### Services

Services	Service Objective	Net Surplus (Deficit) \$'000
Customer Service	Provide customer service that is responsive to residents and is solution focused.	(1,243)
Fleet &	Maintain a plant fleet in an efficient manner, whilst minimising	1,129
Workshop	Council's costs, to deliver the standards agreed to by Council. NB - this is an internally generated revenue. Throughout each program's expenses, is the offsetting fleet expenditure.	1,129
Information Services and Egap	Provide the technological support to Council business units to improve their efficiency in delivery of Council services. Ensure Council's permanent and temporary corporate information is properly classified and stored to enable ease of access by staff, and to minimise Council's risk in the event of any litigation or fire.	(4,692)
Organisation Development	Provide services that are responsive to organisational needs, ensure legislative compliance, and support the development of a competent, flexible, and focused workforce committed to our shared values.	(1,494)
Service Planning & Improvement	Provide consistent integrated business planning processes ensuring actions align to the key directions of Council, monitor the effectiveness of these plans and associated service delivery through corporate performance and business activity monitoring, and build a culture of innovation through a continued focus on analysis, improvement and change implementation.	(466)
Purchasing	Ensure councils procurement is managed in a sustainable manner to achieve the best outcome for Cardinia Shire.	(56)
Rates &	Manage Cardinia's rateable properties and provide a responsive,	69,378
Revenue Services	solution focused service to rate queries.	
Rental	Provide access to affordable housing for the aged and disabled.	36
Properties		
Risk, Health & Safety	Minimise Council's exposure to risk and ensure Council staff have received the appropriate training and are operating in a safe workplace.	(1,238)

## 2.8 Performance Statement

The service performance indicators detailed in the preceding pages will be reported on within the Performance Statement which is prepared at the end of the year as required by section 132 of the Act and included in the 2017-18 Annual Report. The Performance Statement will also include reporting on prescribed indicators of financial performance and sustainable capacity, which are not included in this budget report. The full set of prescribed performance indicators are audited each year by the Victorian Auditor General who issues an audit opinion on the Performance Statement. The major initiatives detailed in the preceding pages will be reported in the Annual Report in the form of a statement of progress in the report of operations.

CARDINIA SHIRE COUNCIL

19

# 2.9 Reconciliation with budgeted operating result

	Net Surplus
	(Deficit)
	\$'000
1. Our People	(8,985)
2. Our Community	(3,690)
3. Our Environment	(24,770)
4. Our Economy	(373)
5. Our Governance	(23,521)
Total services & initiatives	(61,339)
Rates less non attributable areas	61,353
Surplus for the year	14

### 3. Financial Statements

This section presents information in regard to the Budgeted Financial Statements and Statement of Human Resources. The budget information for the years 2017-18 to 2020-21 has been extracted from the Strategic Resource Plan.

At the end of each financial year Council is required to include in the Financial Statements in its Annual Report a comparison of actual income and expenditure compared with the income and expenditure in the financial statements in the Budget.

This section includes the following budgeted information:

- 3.1 Comprehensive Income Statement
- 3.2 Balance Sheet
- 3.3 Statement of Changes in Equity
- 3.4 Statement of Cash Flows
- 3.5 Statement of Capital Works
- 3.6 Statement of Human Resources

## 3.1 Comprehensive Income Statement

			esource Plan		
	Budget	Budget		Projections	
	2016-17	2017-18	2018-19	2019-20	2020-21
	\$'000	\$'000	\$'000	\$'000	\$'000
Income					
Rates and charges	77,468	81,764	84,734	87,573	90,484
Statutory fees and fines	3,215	4,227	4,315	4,441	4,552
User fees	2,342	2,878	2,345	2,471	2,540
Grants - Operating	11,456	11,928	11,985	12,044	12,104
Grants - Capital	2,072	6,770	2,371	1,171	1,171
Contributions - monetary	118	130	51	51	51
Capital contributions - monetary	5,238	0	0	400	0
Development levies - monetary	842	881	877	895	895
Contributions - non-monetary	1,128	0	0	0	0
Interest income	752	922	623	486	379
Other income	2,740	2,547	1,845	2,006	1,888
Total Income	107,369	112,045	109,146	111,538	114,063
Expenses					
Employee costs	31,691	34,025	35,345	36,692	38,130
Materials and services	40,576	42,540	42,989	44,157	45,340
Bad & doubtful debts	172	176	176	176	176
Depreciation and amortisation	19,070	21,843	22,598	22,741	22,835
Borrowing costs	4,054	3,402	3,636	3,416	3,206
Other expenses	2,483	2,395	2,416	2,395	2,396
Total Expenses	98,046	104,381	107,160	109,577	112,082
Surplus/(deficit) for the year	9,322	7,664	1,986	1,961	1,981
less Capital income & other abnormals	(9,279)	(7,651)	(3,248)	(2,466)	(2,066)
Adjusted underlying result	43	14	(1,262)	(505)	(85)

**3.2 Balance Sheet**For the four years ending 30 June 2021

Current assets         38,788         36,150         27,560         23,201         19, 19, 19, 19, 19, 19, 19, 19, 19, 19,		2016-17	2017-18			MIN AND
Current assets         38,788         36,150         27,560         23,201         19, 19, 19, 19, 19, 19, 19, 19, 19, 19,		\$'000			2019-20	2020-21
Cash and cash equivalents*         38,788         36,150         27,560         23,201         19, Trade and other receivables         14,162         15,633         15,054         15,656         15, Inventories         16 <td></td> <td></td> <td>\$'000</td> <td>\$'000</td> <td></td> <td>\$'000</td>			\$'000	\$'000		\$'000
Trade and other receivables         14,162         15,633         15,054         15,656         15, Inventories         16         18         18	Cash and cash equivalents*					
Non-current assets classified as held for sale   8,726   0   0   0   0   0   0   0   0   0		38,788	36,150	27,560	23,201	19,247
Non-current assets         8,726         0         0         0           Other assets         560         560         560         560           Total current assets         62,251         52,359         43,189         39,433         35,           Non-current assets         761         761         761         761         761           Investments in associates and joint ventures         1,432         1,	Trade and other receivables	14,162	15,633	15,054	15,656	15,997
Other assets         560         560         560         560           Total current assets         62,251         52,359         43,189         39,433         35,           Non-current assets           Trade and other receivables         761         761         761         761           Investments in associates and joint ventures         1,432	Inventories	16	16	16	16	16
Non-current assets         62,251         52,359         43,189         39,433         35,           Non-current assets         Trade and other receivables         761         761         761         761         761           Investments in associates and joint ventures         1,432 <td>Non-current assets classified as held for sale</td> <td>8,726</td> <td>0</td> <td>0</td> <td>0</td> <td>0</td>	Non-current assets classified as held for sale	8,726	0	0	0	0
Non-current assets         761         761         761         761           Investments in associates and joint ventures         1,432	Other assets	560	560	560	560	560
Trade and other receivables         761         761         761         761           Investments in associates and joint ventures         1,432	Total current assets	62,251	52,359	43,189	39,433	35,820
Trade and other receivables         761         761         761         761           Investments in associates and joint ventures         1,432						
Investments in associates and joint ventures   1,432   1,442   1,432   1,442		704		704	704	701
Property, infrastructure, plant and equipment Intangible assets         933,538         934,076         941,172         943,692         947, 947, 948,267         949, 947, 948,267         949, 947, 948,267         949, 948,267         949, 948,267         949, 948,267         949, 948,267         949, 948,267         949, 948,267         948,267         949, 948,267         948,267         949, 948,267         949, 948,267         948,267         948,267         949, 948,267         949, 948,267         949, 948,267         949, 948,267         949, 948,267         949, 948,267         949, 948,267         949, 948,267         949, 948,267         949, 948,267         949, 948,267         949, 948,267         949, 948,267         949, 948,267         949, 948,267         949, 948,267         949, 949,267         949, 948,267         949, 949,267         949, 949,267         949, 949,267         949, 949,267         949, 949,267         949,267         949,267         949,267         949,267         949,267         949,267         949,267         949,267         949,267         949,267         949,267         949,267         949,267         949,267         949,26,267         949,267         949,267         949,267         949,267         949,26,267         949,267         949,267         949,267         949,262         947,262         949,262         947,262						761
Intangible assets         382         382         382         382         382           Total non-current assets         936,113         936,651         943,747         946,267         949,           Total assets         998,364         989,010         986,936         985,700         985,           Current liabilities           Trade and other payables         16,179         19,170         16,749         15,882         15,           Trust funds and deposits         5,405         5,405         5,405         5,405         5,           Provisions         6,408         6,408         6,840         7,302         7,           Interest Bearing Loans and Borrowings         5,579         5,599         5,874         5,563         5,           Total current liabilities         33,571         36,581         34,868         34,151         34,           Non-current liabilities         30,571         36,581         34,868         34,151         34,	,		,	-,	.,	1,432
Total non-current assets         936,113         936,651         943,747         946,267         949, 949, 949, 949, 949, 949, 949, 949,						947,405
Total assets         998,364         989,010         986,936         985,700         985,           Current liabilities           Trade and other payables         16,179         19,170         16,749         15,882         15,           Trust funds and deposits         5,405         5,405         5,405         5,           Provisions         6,408         6,408         6,840         7,302         7,           Interest Bearing Loans and Borrowings         5,579         5,599         5,874         5,563         5,           Total current liabilities         33,571         36,581         34,868         34,151         34,           Non-current liabilities         34,868         34,151         34,						382
Current liabilities         Trade and other payables       16,179       19,170       16,749       15,882       15,         Trust funds and deposits       5,405       5,405       5,405       5,405       5,         Provisions       6,408       6,408       6,840       7,302       7,         Interest Bearing Loans and Borrowings       5,579       5,599       5,874       5,563       5,         Total current liabilities       33,571       36,581       34,868       34,151       34,         Non-current liabilities						949,980
Trade and other payables       16,179       19,170       16,749       15,882       15,         Trust funds and deposits       5,405       5,405       5,405       5,       5,       5,         Provisions       6,408       6,408       6,840       7,302       7,         Interest Bearing Loans and Borrowings       5,579       5,599       5,874       5,563       5,         Total current liabilities       33,571       36,581       34,868       34,151       34,         Non-current liabilities	Total assets	998,364	989,010	986,936	985,700	985,800
Trust funds and deposits         5,405         5,405         5,405         5,           Provisions         6,408         6,408         6,840         7,302         7,           Interest Bearing Loans and Borrowings         5,579         5,599         5,874         5,563         5,           Total current liabilities         33,571         36,581         34,868         34,151         34,	Current liabilities					
Provisions         6,408         6,408         6,840         7,302         7, Interest Bearing Loans and Borrowings         5,579         5,599         5,874         5,563         5, Total current liabilities         33,571         36,581         34,868         34,151         34, Non-current liabilities	Trade and other payables	16,179	19,170	16,749	15,882	15,985
Interest Bearing Loans and Borrowings         5,579         5,599         5,874         5,563         5,           Total current liabilities         33,571         36,581         34,868         34,151         34,           Non-current liabilities	Trust funds and deposits	5,405	5,405	5,405	5,405	5,405
Total current liabilities 33,571 36,581 34,868 34,151 34,  Non-current liabilities	Provisions	6,408	6,408	6,840	7,302	7,795
Non-current liabilities	Interest Bearing Loans and Borrowings	5,579	5,599	5,874	5,563	5,674
	Total current liabilities	33,571	36,581	34,868	34,151	34,859
Provisions 1,781 1,775 1,846 1,920 1,						
		,	,	,	,	1,998
					, , , , , , , , , , , , , , , , , , , ,	39,925
						41,923
						76,782
Net assets 913,333 903,090 905,076 907,037 909,	net assets	913,333	903,090	905,076	907,037	909,018
Equity	Equity					
Accumulated Surplus 605,227 <b>593,929</b> 601,215 607,987 610,	Accumulated Surplus	605,227	593,929	601,215	607,987	610,973
Reserves 308,106 <b>309,161</b> 303,860 299,050 298,		308,106	309,161	303,860	299,050	298,045
Total equity 913,333 <b>903,090</b> 905,076 907,037 909,	Reserves					

<sup>\*</sup>Cash and cash equivalents balance has been restated in 2016-17

CARDINIA SHIRE COUNCIL

23

## 3.3 Statement of Changes in Equity

	Total \$'000	Accumulated Surplus \$'000	Revaluation Reserve \$'000	Other Reserves \$'000
2017-18				
Balance at beginning of the financial year	895,426	581,743	286,197	27,486
Surplus/(deficit) for the year	7,664	7,664	0	0
Transfer to reserves	0	5,403	0	(5,403)
Transfer from reserves	0	(881)	0	881
Balance at end of the financial year	903,090	593,929	286,197	22,964
2018-19				
Balance at beginning of the financial year	903,090	593,929	286,197	22,964
Surplus/(deficit) for the year	1,986	1,986	0	0
Transfer to reserves	0	6,178	0	(6,178)
Transfer from reserves	0	(877)	0	877
Balance at end of the financial year	905,076	601,215	286,197	17,663
Balance at end of the financial year 2019-20	905,076	601,215	286,197	17,663
	<b>905,076</b> 905,076	<b>601,215</b> 601,215	<b>286,197</b> 286,197	<b>17,663</b>
2019-20				
2019-20 Balance at beginning of the financial year	905,076	601,215	286,197	17,663
2019-20 Balance at beginning of the financial year Surplus/(deficit) for the year	905,076 1,961	601,215 1,961	286,197	17,663 0
2019-20 Balance at beginning of the financial year Surplus/(deficit) for the year Transfer to reserves	905,076 1,961 0	601,215 1,961 5,705	286,197 0 0	17,663 0 (5,705)
2019-20 Balance at beginning of the financial year Surplus/(deficit) for the year Transfer to reserves Transfer from reserves	905,076 1,961 0	601,215 1,961 5,705 (895)	286,197 0 0	17,663 0 (5,705) 895
2019-20 Balance at beginning of the financial year Surplus/(deficit) for the year Transfer to reserves Transfer from reserves Balance at end of the financial year	905,076 1,961 0	601,215 1,961 5,705 (895)	286,197 0 0	17,663 0 (5,705) 895
2019-20 Balance at beginning of the financial year Surplus/(deficit) for the year Transfer to reserves Transfer from reserves Balance at end of the financial year 2020-21	905,076 1,961 0 0 907,037	601,215 1,961 5,705 (895) 607,987	286,197 0 0 0 286,197	17,663 0 (5,705) 895 <b>12,853</b>
2019-20 Balance at beginning of the financial year Surplus/(deficit) for the year Transfer to reserves Transfer from reserves Balance at end of the financial year  2020-21 Balance at beginning of the financial year	905,076 1,961 0 0 <b>907,037</b>	601,215 1,961 5,705 (895) <b>607,987</b>	286,197 0 0 0 286,197	17,663 0 (5,705) 895 12,853
2019-20 Balance at beginning of the financial year Surplus/(deficit) for the year Transfer to reserves Transfer from reserves Balance at end of the financial year 2020-21 Balance at beginning of the financial year Surplus/(deficit) for the year	905,076 1,961 0 907,037 907,037 1,981	601,215 1,961 5,705 (895) <b>607,987</b> 607,987 1,981	286,197 0 0 0 286,197 286,197	17,663 0 (5,705) 895 12,853 12,853 0

3.4 Statement of Cash Flows

The state of the s			Strate	gic Resource	e Plan
	Budget	Budget		Projections	
	2016-17	2017-18	2018-19	2019-20	2020-21
	\$'000	\$'000	\$'000	\$'000	\$'000
	Inflows	Inflows	Inflows	Inflows	Inflows
	(Outflows)	(Outflows)	(Outflows)	(Outflows)	(Outflows)
Cash flows from operating activities					
Rates and charges	76,932	81,331	84,435	87,287	90,191
Statutory Fees and fines	3,215	4,227	4,315	4,441	4,552
User Fees	1,641	1,839	3,224	2,155	2,492
Grants - operating	11,456	11,928	11,985	12,044	12,104
Grants - capital	2,072	6,770	2,371	1,171	1,171
Contributions - monetary	118	130	51	51	51
Capital contributions - monetary	5,238	0	0	400	0
Development levies - monetary	842	881	877	895	895
Interest received	752	922	623	486	379
Other receipts	2,740	2,547	1,845	2,006	1,888
Employee costs	(31,205)	(33,546)	(34,842)	(36, 156)	(37,559)
Materials and services	(41,962)	(42,744)	(48,002)	(47,595)	(47,808)
Net cash provided by operating activities	31,838	34,284	26,881	27,185	28,355
Cash flows from investing activities Payments for property, infrastructure, plant and equipment Proceeds from sale of property,	(33,190)	(44,864)	(33,374)	(28,254)	(27,543)
infrastructure, plant and equipment	2,200	13,439	3,680	2,993	995
Net cash used in investing activities	(30,990)	(31,425)	(29,694)	(25,261)	(26,548)
Cash flows from financing activities Finance costs	(4,054)	(3,402)	(3,636)	(3,416)	(3,206)
Proceeds from Borrowings	3,250	3,000	3,450	3,000	3,000
Repayment of Interest Bearing Loans & Borrowings	(5,107)	(5,096)	(5,592)	(5,867)	(5,556)
Net cash provided by (used in) financing activities	(5,911)	(5,498)	(5,777)	(6,282)	(5,761)
Net change in cash & cash equivalents	(5,063)	(2,639)	(8,590)	(4,359)	(3,954)
Cash & cash equivalents at beginning of year	43,851	38,788	36,150	27,560	23,201
Cash & cash equivalents at end of year	38,788	36,150	27,560	23,201	19,247

## 3.5 Statement of Capital Works

	-	-	Strateg	Plan	
	Budget	Budget		Projections	0000 04
	2016-17	2017-18	2018-19	2019-20	2020-21
	\$'000	\$'000	\$'000	\$'000	\$'000
New works					
Property					
Land	1,200	2,000	1,300	1,500	1,500
Buildings	1,153	1,413	1,328	1,921	1,722
Total Property	2,353	3,413	2,628	3,421	3,222
Plant and equipment					
Plant, machinery and equipment	2,350	2,070	2,360	2,210	2,040
Computers and telecommunications	400	410	460	460	580
Total Plant and equipment	2,750	2,480	2,820	2,670	2,620
Infrastructure					
Roads	8,210	4,900	4,938	5,653	5,695
Bridges	600	700	420	452	463
Footpaths and cycleways	1,512	2,375	2,702	1,401	1,529
Drainage	380	400	421	450	450
Recreation, leisure and community facilities	17,326	22,393	16,457	11,699	10,964
Parks, open space and streetscapes	3,030	7,595	2,826	2,232	1,862
Off street car parks	152	88	92	96	99
Other infrastructure	480	520	570	880	640
Total Infrastructure	31,690	38,971	28,426	22,863	21,702
Total new works	36,793	44,864	33,874	28,954	27,544
•					
Represented by:					
New asset expenditure	17,266	21,491	18,220	13,744	11,415
Asset renewal expenditure	11,267	11,457	11,076	10,210	12,134
Asset upgrade expenditure	8,260	11,916	4,579	5,000	3,995
Total capital works	36,793	44,864	33,874	28,954	27,544

## 3.6 Statement of Human Resources

For the four years ending 30 June 2021

			Strateg	ic Resource	Plan
	Budget	Budget	F	Projections	
	2016-17	2017-18	2018-19	2019-20	2020-21
	\$'000	\$'000	\$'000	\$'000	\$'000
Staff expenditure					
Salaries and Oncosts - operating	30,792	33,130	34,424	35,744	37,154
Total staff expenditure	30,792	33,130	34,424	35,744	37,154
Staff numbers	EFT	EFT	EFT	EFT	EFT
Employees	315.0	322.8	325.8	328.3	331.3
Total staff numbers	315.0	322.8	325.8	328.3	331.3

Summaries of human resources expenditure and Equivalent Full Time (EFT) counts, categorised according to the organisational structure of Council, are included below.

	Comprises		
	Budget	Permanent	Permanent
Division	2017-18	Full Time	Part Time
	\$'000	\$'000	\$'000
Chief Executive Officer	2,684	2,684	
Assets & Services	9,620	8,948	673
Corporate Services	6,603	5,271	1,332
Community Wellbeing	7,118	4,610	2,508
Planning & Development	5,627	4,445	1,182
People & Culture	545	433	112
Total permanent staff expenditure	32,197	26,390	5,806
Casuals and other expenditure	934		
Total expenditure	33,130		

	Comprises		
the second secon	Budget	Permanent	Permanent
Division	2017-18	Full Time	Part Time
	EFT	EFT	EFT
Chief Executive Officer	11.5	11.5	-
Assets & Services	107.2	100.0	7.2
Corporate Services	64.8	49.5	15.3
Community Wellbeing	66.4	42.0	24.4
Planning & Development	57.7	43.0	14.7
People & Culture	5.2	4.0	1.2
Total permanent staff	312.8	250.0	62.8
Casuals and other	9.9		
Total EFT	322.8		

CARDINIA SHIRE COUNCIL

## 4. Financial performance indicators

The following table highlights Council's current and projected performance across a range of key financial indicators (KPIs). KPIs provide a useful analysis of Council's financial position and performance and should be used in the context of the organisation's objectives.

Indicator	Measure	Notes		Budget 2017-18	P	c Resou rojection 2019-20	s	ren
Operating position								
Adjusted underlying result	Adjusted underlying surplus (deficit) / Adjusted underlying revenue	1	0.0%	0.0%	-1.2%	-0.5%	-0.1%	0
Liquidity								
Working Capital	Current assets / current liabilities	2	185.4%	143.1%	123.9%	115.5%	102.8%	•
Unrestricted cash	Unrestricted cash / current liabilities		99.4%	84.0%	63.5%	52.1%	39.7%	-
Obligations								_
Loans and borrowings	Interest bearing loans and borrowings / rate revenue	3	71.3%	65.0%	60.2%	55.0%	50.4%	+
Loans and borrowings	Interest and principal repayments / rate revenue		11.5%	10.1%	10.6%	10.3%	9.4%	+
Indebtedness	Non-current liabilities / own source revenue		59.5%	53.4%	50.1%	45.9%	42.0%	+
Asset renewal	Asset renewal expenditure / depreciation	4	59.1%	52.5%	49.0%	44.9%	53.1%	
Stability								
Rates concentration	Rate revenue / adjusted underlying revenue	5	79.0%	78.3%	80.0%	80.3%	80.8%	0
Rates effort	Rate revenue / property values (CIV)		0.4%	0.4%	0.4%	0.4%	0.4%	0
Efficiency								
Expenditure level	Total expenditure / no. of assessments		\$2,521	\$2,582	\$2,556	\$2,523	\$2,495	٥
Expenditure level	Specific purpose grants expended / Specific purpose grants received		100.0%	100.0%	100.0%	100.0%	100.0%	0
Revenue level	Residential rate revenue / No. of residential assessments		\$1,527	\$1,549	\$1,580	\$1,609	\$1,636	+
Workforce turnover	No. of resignations & terminations / average no. of staff							

## Key to Forecast Trend:

- + Forecast improvement in Council's financial performance-financial position indicator
- o Forecasts that Council's financial performance-financial position indicator will be steady
- Forecast deterioration in Council's financial performance-financial position indicator

## Notes to indicators

- Adjusted underlying result An indicator of the sustainable operating result required to enable Council
  to continue to provide core services and meet its objectives. A small surplus is forecast in 2017-18 and
  deficits in the subsequent three years.
- 2. Working Capital The proportion of current liabilities represented by current assets. Working capital is forecast to decrease over the four year period. Current liabilities remain realtively stable, whilst current assets reduce, primarily due to a reduction in cash and cash equivalents.
- Loans & Borrowings Trend indicates Council's reducing reliance on debt against its annual rate revenue through redemption of long term debt.

CARDINIA SHIRE COUNCIL

28

- 4. Asset renewal This percentage indicates the extent of Council's renewals against its depreciation charge (an indication of the decline in value of its existing capital assets). A percentage greater than 100 indicates Council is maintaining its existing assets, while a percentage less than 100 means its assets are deteriorating faster than they are being renewed and future capital expenditure will be required to renew assets.
- 5. Rates Concentration Reflects extent of reliance on rate revenues to fund all of Council's on-going services. Trend over the period is stable.

CARDINIA SHIRE COUNCIL

## 5. Other budget information (required by the Regulations)

This section presents other budget related information required by the Regulations.

This section includes the following statements and reports:

- 5.1.1 Grants operating
- 5.1.2 Grants capital
- 5.1.3 Statement of borrowings

## 5.1.1 Grants - operating (\$0.472 million increase)

Operating grants include all monies received from State and Federal sources for the purposes of funding the delivery of Council's services to ratepayers. Overall, the level of operating grants is expected to increase by 4.1% or \$472k over 2016-17. A list of operating grants by type and source, classified into recurrent and non-recurrent, is included below:

Operating grant funding types and source	Budget 2016-17	Budget 2017-18	Variance
2025	\$'000	\$'000	\$'000
Recurrent - Commonwealth Government			
Victoria Grants Commission	9,408	9,643	235
Recurrent - State Government			
Best Start program	112	116	4
Community Health	148	220	72
Community Safety	45	45	0
Disability	138	145	7
Emergency Management	110	94	(15)
Environment & Heritage	62	65	3
Families & Children	185	209	24
Local Infrastructure	6	6	0
Maternal & Child Health	989	1,039	50
Recreation	79	56	(23)
School Crossing Supervisors	174	288	114
Total Recurrent Grants	11,456	11,928	472
<b>Total Operating Grants</b>	11,456	11,928	472

## 5.1.2 Grants - capital (\$4.698 million increase)

Capital grants include all monies received from State and Federal sources for the purposes of funding the capital works program. Budgeted capital grants have decreased by \$4.698m or 226.7% compared to 2016-17. The budgeted grants are \$2.3m for Roads to Recovery and Victoria Grants Commission for local roads funding, \$500k for Holm Park Road Recreation Reserve carpark sealing, \$800k for a new children's facility, \$2.825m for Deep Creek Reserve, and \$345k for the Emerald-Gembrook Trail. A list of capital grants by type and source, classified into recurrent and non-recurrent, is included below:

Capital grant funding types and source	Budget 2016-17	Budget 2017-18	Variance
Capital grant funding types and source	\$'000	\$'000	\$'000
Recurrent - Commonwealth Government			
Victoria Grants Commission	780	800	20
Roads to Recovery	1,292	1,500	208
Total Recurrent Grants	2,072	2,300	228
Non-Recurrent - Commonwealth Government			
Recreation	0	500	500
Non-Recurrent - State Government			
Local Infrastructure	0	800	800
Recreation	0	3,170	3,170
Total Non-Recurrent Grants	0	4,470	4,470
Total Capital Grants	2,072	6,770	4,698

## 5.1.3 Statement of Borrowings

The table below shows information on borrowings specifically required by the Regulations.

	Budget	Budget
	2016-17	2017-18
	\$'000	\$'000
Total borrowings as at 30 June prior year	57,116	55,259
Total amount proposed to be borrowed	3,250	3,000
Total amount projected to be redeemed	(5,107)	(5,096)
Total projected borrowings as at 30 June	55,259	53,163

## 6. Detailed list of capital works

This section presents a listing of the capital works projects that will be undertaken for the 2017-18 year.

The capital works projects are grouped by class and include new works for 2017-18 and works carried over from 2016-17.

CARDINIA SHIRE COUNCIL 33 PROPOSED BUDGET 2017-18

Capital works program
For the year ending 30 June 2018

## 6.1 New works 2017-18

Capital Works Area	Project cost		Asset expend	diture type		Summary of funding sources							
	\$'000	New \$'000	Renewal \$'000	Upgrade \$'000	Expansion \$'000	Grants \$'000	Grants received prior year \$'000	Contributions \$'000	Council cash \$'000	Borrowings \$'000			
PROPERTY													
Land													
Land Acquisition	2,000	2,000							500	1,500			
Total Land	2,000	2,000	-	-	-			-	500	1,500			
Buildings													
Civic Centre Ground Floor fit out	200	200							200				
Buildings	563		563						563				
Disability Access Works	150		150						150				
Purton Road Depot Development	500			500						500			
Total Buildings	1,413	200	713	500	-				913	500			
TOTAL PROPERTY	3,413	2,200	713	500	-				1,413	2,000			

CARDINIA SHIRE COUNCIL 34 PROPOSED BUDGET 2017-18

Page 91 Attachment 1 - Draft Budget

Capital Works Area	Project cost		Asset expend	liture type		Summary of funding sources						
Capital Horis Alea	\$'000	New \$'000	Renewal	Upgrade \$'000	Expansion \$'000	Grants \$'000	Grants received prior year \$'000	Contributions \$'000	Council cash \$'000	Borrowings \$'000		
PLANT AND EQUIPMENT	\$ 000	\$ 000	\$ 000	\$ 000	\$ 000	\$ 000	\$ 000	\$ 000	\$ 000	\$ 000		
Plant, Machinery and Equipment New plant program Plant replacement	50 2,020	50	2,020						50 2,020			
Total Plant, Machinery and Equipment	2,070	50	2,020		-		•		2,070	•		
Computers and Telecommunications GIS Strategy IT Strategy	60 350			60 350					60 350			
Total Computers and Telecommunications	410	-	-	410	-		-		410	-		
TOTAL PLANT AND EQUIPMENT	2,480	50	2,020	410	-		_		2,480	-		

CARDINIA SHIRE COUNCIL 35 PROPOSED BUDGET 2017-18

Confeet Works Assa	Project		Asset expend	diture type		Summary of funding sources						
Capital Works Area	cost						Grants received prior					
	\$'000	New \$'000	Renewal \$'000	Upgrade \$'000	Expansion \$'000	Grants \$'000	year \$'000	Contributions \$'000	Council cash \$'000	Borrowings \$'000		
INFRASTRUCTURE			1101000					10-40 mm mm				
Roads												
Traffic management devices	100	100							100			
Pavement Renewals (reconstruction)	1,337		1,337			1,200			137			
Resurfacing	1,977		1,977			600			1,377			
Resurfacing Preparation	506		506			100.0			506			
Unsealed Road Resheeting	960		960			500			460			
Special Charge Schemes - General Allocation	20			20					20			
Total roads	4,900	100	4,780	20	-	2,300			2,600	-		
										,		
Bridges												
Bridges - replacement/upgrade	700		700						700			
Total Bridges	700	-	700	-	-	-			700	-		
Footpaths and Cycleways						l						
Emerald-Gembrook Trail	770	770				345			425			
Equestrian Trails strategy implementation	50	50							50			
Pedestrian & Bicycle strategy - shared path linkages	250	250							250			
Footpaths	600	600							600			
Concrete footpaths	563		563						563			
Equestrian Trails	50		50						50			
Gravel pathway resheeting	92		92						92			
Total Footpaths and Cycleways	2,375	1,670	705	-	-	345			2,030	-		
Drainage												
Drainage Prainage Pra	400		400						400			
Total Drainage	400	-	400			-			100	-		

CARDINIA SHIRE COUNCIL 36 PROPOSED BUDGET 2017-18

Capital Works Area	Project cost	diture type		Summary of funding sources						
Capital Works Area	cost						Grants received prior			
		New	Renewal	Upgrade	Expansion	Grants	year	Contributions		Borrowings
	\$'000	\$'000	\$'000	\$'000	\$'000	\$'000	\$'000	\$'000	\$'000	\$'000
Recreational, Leisure and Community Facilities	500	500						500		
Comely Banks (Henry Rd West) Recreation Reserve	500	500						500		
Cora Lynn Reserve Pavilion	50	50							50	
Design Construct of the Bunyip Soccer Facility	150	150							150	
Emerald Netball Pavillion/Courts	525	525						0.000	525	
Gin Gin Bin Recreation Reserve	100	100				39-9-55		100		
Integrated Childrens Facility - Comely Banks (open 2018)	2,000	2,000				800		1,200		
Integrated Childrens Facility - Timbertop (open 2020)	100	100						100		
James Bathe Recreation Reserve	2,720	2,720						1,889	831	
Lang Lang Recreation Facility	3,351	3,351							2,881	470
McMullen Recreation Reserve Master Plan	100	100						100		
Public Toilets	180	180							100	80
Worrell Reserve pavilion	100	100							100	
BMX Facility Asset renewal	30		30						30	
Cardinia Cultural Centre	60		60						60	
Golf Club Capital Expenditure	400		400						400	
Netball/Tennis courts	256		256						256	
Public Art Program	5		5						5	
Recreation reserve resurfacing	650		650						650	
Swimming facilities	330		330						330	
Cardinia Cultural Centre Exhibition Space	8,500			8,500					8,500	
Community Grants	550			550					550	
Library Upgrades	40			40					40	
Officer Pavilion extension	150			150					150	
PB Ronald Reserve	476			476					476	
Recreation Reserve development - Holm Park Rd	850			850		500			350	
Recreation Reserve lighting and power upgrade	180			180					180	
SRV Minor Grants matching funding	40			40					40	
Total Recreation, Leisure and Community Facillities	22,393	9,876	1,731	10,786		1,300		- 3,889	16,654	550

CARDINIA SHIRE COUNCIL 37 PROPOSED BUDGET 2017-18

Capital Works Area	Project cost		Asset expend	diture type		Summary of funding sources							
Capital Works Area	Cost					Grants received prior							
	\$'000	New \$'000	Renewal \$'000	Upgrade \$'000	Expansion \$'000	Grants \$'000	year \$'000		Council cash \$'000	Borrowings \$'000			
Parks, Open Space and Streetscapes			110111111111111111111111111111111111111	30000000									
Implemetation of Pepi's Land Strategy	100	100								100			
New playgrounds and recreation facilities for young people	100	100								100			
Tree planting program	50	50							50				
Deep Creek Reserve	6,825	6,825				2,825			3,750	250			
Playgrounds	220		220			17,000,000			220				
Tree management at high risk sites	100		100						100				
Emerald Lake Park Strategic Plan	50			50					50				
Open Space Program	150			150					150				
Total Parks, Open Space and Streetscapes	7,595	7,075	320	200	-	2,825			4,320	450			
Off Street Car Parks													
Carpark resurfacing	88		88						88				
Total Off Street Car Parks	88	-	88	-	-	-			88	-			
Other Infrastructure									100				
Tourism Promotion	100	100							100				
Environmental projects	200	200							200				
Installation of new lighting	70	70							70				
Priority Works  Total Other Infrastructure	150 520	150 <b>520</b>							150 <b>520</b>				
Total Other Infrastructure	520	520				-			520	-			
TOTAL INFRASTRUCTURE	38,971	19,241	8,724	11,006	-	6,770		3,889	27,312	1,000			
TOTAL NEW CAPITAL WORKS 2017-18	44,864	21,491	11,457	11,916		6,770		3,889	31,205	3,000			
	,031	2.,.31	,	,		5,.70		2,500	0.,200	5,500			
Summary													
PROPERTY	3,413	2,200	713	500	-	-			1,413	2,000			
PLANT AND EQUIPMENT	2,480	50	2,020	410	-	-			2,480	-			
INFRASTRUCTURE	38,971	19,241	8,724	11,006	-	6,770		3,889	27,312	1,000			
TOTAL NEW CAPITAL WORKS 2017-18	44,864	21,491	11,457	11,916	-	6,770			31,205	3,000			

CARDINIA SHIRE COUNCIL 38 PROPOSED BUDGET 2017-18

## 6.2 Works carried over from 2016-17

Control Works Asset	Project		Asset expen	diture type	Summary of funding sources							
Capital Works Area	cost	New	Renewal	Upgrade	Expansion	Grants	Grants received prior year		Council cash	Borrowings		
	\$'000	\$'000	\$'000	\$'000	\$'000	\$'000	\$'000	\$'000	\$'000	\$'000		
PROPERTY												
	- 1											
Buildings									07			
Disability Access Works	67 353		67						67			
Buildings	420		353 420						353 420			
Total Buildings	420		420		-		-		420			
TOTAL PROPERTY	420		420		-				420			
INFRASTRUCTURE	I											
Roads												
Lang Lang Bypass	1,036	1,036							500	536		
Ivory Drive Pakenham	220			220				110	110			
Wheeler Road Maryknoll	243			243				121	122			
Fairbridge Lane Cockatoo	418			418					418			
McGregor Rd Pakenham duplication	954			954					954			
O'Sullivans Road, Hill Street, & Peet Street, Pakenham	2,864			2,864				2,864				
Total roads	5,735	1,036	-	4,699	-		-	- 3,094	2,104	53		
Pridge												
Bridges	100		100						100			
Bridges - replacement/upgrade  Total Bridges	100		100 100				_		100			
Total Bridges	100		100		-		-		100			
Footpaths and Cycleways												
Emerald-Gembrook Trail	50	50							50			
Total Footpaths and Cycleways	50	50	-	-	-		-					
Recreational, Leisure and Community Facilities												
Public toilets - Cardinia & Cora Lynn	18	18							18			
Comely Banks (Henry Rd West) Recreation Reserve	100	100						100				
Integrated Children's Facility - Comely Banks	108	108			l			68				
Arena double kindergarten	214	214			l			214				
Lang Lang Sporting Facilities	2,225	2,225			l			2,000				
Emerald Netball Pavilion/Courts	2,513	2,513			l				2,002			
Hills Community Hub	4,892	4,892							3,242	1,650		

CARDINIA SHIRE COUNCIL 39 PROPOSED BUDGET 2017-18

Recreation reserve resurfacing	60		60					60	
Total Recreation, Leisure and Community Facillities	10,131	10,071	60	-	-	-	2,382	5,587	2,161

Capital Works Area	Project cost	9	Asset expend	diture type		Summary of funding sources							
	\$'000	New \$'000	Renewal	Upgrade \$'000	Expansion \$'000	Grants \$'000	Grants received pr year \$'000		Contributions \$'000	Council cash	Borrowings \$'000		
Parks, Open Space and Streetscapes													
Deep Creek Reserve	1,500	1,500								1,500	477		
Total Parks, Open Space and Streetscapes	1,500	1,500	-	2	-				-	1,500	-		
TOTAL INFRASTRUCTURE	17,515	12,656	160	4,699	-				5,477	9,342	2,697		
TOTAL WORKS CARRIED OVER FROM 2016-17	17,935	12,656	580	4,699	-				5,477	9,761	2,697		
Summary													
PLANT AND EQUIPMENT	420	-	420	-	-		-	-	-	420	-		
INFRASTRUCTURE	17,515	12,656	160	4,699	-		-	-	5,477	9,342	2,697		
TOTAL WORKS CARRIED OVER FROM 2016-17	17,935	12,656	580	4,699	-		-	-	5,477	9,761	2,697		

CARDINIA SHIRE COUNCIL 40 PROPOSED BUDGET 2017-18

## 7. Rates and charges

This section presents information about rates and charges which the Act and the Regulations require to be disclosed in the Council's annual budget.

7.1 The rate in the dollar to be levied as general rates under section 158 of the Act for each type or class of land compared with the previous financial year.

Type or class of land	2016-17	2017-18	Change
and the second s	\$/CIV	\$/CIV	%
Base Rate	0.003364	0.003431	2.0%
Agricultural Land	0.002523	0.002573	2.0%
Urban Rate	0.003566	0.003637	2.0%
Urban Vacant Land	0.007737	0.007892	2.0%
Urban Commercial and Industrial	0.004878	0.004976	2.0%
Urban Agricultural Land	0.002859	0.002916	2.0%
Lakeside Residential	0.003633	0.003706	2.0%
Lakeside Vacant Land	0.007838	0.007995	2.0%
Rate concession for cultural and recreational land	25%	25%	0.0%

7.2 The estimated total amount to be raised by general rates in relation to each type or class of land, and the estimated total amount to be raised by general rates, compared with the previous financial year.

Type or class of land	2016-17	2017-18
	\$	\$
Base Rate	24,180,851	25,037,262
Agricultural Land	3,136,669	3,216,349
Urban Rate	25,223,789	27,186,203
Urban Vacant Land	4,414,227	4,717,248
Urban Commercial and Industrial	5,234,474	5,496,690
Urban Agricultural Land	129,717	104,297
Lakeside Residential	3,441,891	3,545,928
Lakeside Vacant Land	43,462	18,708
Cultural and Recreational Land	98,952	100,957
Supplementary	714,568	687,058
Total amount to be raised by general rates	66,618,600	70,110,700

7.3 The number of assessments in relation to each type or class of land, and the total number of assessments, compared with the previous financial year.

Type or class of land	2016-17	2017-18
	#	#
Base Rate	14,717	14,939
Agricultural Land	1,165	1,170
Urban Rate	17,531	18,661
Urban Vacant Land	1,779	1,893
Urban Commercial and Industrial	1,283	1,333
Urban Agricultural Land	16	15
Lakeside Residential	2,371	2,398
Lakeside Vacant Land	23	12
Cultural and Recreational Land	5	5
Total number of assessments	38,890	40,426

## 7.4 The basis of valuation to be used is the Capital Improved Value (CIV).

# 7.5 The estimated total value of each type or class of land, and the estimated total value of land, compared with the previous financial year.

Type or class of land	2016-17	2017-18
	\$	\$
Base Rate	7,188,124,439	7,296,770,439
Agricultural Land	1,243,230,000	1,249,815,000
Urban Rate	7,073,730,000	7,474,240,000
Urban Vacant Land	570,520,000	597,745,000
Urban Commercial and Industrial	1,073,122,000	1,104,738,000
Urban Agricultural Land	45,365,000	35,765,000
Lakeside Residential	947,365,000	956,895,000
Lakeside Vacant Land	5,545,000	2,340,000
Cultural and Recreational Land	39,220,000	39,230,000
Total value of land	18.186.221.439	18.757.538.439

Draft Budget

7.6 The rate or unit amount to be levied for each type of service rate or charge under section 162 of the Act compared with the previous financial year.

	Per Rateable Property	Per Rateable Prop	erty
Type of Charge	2016-17	2017-18	Change
7,000,000,000,000	\$	\$	%
Garbage Charge	235.05	235.05	0.0%
Green Waste Charge	132.85	132.85	0.0%

7.7 The estimated total amount to be raised by each type of service rate or charge, and the estimated total amount to be raised by service rates and charges, compared with the previous financial year.

2.50	2016-17	2017-18
Type of Charge	\$	\$
Garbage Charge	8,612,800	9,050,900
Green Waste Charge	2,236,500	2,602,100
Total amount to be raised by charges	10,849,300	11,653,000

7.8 The estimated total amount to be raised by all rates and charges compared with the previous financial year.

	2016-17	2017-18
Type of Charge	\$	\$
General Rates	66,618,600	70,110,700
Garbage Charge	8,612,800	9,050,900
Green Waste Charge	2,236,500	2,602,100
Total amount to be raised by rates and charges	77,467,900	81,763,700

## 7.9 Any significant changes that may affect the estimated amounts to be raised by rates and charges.

There are no known significant changes which may affect the estimated amounts to be raised by rates and charges. However, the total amount to be raised by rates and charges may be affected by:

- · The making of supplementary valuations;
- · The variation of returned levels of value (e.g. valuation appeals);
- $\cdot\,$  Changes of use of land such that rateable land becomes non-rateable land and vice versa; and
- · Changes of use of land such that residential land becomes business land and vice versa.

CARDINIA SHIRE COUNCIL

#### 7.10 Differential rates

#### Rates to be levied

The rate and amount of rates payable in relation to land in each category of differential are:

The American Control of the Control	NAME OF STREET	
Type or class of land	2016-17	2017-18
	cents/\$CIV	cents/\$CIV
Base Rate	0.3364	0.3431
Agricultural Land	0.2523	0.2573
Urban Rate	0.3566	0.3637
Urban Vacant Land	0.7737	0.7892
Urban Commercial and Industrial	0.4878	0.4976
Urban Agricultural Land	0.2859	0.2916
Lakeside Residential	0.3633	0.3706
Lakeside Vacant Land	0.7838	0.7995
Cultural and Recreational Land	0.2523	0.2573

Council considers that each differential rate will contribute to the equitable and efficient carrying out of council functions. Details of the objectives of each differential rate, the types of classes of land, which are subject to each differential rate and the uses of each differential rate, are set out below.

## **Base Rate**

Base Rate applies to any land which does not have the characteristics of:

Agricultural Land

Urban Land

Urban Vacant Land

Urban Commercial and Industrial

Urban Agricultural Land

Lakeside Residential

Lakeside Vacant Land

## Objective:

The objective of the rate is to ensure owners of land having the characteristics of Other Land make an equitable financial contribution to the cost of carrying out Council's functions.

## Use and Level of Differential Rate:

The differential rate will be used to fund some of those items of expenditure described in the Budget adopted by Council.

The level of the differential rate is the level which Council considers is necessary to achieve the objectives specified above.

#### Geographic Location:

Wherever located within the municipal district.

#### Use of Land:

Any use permitted under the relevant Planning Scheme.

CARDINIA SHIRE COUNCIL

44

#### Planning Scheme Zoning:

The zoning applicable to each rateable land within this category, as determined by consulting maps referred to in the relevant Planning Scheme.

## Types of Buildings:

All buildings which are now constructed on the land or which are constructed prior to the expiry of the 2016-17 financial year.

#### **Agricultural Land**

Agricultural Land is any rateable land:

- which is or exceeds 40 hectares in area;
- is 'farm land' within the meaning of section 2(1) of the Valuation of Land Act 1960; and
- is used by a business which is likely to generate a turnover of \$25,000 or more during the financial year.

#### Objective:

The objective of the rate is to:

- assist in the maintenance of farming activities within areas eminently suited for that purpose; and
- discourage the proliferation of non-agricultural activities on soil of high Agricultural value by protecting the social characteristics of the rural community from the encroachment of urban-type development.

#### Use and Level of Differential Rate:

The differential rate will be used to fund some of those items of expenditure described in the Budget adopted by Council.

The level of the differential rate is the level which Council considers is necessary to achieve the objectives specified above.

#### Geographic Location:

Wherever located within the municipal district.

#### Use of Land:

Any use permitted under the relevant Planning Scheme.

## Planning Scheme Zoning:

The zoning applicable to each rateable land within this category, as determined by consulting maps referred to in the relevant Planning Scheme.

## Types of Buildings:

All buildings which are now constructed on the land or which are constructed prior to the expiry of the 2016-17 financial year.

CARDINIA SHIRE COUNCIL

45

#### **Urban Land**

Urban Land is any land:

 which is located within the Urban Growth Corridor and the Employment Corridor and does not have the characteristics of:

Urban Vacant land

Urban Commercial and Industrial

Urban Agricultural Land

Lakeside Residential

Lakeside Vacant Land

#### Objective:

The objective of the rate is to ensure owners of land having the characteristics of Urban Land make an equitable financial contribution to the cost of carrying out Council's functions.

#### Use and Level of Differential Rate:

The differential rate will be used to fund some of those items of expenditure described in the Budget adopted by Council.

The level of the differential rate is the level which Council considers is necessary to achieve the objectives specified above.

#### Geographic Location:

Wherever located within the municipal district.

#### Use of Land:

Any use permitted under the relevant Planning Scheme.

## Planning Scheme Zoning:

The zoning applicable to each rateable land within this category, as determined by consulting maps referred to in the relevant Planning Scheme.

## Types of Buildings:

All buildings which are now constructed on the land or which are constructed prior to the expiry of the 2016-17 financial year.

#### **Urban Vacant Land**

Urban Vacant Land is any land:

- on which no dwelling or other building designed or adapted for occupation is constructed; and
- which is located within the Urban Growth Corridor.

#### Objective:

The objective of the rate is to encourage development for residential purposes.

## Use and Level of Differential Rate:

The differential rate will be used to fund some of those items of expenditure described in the Budget adopted by Council.

The level of the differential rate is the level which Council considers is necessary to achieve the objectives specified above.

CARDINIA SHIRE COUNCIL

46

#### Geographic Location:

Wherever located within the municipal district.

#### Use of Land:

Any use permitted under the relevant Planning Scheme.

#### Planning Scheme Zoning:

The zoning applicable to each rateable land within this category, as determined by consulting maps referred to in the relevant Planning Scheme.

#### **Urban Commercial and Industrial Land**

Urban Commercial and Industrial Land is any land:

- which is used primarily for commercial or industrial purposes; and
- which is located within the Urban Growth Corridor and Employment Corridor.

#### Objective:

The objective of the rate is to encourage commerce and ensure that the owners of the land having the characteristics of Urban Commercial and Industrial Land make an equitable financial contribution to the cost of carrying out Council's functions.

#### Use and Level of Differential Rate:

The differential rate will be used to fund some of those items of expenditure described in the Budget adopted by Council.

The level of the differential rate is the level which Council considers is necessary to achieve the objectives specified above.

## Geographic Location:

Wherever located within the municipal district.

## Use of Land:

Any use permitted under the relevant Planning Scheme.

## Planning Scheme Zoning:

The zoning applicable to each rateable land within this category, as determined by consulting maps referred to in the relevant Planning Scheme.

## Types of Buildings:

All buildings which are now constructed on the land or which are constructed prior to the expiry of the 2016-17 financial year.

CARDINIA SHIRE COUNCIL

47

#### **Urban Agricultural Land**

Urban Agricultural Land is any rateable land:

- which is or exceeds 40 hectares in area;
- is 'farm land' within the meaning of section 2(1) of the Valuation of Land Act 1960; and
- is used by a business which is likely to generate a turnover of \$25,000 or more during the financial year.

#### Objective:

The objective of the rate is to encourage commerce and ensure that the owners of the land having the characteristics of Urban Agricultural Land make an equitable financial contribution to the cost of carrying out Council's functions.

#### Use and Level of Differential Rate:

The differential rate will be used to fund some of those items of expenditure described in the Budget adopted by Council.

The level of the differential rate is the level which Council considers is necessary to achieve the objectives specified above.

#### Geographic Location:

Wherever located within the municipal district.

#### Use of Land:

Any use permitted under the relevant Planning Scheme.

## Planning Scheme Zoning:

The zoning applicable to each rateable land within this category, as determined by consulting maps referred to in the relevant Planning Scheme.

## Types of Buildings:

All buildings which are now constructed on the land or which are constructed prior to the expiry of the 2016-17 financial year.

#### Lakeside Residential

Lakeside Residential Land is any land:

- any land located within the Pakenham Lakeside Subdivision north of the railway line; and
- is currently used primarily for residential purposes.

## Objective:

The objective of the rate is to ensure owners of land having the characteristics of Lakeside Residential Land make an equitable financial contribution to the cost of carrying out Council's functions.

## Use and Level of Differential Rate:

The differential rate will be used to fund some of those items of expenditure described in the Budget adopted by Council.

The level of the differential rate is the level which Council considers is necessary to achieve the objectives specified above.

CARDINIA SHIRE COUNCIL

48

#### Geographic Location:

Wherever located within the municipal district.

#### Use of Land:

Any use permitted under the relevant Planning Scheme.

#### Planning Scheme Zoning:

The zoning applicable to each rateable land within this category, as determined by consulting maps referred to in the relevant Planning Scheme.

## Types of Buildings:

All buildings which are now constructed on the land or which are constructed prior to the expiry of the 2016-17 financial year.

#### **Lakeside Vacant Land**

Lakeside Vacant Land is any land:

- on which no dwelling or other building designed or adapted for occupation is constructed; and
- which is located within the Lakeside Pakenham Subdivision north of the railway line.

#### Objective:

The objective of the rate is to encourage development for residential purposes.

## Use and Level of Differential Rate:

The differential rate will be used to fund some of those items of expenditure described in the Budget adopted by Council.

The level of the differential rate is the level which Council considers is necessary to achieve the objectives specified above.

## Geographic Location:

Wherever located within the municipal district.

## Use of Land:

Any use permitted under the relevant Planning Scheme.

#### Planning Scheme Zoning:

The zoning applicable to each rateable land within this category, as determined by consulting maps referred to in the relevant Planning Scheme.

CARDINIA SHIRE COUNCIL

49

## **Budget analysis**

The following reports provide detailed analysis to support and explain the budget reports in the previous section.

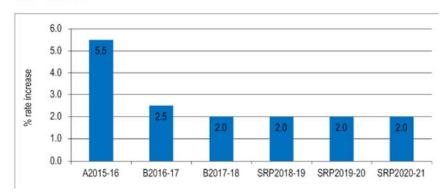
This section includes the following analysis and information:

- 8 Summary of financial position
- 9 Budget influences
- 10 Analysis of operating budget
- 11 Analysis of budgeted cash position
- 12 Analysis of capital budget
- 13 Analysis of budgeted financial position

## 8. Summary of financial position

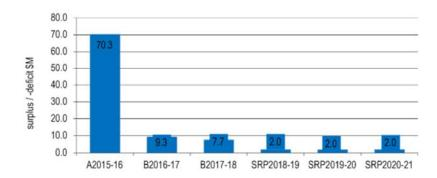
Council has prepared a Budget for the 2017-18 financial year which seeks to balance the demand for services and infrastructure with the community's capacity to pay. Key budget information is provided below about the rate increase & operating result of the Council.

## 8.1 Rates



General rates are to increase by 2.0% for the 2017-18 year. This raises total rates of \$70.111m, including \$687k generated from supplementary rates. The rate increase for the 2016-17 year was 2.5%.

## 8.2 Result



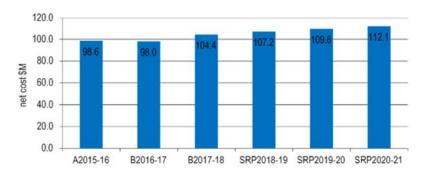
The expected result for the 2017-18 year is a surplus of \$7.664m, which is \$1.659m lower than 2016-17. The adjusted underlying result, which excludes cash and non-cash contributions by developers, and capital grants and contributions, is a surplus of \$14k, which is \$29k less than in 2016-17. A total of \$881k is budgeted for cash and non-cash developer contributions (2016-17 \$1.970m), and capital grants and contributions total \$6.770m (2016-17 \$7.310m). (Refer to Section 10, Analysis of operating budget, for further information).

The 2015-16 result was significantly impacted by the recognition of \$46.688m of infrastructure assets (roads, footpaths, drains) contributed by developers.

CARDINIA SHIRE COUNCIL

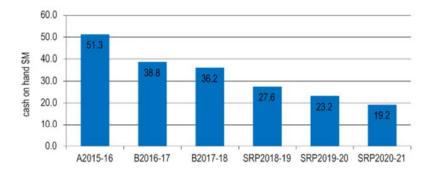
51

## 8.3 Services



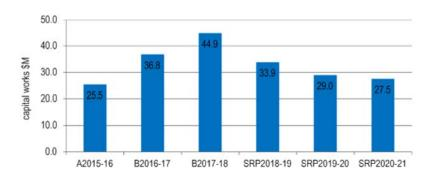
The net cost of services delivered to the community for the 2017-18 year is expected to be \$104.381m which is an increase of \$6.335m on 2016-17. The main areas contributing to the increase are depreciation, employee costs, and materials & services (which includes contract costs). Borrowing costs are forecast to reduce and other categories of expenditure are forecast to be in-line with 2016-17, and service levels have generally been maintained at the same standards as in 2016-17. (The budgeted net cost for the 2016-17 year is \$98.046m).

## 8.4 Cash and investments



The balance of cash and investments at 30 June 2018 is expected to be \$36.150m, which is \$2.639m lower than the budgeted balance at 30 June 2017. The decrease over the four year period is mainly due to the impact of rates capping and the drawdown of Developer Contribution Plan (DCP) funds. (The cash and investments balance as at 30 June 2017 is budgeted to be \$38.788m).

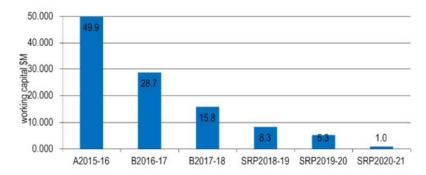
## 8.5 Capital works



The capital works program for the 2017-18 year is expected to be \$44.864m, which is a \$8.071m increase on 2016-17. Funding for the proposed program is \$31.205m from Council operations, \$3.889m from external contributions, \$3.0m from loan funds, and the balance of \$6.770m from government grants. (The budgeted amount for the 2016-17 year was \$36.793m).

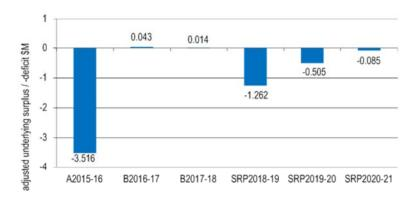
The major projects included in the proposed budget include Cardinia Cultural Centre exhibition space, Deep Creek Reserve, Lang Lang recreation facilty and James Bathe Recreation Reserve. The asset renewal program includes the annual renewal programs for the major infrastructure assets (roads, footpaths, bridges, and drains) plus a number of other projects.

## 8.6 Financial position



Total equity (net assets) are forecast to be \$903.090m as at 30 June 2018, which is a decrease of \$10.243m. (Total equity (net assets) is budgeted to be \$913.333m as at 30 June 2017). Working capital (net current assets) is forecast to be \$15.778m, down from \$28.680m budgeted in 2016-17. The decrease over the four year period is primarily related to the impact of rate capping and the drawdown of DCP funds as depicted in item 8.4 (Cash and investments).

## 8.7 Financial sustainability



A high level Strategic Resource Plan for the years 2018-19 to 2020-21 has been developed to assist Council in adopting a budget within a longer term prudent financial framework. The key objective of the Plan is financial sustainability in the short term, while still achieving the Council's strategic objectives as specified in the Council Plan. The adjusted underlying result, which is a measure of financial sustainability, shows the budget with a small surplus in 2017-18, and deficits in the subsequent three years.

The 2015-16 underlying result was impacted by the timing of the receipt of operating grants.

## 9. Budget influences

This section sets out the key budget influences arising from the internal and external environment within which the Council operates.

## 9.1 Snapshot of Cardinia Shire Council

Cardinia Shire is located to the south-east of metropolitan Melbourne. Its largest town is Pakenham, which is 55 kilometres from the Melbourne CBD. The Shire Offices are located in the nearby township of Officer.

Cardinia Shire encompasses the three townships within the growth corridor (Pakenham, Officer and Beaconsfield) and 27 rural townships, spread across 1280 square kilometres. It stretches from the foothills of the Dandenong Ranges in the north to the shores of Westernport Bay in the south, and from Beaconsfield in the west to Bunyip in the east.

As well as being geographically diverse with large tracts of rural, agricultural areas, Cardinia Shire is one of Victoria's and Australia's fastest growing municipalities.

The official population of Cardinia Shire as of the 30 June 2015 is 90,884 (Australian Bureau of Statistics Estimated Resident Population). This has grown by 3,850 from the previous year. The Cardinia Shire population forecast for 2017 is 99,192 and is forecast to grow to 180,308 by 2036. (source: forecast.id.com.au)

Effectively managing this growth is the most pressing issue facing Cardinia in the short to medium term. Cardinia must also ensure that it does not lose sight of the issue facing other parts of the municipality and continues to ensure equity and fairness for all communities that make up the Shire.

## 9.2 External influences

In preparing the 2017-18 budget, a number of external influences have been taken into consideration because they are likely to impact significantly on the services delivered by Council in the budget period. These include:

- Lower rate envirionment The overall financial impact of the lower rate environment has lead council to review it services and capital works program and to source alternative funding.
- Cost Shifting this occurs where Local Government provides a service to the community on behalf of the State or Federal Government. Over time the funds received by Local Governments do not increase in line with real cost increases. An example of this is Maternal & Child Health, where the level of payment received by Council from the State Government does not reflect the real Cost of providing the service to the community.
- Councils across Australia raise approximately 3% of the total taxation collected by all levels of Government in Australia. In addition Councils are entrusted with the maintenance of more than 30% of all Australian public assets including roads, bridges, parks, footpaths and public buildings. This means that a large proportion of Council's income must be allocated to the maintenance and replacement of these valuable public assets in order to ensure the quality of public infrastructure is maintained at satisfactory levels.
- Fire Services Property Levy this will continue to be collected by Council on behalf of the State Government with the introduction of the Fire Services Property Levy Act 2012.
- Population growth, as outlined above, will continue to place significant stress on Council's resources

CARDINIA SHIRE COUNCIL

55

## 9.3 Internal influences

As well as external influences, there are also internal influences which are expected to have an impact on the preparation of the 2017-18 budget. These include;

- Continued demands on Council resources for the renewal of existing assets; and
- The value of developer contributed assets and completed capital works together with an increase in the value of existing assets which have led to a significant increase in depreciation expense.

## 9.4 Budget Principles

In response to these influences, guidelines were prepared and distributed to all Council officers with budget responsibilities. The guidelines set out the key budget principles upon which the officers were to prepare their budgets. The principles included:

- Existing fees and charges to be increased in line with market levels;
- Grants to be based on confirmed funding levels;
- New revenue sources to be identified where possible;
- Service levels to be maintained at 2016-17 levels;
- Aim to use less resources with an emphasis on innovation and efficiency;
- Real savings in expenditure and increases in revenue identified in 2016-17 to be preserved; and
- Operating revenues and expenses from completed 2016-17 capital projects to be included.

## 9.5 Long term strategies

The budget includes consideration of a number of long term strategies and contextual information to assist Council to prepare the Budget in a proper financial management context. These include the Strategic Resource Plan for 2018-19 to 2020-21 (section 14), Rating information (section 15) and Future borrowings (section 16).

56

## 10. Analysis of operating budget

This section analyses the operating budget including expected income and expenses of the Council for the 2017-18 year.

## 10.1 Budgeted income statement

	Ref	Budget 2016-17	Budget 2017-18	Variance
		\$'000	\$'000	\$'000
Total income	10.2	107,369	112,045	4,676
Total expenses	10.3	(98,046)	(104,381)	(6,335)
Surplus (deficit) for the year	10.1.1	9,322	7,664	(1,659)
Grants - capital	5.1.2	(2,072)	(6,770)	(4,698)
Capital contributions - monetary	10.2.5	(5,238)	0	5,238
Development levies - monetary	10.2.6	(842)	(881)	(39)
Capital contributions - non-monetary	10.2.7	(1,128)	0	1,128
Adjusted underlying result	10.1.2	43	14	(29)

## 10.1.1 Surplus for the year (\$1.659 million decrease)

The projected result for the year, before adjusting for capital and other once-off items, is a surplus of \$7.664m, which is \$1.659m lower than in 2016-17.

## 10.1.2 Adjusted underlying result (\$0.029 million decrease)

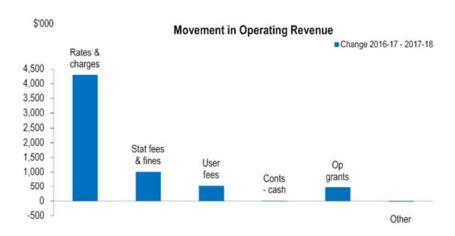
The adjusted underlying result is the net surplus or deficit for the year adjusted for capital grants, contributions of non-monetary assets and other once-off adjustments. It removes the impact of non-recurring or once-off items of revenues and expenses. The adjusted underlying result for the 2017-18 year is a surplus of \$14k which is \$29k lower than the 2016-17 year.

## 10.2 Income

Income types	Ref	Budget 2016-17	Budget 2017-18	Variance
A STATE OF THE STA		\$'000	\$'000	\$'000
Rates and charges	10.2.1	77,468	81,764	4,296
Statutory fees and fines	10.2.2	3,215	4,227	1,012
User fees	10.2.3	2,342	2,878	536
Contributions - monetary	10.2.4	118	130	12
Grants - operating	5.1.1	11,456	11,928	472
Grants - capital	5.1.2	2,072	6,770	4,698
Capital contributions - monetary	10.2.5	5,238	0	(5,238)
Development levies - monetary	10.2.6	842	881	39
Capital contributions - non-monetary	10.2.7	1,128	0	(1,128)
Other income	10.2.8	3,492	3,469	(23)
Total income	1000000 K 0007 H	107,369	112,045	4,676

57

CARDINIA SHIRE COUNCIL



Source: Section 3

#### 10.2.1 Rates and charges (\$4.296 million increase)

The rate increase on current properties is proposed to be 2.0%, which is 0.5% lower than last year's increase of 2.5%. Rates make up 67.2% of Council's operating revenue, compared to 67.9% in 2016-17.

The residential garbage charge on individual properties is proposed to remain at the same amount as in 2016-17, being \$235.05. The garbage charge covers the costs of the contract fees for collection, recycling and disposal and the state government levy. The green waste charge is also proposed to remain at the same amount as in 2016-17, being \$132.85. The combined garbage and green waste charges make up 11.2% of Council's operating revenue, up from 11.1% last year.

## 10.2.2 Statutory fees and fines (\$1.012 million increase)

Statutory fees and fines relate mainly to fees and fines levied in accordance with legislation and include animal registrations, Health Act registrations and parking fines. Increases in statutory fees are made in accordance with legislative requirements.

Revenue from statutory fees and fines are forecast to increase by \$1.012m or 31.5% over 2016-17. The increase is mainly attributed to Development fees (design checking and supervision fees) due to an increase in volume and Planning fees per the new planning and subdivision fee regulations.

A detailed listing of statutory fees is included in Appendix A - Fees and charges schedule.

## 10.2.3 User fees (\$0.536 million increase)

User fees relate mainly to the recovery of service delivery costs through the charging of fees to users of Council's services. These include income from s.86 committees, the use of leisure, entertainment and other community facilities. In setting the budget, the key principle for determining the level of user charges has been to ensure that user charges are at market levels.

Revenue from user fees is projected to increase by \$536k or 22.9% over 2016-17. The main areas contributing to the increase are a new Landscape Development supervision and plan checking fee and an increase in Cardinia Cultural Centre event revenue.

A detailed listing of fees and charges is included in Appendix A - Fees and charges schedule.

CARDINIA SHIRE COUNCIL

58

#### 10.2.4 Contributions - monetary (\$0.012 million increase)

Contributions relate to monies paid by non-government third parties for the purpose of funding the delivery of Council's services to ratepayers.

Revenue from contributions is projected to increase by \$12k or 10.2% compared to 2016-17. This is primarily due to small increases in existing contributions.

#### 10.2.5 Capital contributions - monetary (\$5.238 million decrease)

Capital contributions include monies received from community sources for the purposes of funding the capital works program, including special charge schemes.

No cash capital contributions are budgeted to be received in 2017-18.

## 10.2.6 Development levies - monetary (\$0.039m increase)

Development levies are monies paid by developers and landowners and includes community infrastructure levies, public open space levies, and developer levies. These levies are projected to increase by \$39k or 4.6% from 2016-17.

#### 10.2.7 Capital contributions - non-monetary (\$1.128m decrease)

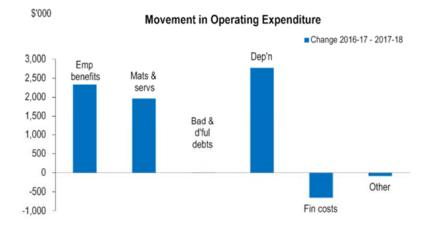
Non-cash capital contributions are infrastructure assets in new developments (roads, drains, footpaths) contributed by developers. These have not been budgeted in 2017-18 as they are a non-cash item and because of the uncertainty of the value of the assets being contributed.

## 10.2.8 Other income (\$0.023 million decrease)

Other income relates to a range of items such as cost recoveries and other miscellaneous income items, and also includes interest revenue on investments. Other income is forecast to decrease by \$23k or 0.7% from 2016-17, primarily due to a decrease in cost recovery income for Melbourne Water drainage schemes, partly offset by recognition of interest earned on Developer Contribution Plan (DCP) investment funds.

## 10.3 Expenses

Expense types	Ref	Budget 2016-17	Budget 2017-18	Variance
Expense types	1101	\$'000	\$'000	\$'000
Employee costs	10.3.1	31,691	34,025	2,334
Materials and services	10.3.2	40,576	42,540	1,964
Bad and doubtful debts	10.3.3	172	176	4
Depreciation and amortisation	10.3.4	19,070	21,843	2,773
Borrowing costs	10.3.5	4,054	3,402	(652)
Other expenses	10.3.6	2,483	2,395	(88)
Total expenses	**************************************	98,046	104,381	6,335



Source: Section 3

#### 10.3.1 Employee costs (\$2.334 million increase)

Employee costs include all labor related expenditure such as wages and salaries and on-costs such as allowances, leave entitlements, employer superannuation, and work cover premiums. It also includes Fringe Benefits Tax (FBT).

Employee costs are expected to increase by \$2.334m or 7.4% compared to 2016-17. This increase is primarily due to a combination of:

- Full year effect of new staff appointed during 2016-17,
- New staff appointments in 2017-18,
- An EBA increase, and
- Staff increment movements.

Overall, total EFT has increased from 315.0 in 2016-17 to 322.8 in 2017-18. The increase is primarily due to new staff appointments in 2017-18 from additional government funding and alternative models of service delivery.

A summary of human resources expenditure categorised according to the organisational structure of Council is included below. The dollar amounts below include salaries and oncosts only. The Employee benefits figures above include additional items of expenditure, such as Fringe Benefits Tax.

CARDINIA SHIRE COUNCIL

60

		Comp	rises
	Budget	Permanent	Permanent
Division	2017-18	Full Time	Part Time
Parameter Control	\$'000	\$'000	\$'000
Chief Executive Officer	2,684	2,684	-
Assets & Services	9,620	8,948	673
Corporate Services	6,603	5,271	1,332
Community Wellbeing	7,118	4,610	2,508
Planning & Development	5,627	4,445	1,182
People & Culture	545	433	112
Total permanent staff expenditure	32,197	26,390	5,806
Casuals and other expenditure	934		
Total expenditure	33,130		

A summary of the number of equivalent full time (EFT) Council staff in relation to the above expenditure is included below.

		Comp	Comprises	
	Budget	Permanent	Permanent	
Division	2017-18	Full Time	Part Time	
	EFT	EFT	EFT	
Chief Executive Officer	11.5	11.5	-	
Assets & Services	107.2	100.0	7.2	
Corporate Services	64.8	49.5	15.3	
Community Wellbeing	66.4	42.0	24.4	
Planning & Development	57.7	43.0	14.7	
People & Culture	5.2	4.0	1.2	
Total permanent staff	312.8	250.0	62.8	
Casuals and other	9.9			
Total EFT	322.8			

## 10.3.2 Materials and services (\$1.964 million increase)

Materials and services include the purchases of consumables, payments to contractors for the provision of services, and utility costs. Materials and services are forecast to increase by \$1.964m or 4.8% compared to 2016-17. This is as a result of a general CPI increase, increases in costs due to the increase in population of the Shire, and the resultant increase in the number of facilities provided and services required by the additional population.

Contracts are forecast to increase by \$313k or 1.4% over 2016-17. The main contracts contributing to this increase are parks & gardens and dumped rubbish, partly offset by Melbourne Water drainage schemes.

Other significant increases are in Cardinia Cultural Centre resources, sealed roads and street lighting.

61

## 10.3.3 Bad and doubtful debts (\$0.004 million increase)

Bad and doubtful debts are projected to increase by \$4k or 2.3% over 2016-17.

CARDINIA SHIRE COUNCIL

#### 10.3.4 Depreciation and amortisation (\$2.773 million increase)

Depreciation is an accounting measure which attempts to allocate the value of an asset over its useful life for Council's property, plant and equipment including infrastructure assets such as roads, bridges, footpaths, and drains.

The increase of \$2.773m or 14.5% over 2016-17 is mainly due to an increase in the value of Council's assets from significant developer contributed assets, completed capital works projects and an increase in the valuation of existing assets.

#### 10.3.5 Borrowing costs (\$0.652 million decrease)

Borrowing costs relate to interest charged by financial institutions on funds borrowed, and bank charges.

Borrowing costs are forecast to reduce by \$652k or 16.1% from 2016-17. This decrease relates to existing loans being paid out when due and budgeted loans not yet drawn down.

## 10.3.6 Other expenses (\$0.088 million decrease)

Other expenses relate to a range of unclassified items including audit fees, rent and lease expenditure, government fees & charges and other miscellaneous expenditure items.

Other expenses are forecast to decrease by \$88k or 3.5% from 2016-17. This is mainly due to the allocation of funds for the running of the Council election in October 2016 not being required in 2017-

62

## II. Analysis of budgeted cash position

This section analyses the expected cash flows from the operating, investing and financing activities of Council for the 2017-18 year. Budgeting cash flows for Council is a key factor in setting the level of rates and providing a guide to the level of capital expenditure that can be sustained with or without using existing cash reserves.

## 11.1 Budgeted cash flow statement

	D-4	Budget	Budget	Variance
	Ref	2016-17 \$'000	2017-18 \$'000	\$'000
Cash flows from operating activities	11.1.1	<b>\$ 000</b>	<b>\$ 000</b>	Ψ 000
Receipts				
Rates and charges		76,932	81,331	4,399
Statutory fees and fines		3,215	4,227	1,012
User fees		1,641	1,839	198
Grants - operating		11,456	11,928	472
Grants - capital		2,072	6,770	4,698
Contributions - monetary		118	130	12
Capital contributions - monetary		5,238	0	(5,238)
Development levies - monetary		842	881	39
Interest income		752	922	170
Other income		2,740	2,547	(193)
		105,006	110,575	5,569
Payments				
Employee costs		(31,205)	(33,546)	(2,341)
Materials and services		(41,962)	(42,744)	(782)
		(73,167)	(76,290)	(3,123)
Net cash provided by operating activities		31,838	34,284	2,446
Cash flows from investing activities	11.1.2			
Payments for property, plant and equipment		(33,190)	(44,864)	(11,674)
Proceeds from sales of property, plant & equip		2,200	13,439	11,239
Net cash used in investing activities		(30,990)	(31,425)	(435)
Cash flows from financing activities	11.1.3			
Finance costs		(4,054)	(3,402)	652
Proceeds from borrowings		3,250	3,000	(250)
Repayment of borrowings		(5,107)	(5,096)	11
Net cash used in financing activities		(5,911)	(5,498)	413
Net change in cash and cash equivalents		(5,063)	(2,639)	2,424
Cash and cash equivalents at start of year	termos torronas	43,851	38,788	(5,063)
Cash and cash equivalents at end of year	11.1.4	38,788	36,150	(2,639)

The analysis is based on three main categories of cash flows:

Operating activities - Refers to the cash generated or used in the normal service delivery functions of Council. Cash remaining after paying for the provision of services to the community may be available for investment in capital works, or repayment of debt.

**Investing activities** - Refers to cash generated or used in the enhancement or creation of infrastructure and other assets. These activities also include the acquisition and sale of other assets such as vehicles, property and equipment.

CARDINIA SHIRE COUNCIL

Financing activities - Refers to cash generated or used in the financing of Council functions and include borrowings from financial institutions and advancing of repayable loans to other organisations. These activities also include repayment of the principal component of loan repayments for the year.

#### 11.1.1 Operating activities (\$2.446 million increase)

Operating activities refer to the cash generated or used in the normal service delivery functions of Council. The increase in cash inflows from operating activities is mainly due to increased rates and charges and capital grants income, partly offset by increased payments to suppliers and employees and decreased income from capital contributions.

	Budget	Budget	Variance
	2016-17	2017-18	
	\$'000	\$'000	\$'000
Surplus (deficit) for the year	9,322	7,664	(1,658)
Depreciation	19,070	21,843	2,773
Net movement in assets and liabilities	3,446	4,777	1,331
Cash flows available from operating activities	31,838	34,284	2,446

#### 11.1.2 Investing activities (\$0.435 million decrease)

Investing activities refer to cash generated or used in the enhancement or creation of infrastructure and other assets. These activities also include the acquisition and sale of other assets such as vehicles, property, equipment, etc. The variance in net cash used in investing activities is primarily due to an increase in the costs of the Capital Works program partly offset by an increase in proceeds from asset sales.

#### 11.1.3 Financing activities (\$0.413 million increase)

Financing activities refer to cash generated or used in the financing of Council functions and includes borrowings from financial institutions. These activities also include repayment of the principal and interest components of loan repayments for the year. The variance is primarily due to a decrease in finance costs.

#### 11.1.4 Cash and cash equivalents at end of the year (\$2.639 million decrease)

Overall, the total balance of cash and investments is forecast to decrease by \$2.639m from \$38.788m to \$36.150m as at 30 June 2018.

#### 11.2 Restricted and unrestricted cash and investments

Cash and cash equivalents held by Council are restricted in part, and not fully available for Council's operations. The budgeted cash flow statement above indicates that Council is estimating at 30 June 2018 it will have cash and investments of \$36.150m, which has been restricted as follows:

**Statutory reserves** – These funds must be applied for specified statutory purposes in accordance with various legislative and contractual requirements. Whilst these funds earn interest revenues for Council, they are not available for other purposes.

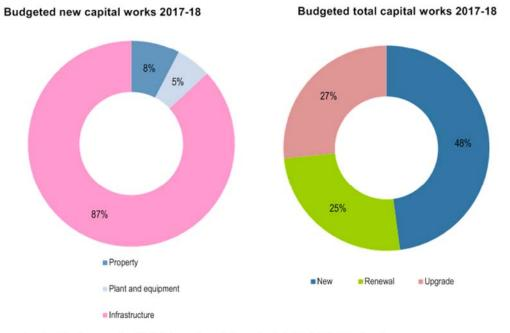
Working capital – These funds are free of all specific Council commitments and represent funds available to meet daily cash flow requirements and unexpected short term needs and are often required to take into the following financial year to contribute to that year's operations.

# 12. Analysis of capital budget

This section analyses the planned capital expenditure budget for the 2017-18 year and the sources of funding for the capital budget.

#### 12.1 Capital works

Capital works areas		Budget	Budget	Variance
	Ref	2016-17	2017-18	
		\$'000	\$'000	\$'000
New works				
Property	12.1.1			
Land		1,200	2,000	800
Buildings	_	1,153	1,413	260
Total Property		2,353	3,413	1,060
Plant and equipment	12.1.2			
Plant, machinery and equipment		2,350	2,070	(280)
Computers and telecommunications	_	400	410	10
Total Plant and equipment		2,750	2,480	(270)
Infrastructure	12.1.3			
Roads		8,210	4,900	(3,310)
Bridges		600	700	100
Footpaths and cycleways		1,512	2,375	863
Drainage		380	400	20
Recreation, leisure & community facilities		17,326	22,393	5,067
Parks, open space and streetscapes		3,030	7,595	4,565
Off street car parks		152	88	(64)
Other infrastructure Total Infrastructure	-	480	520	40 7 204
	-	31,690	38,971	7,281
Total new works	-	36,793	44,864	8,071
Represented by:				
New	12.1.4	17,266	21,491	4,225
Renewal	12.1.4	11,267	11,457	190
Upgrade	12.1.4	8,260	11,916	3,656
Total capital works		36,793	44,864	8,071



Source: Section 3. A more detailed listing of capital works is included in Section 6.

#### 12.1.1 Property (\$1.060 million increase)

Property includes buildings and land.

For the 2017-18 year, \$1.413m will be expended on building projects. These projects are \$713k for general building works (including disability access works), \$500k for the Purton Road depot development,

The land amount consists of strategic purchases required for the ongoing growth within the municipality.

#### 12.1.2 Plant & Equipment (\$0.270 million decrease)

Plant and equipment includes information technology, motor vehicles and plant.

For the 2017-18 year, \$2.480m will be expended on plant and equipment. The more significant projects include \$2.020m for ongoing cyclical replacement of the plant and vehicle fleet and \$410k for upgrade and replacement of information technology.

#### 12.1.3 Infrastructure (\$7.281 million increase)

Infrastructure includes bridges, drainage, footpaths and cycleways, off street car parks, parks, opens paces & streetscapes, recreational, leisure & community infrastructure, and roads.

For the 2016-17 year, the major projects include Cardinia Cultural Centre exhibition space \$8.5m, Deep Creek Reserve \$6.825m, Lang Lang recreational facility \$3.351m and James Bathe Recreation Reserve \$2.720m Also included are the annual roads renewal program totalling \$4.780m, and the bridges, footpaths and drains renewal programs totalling a combined \$1.805m.

Other projects include the Emerald netball facility, Emerald-Gembrook trail, and design of the Cora Lynn Recreation Reserve pavilion and the Bunyip soccer facility.

CARDINIA SHIRE COUNCIL

66

PROPOSED BUDGET 2017-18

# 12.1.4 New Assets (\$4.225 million increase), Asset Renewal (\$0.190 million increase), and Asset Upgrade (\$3.656 million increase).

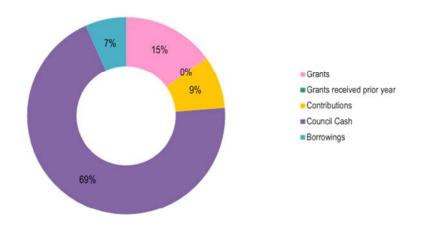
A distinction is made between expenditure on new assets and expenditure on asset renewal and upgrades. Expenditure on asset renewal is expenditure on an existing asset, which improves the service potential or the life of the asset. Expenditure on new assets does not have any element of expansion/upgrade of existing assets but will result in an additional burden for future operation, maintenance and capital renewal.

For the 2017-18 year, \$21.491m will be spent on new assets, \$11.457m on asset renewals, and \$11.916m on asset upgrades.

#### 12.2 Funding sources

Sources of funding		Budget	Budget	Variance
	Ref	2016-17	2017-18	
		\$'000	\$'000	\$'000
Grants	12.2.1	2,072	6,770	4,698
Grants received prior year	12.2.2	5,520	0	(5,520)
Contributions	12.2.3	6,997	3,889	(3,108)
Council Cash	12.2.4	18,954	31,205	12,251
Borrowings	12.2.5	3,250	3,000	(250)
		36,793	44,864	8,071

#### **Budgeted total funding sources 2017-18**



#### 12.2.1 Grants (\$4.698 million increase)

Capital grants include all monies received from State and Federal governments for the purposes of funding the capital works program.

For the 2017-18 year, capital grants total \$6.770m. These are the annual Roads to Recovery and Victoria Grants Commission grants for roads resurfacing, resheeting, and pavement renewals, plus other grants for projects including Deep Creek Reserve and the Emerald-Gembrook trail.

#### 12.2.2 Grants received prior year (\$5.520 million decrease)

No grants received in the prior year (2016-17) have been budgeted in 2017-18.

#### 12.2.3 Contributions (\$3.108 million decrease)

Contributions include all monies community sources for the purposes of funding the capital works program, plus developer and community infrastructure levies. It is forecast that \$3.889m will be funded from these sources in 2017-18.

Developer Infrastructure levies are contributing \$2.0m and Community Infrastructure levies \$1.889m.

#### 12.2.4 Council Cash (\$12.251 million increase)

Council generates cash from its operating activities, which is used as a funding source for the capital works program. It is forecast that \$31.205m will be generated from operations to fund the 2017-18 capital works program. This includes \$12.367m of proceeds from the sale of land at South East Business Park.

#### 12.2.5 Borrowings (\$0.250m decrease)

A loan of \$3.0m is budgeted in 2017-18 to partly fund the Capital Works program, which is a decrease of \$0.25m from 2016-17. Overall debt is being reduced due to repayments being greater than the new borrowings.

Page 125

# 13. Analysis of budgeted financial position

This section analyses the movements in assets, liabilities and equity between 2016-17 and 2017-18.

# 13.1 Budgeted balance sheet

		Budget	Budget	Variance
	Ref	2016-17	2017-18	Page Annual Control
		\$'000	\$'000	\$'000
Current assets	13.1.1			
Cash and cash equivalents		38,788	36,150	(2,639)
Trade and other receivables		14,162	15,633	1,471
Inventories		16	16	0
Non-current assets classified as held for sale		8,726	0	(8,726)
Other assets	_	560	560	0
Total current assets		62,251	52,359	(9,893)
Non-current assets	13.1.3			
Trade and other receivables		761	761	0
Investments in associates		1,432	1,432	0
Property, infrastructure, plant and equipment		933,538	934,076	538
Intangible assets	_	382	382	0
Total non-current assets		936,113	936,651	538
Total assets		998,364	989,010	(9,354)
Current liabilities	13.1.2			
Trade and other payables		16,179	19,170	(2,991)
Trust funds and deposits		5,405	5,405	0
Provisions		6,408	6,408	0
Interest-bearing loans and borrowings		5,579	5,599	(20)
Total current liabilities		33,571	36,581	(3,010)
Non-current liabilities	13.1.4			
Provisions		1,781	1,775	6
Interest-bearing loans and borrowings		49,680	47,564	2,116
Total non-current liabilities	_	51,461	49,339	2,121
Total liabilities	_	85,031	85,920	(889)
Net assets	_	913,333	903,090	(10,243)
Equity	13.1.5			
Accumulated surplus		605,227	593,929	(11,298)
Reserves		308,106	309,161	1,055
Total equity	_	913,333	903,090	(10,243)

Source: Section 3

#### 13.1.1 Current Assets (\$9.893 million decrease)

Draft Budget

Cash and cash equivalents are forecast to decrease by \$2.639m, as detailed in Section 11 - Analysis of budgeted cash position, and land held for resale is forecast to decrease by \$8.726m due to the sale of land at South East Business Park. These have been partly offset by trade and other receivables, which includes rates, infringement and sundry debtors, which are forecast to increase by \$1.471m.

#### 13.1.2 Current Liabilities (\$3.010 million increase)

Current liabilities are those obligations Council must pay within the next year. These liabilities are budgeted to increase by \$3.010m, mainly due to an increase in trade and other payables (creditors).

Interest-bearing loans and borrowings are borrowings of Council. The overall decrease in this category (current and non-current) reflects the payment characteristics of Council's loan portfolio.

#### 13.1.3 Non-Current Assets (\$0.538 million increase)

Non-current assets are expected to increase by \$538k during the 2017-18 year, entirely in property, infrastructure, plant and equipment.

#### 13.1.4 Non-Current Liabilities (\$2.121 million decrease)

Non-current liabilities (that is, obligations Council must pay beyond the next year) are expected to decrease by \$2.121m, mainly as a result of a decrease in interest-bearing loans and borrowings, which is in line with current loan agreements.

#### 13.1.5 Equity (\$10.243 million decrease)

Total equity always equals net assets and is made up of the following components:

- Asset revaluation reserve which represents the difference between the previously recorded value of assets and their current valuations.
- Other reserves that are funds that Council wishes to separately identify as being set aside to meet a specific purpose in the future and to which there is no existing liability. These amounts are transferred from the Accumulated Surplus of the Council to be separately disclosed.
- Accumulated surplus which is the value of all net assets less Reserves that have accumulated over time.

#### 13.2 Key assumptions

In preparing the Budgeted Balance Sheet for the year ending 30 June 2018 it was necessary to make a number of assumptions about assets, liabilities and equity balances. The key assumptions are as follows:

- Repayment of loan principal to be \$5.096m, and;
- Total capital expenditure to be \$44.864m.

#### Long term strategies

The following reports provide detailed analysis to support and explain the budget reports in the previous section.

This section includes the following analysis and information:

- 14 Strategic resource plan
- 15 Rating information
- 16 Future borrowings

#### 14. Strategic resource plan

This section includes an extract of the Strategic Resource Plan to provide information on the long term financial projections of the Council.

#### 14.1 Plan development

Council has prepared a proposed budget for 2017-18 and a Strategic Resource Plan (SRP) for the years 2018-19 to 2020-21 as part of its ongoing financial planning to assist in adopting a budget within a longer term framework. The SRP takes the strategic objectives and strategies as specified in the Council Plan and expresses them in financial terms for the next three years.

The key objective, which underlines the development of the Plan, is financial sustainability in the short term, whilst still achieving Council's strategic objectives as specified in the Council Plan. The key financial objectives, which underpin the Long Term Financial Plan, are:

- Service delivery strategy
- Financial sustainability
- Infrastructure strategy
- Borrowing guidelines

In preparing the SRP, Council has also been mindful of the need to comply with the following Principles of Sound Financial Management as contained in the Act:

- Prudently manage financial risks relating to debt, assets and liabilities
- Provide reasonable stability in the level of rate burden
- Consider the financial effects of Council decisions on future generations
- Provide full, accurate and timely disclosure of financial information.

The Plan is updated annually through a rigorous process of consultation with Council service providers followed by a detailed sensitivity analysis to achieve the key financial objectives.

#### 14.2 Financial resources

The following table summaries the key financial results for the next four years as set out in the 2017-18 proposed budget and SRP for years 2018-19 to 2020-21. Section 3 includes a more detailed analysis of the financial resources to be used over the four year period.

			Strategi	c Resou	rce Plan	
	Budget	Budget	P	rojection	ctions	
	2016-17	2017-18	2018-19	2019-20	2020-21	T <sub>e</sub>
	\$'000	\$'000	\$'000	\$'000	\$'000	
Surplus/(deficit)	9,322	7,664	1,986	1,961	1,981	
Adjusted underlying result - surplus/(deficit)	43	14	(1,262)	(505)	(85)	0
Cash and investments	38,788	36,150	27,560	23,201	19,247	
Cash flows from operations	31,838	34,284	26,881	27,185	28,355	0
Capital works	36,793	44,864	33,874	28,954	27,544	0

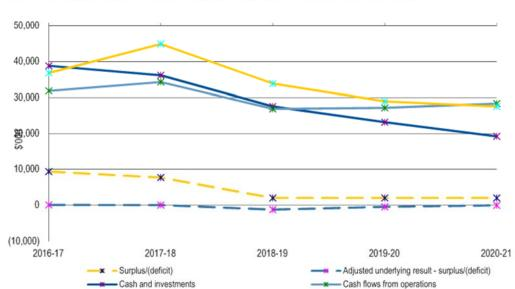
Key to Forecast Trend:

- + Forecast improvement in Council's financial performance-financial position indicator
- Forecasts that Council's financial performance-financial position indicator will be steady
- Forecast deterioration in Council's financial performance-financial position indicator

CARDINIA SHIRE COUNCIL

72

PROPOSED BUDGET 2017-18



The following graph shows the general financial indicators over the four year period.

The key outcomes of the Plan are as follows:

Financial sustainability (section 11) - Cash and investments is forecast to decrease over the four year period from \$36.150m to \$19.247m, mainly due to the impact of the lower rate environment and the drawdown of Developer Contribution Plan (DCP) funds.

Rating strategy (section 15) – A rate of increase of 2.0% is budgeted in 2017-18 and for the following three years.

Service delivery – Service levels have been maintained throughout the four year period. Significant surpluses are budgeted throughout the four year period. Excluding the effects of non-operating items such as capital contributions, the adjusted underlying result is a small surplus in 2017-18, and deficits in the subsequent years. The adjusted underlying result is a measure of financial sustainability and is an important measure as once-off items can often mask the operating result.

Borrowing guidelines (Appendix C) – Borrowings are forecast to reduce from \$53.163m to \$45.599m over the four year period. This includes new borrowings of \$3.0m in 2017-18.

Infrastructure - Capital expenditure over the four year period will total \$135.237m at an average of \$33.809m.

#### 15. Rating information

This section considers the Council's rating strategy including strategy development and assumptions underlying the current year rate increase and rating structure.

#### 15.1 Strategy development

In developing the Strategic Resource Plan (referred to in Section 14), rates and charges were identified as a critical source of revenue, accounting for 78.3% (79.0% in 2016-17) of the operating revenue received by Council annually. Planning for future rate increases has therefore been an important component of the Strategic Resource Planning process.

However, it has also been necessary to balance the importance of rate revenue as a funding source and as the impact of the lower rate environment continues to restrict Council to deliver services, Council sought community feedback on the best way to manage this new environment as part of last year's (2016-17) budget process.

#### 15.2 Current year rate increase

It is predicted that 2017-18 operating position will be significantly impacted by the stagnation of government funding of operating grants and the aforementioned lower rate environment. It will therefore be necessary to achieve future revenue growth while containing costs in order to achieve ongoing operating surpluses. The \$31.205m contribution from operations toward capital investment for the 2017-18 year is required to meet the capital investment required for achieving the Capital Works Program set out in the Strategic Resource Plan.

In order to achieve these objectives while maintaining service levels and a strong capital expenditure program, general rates are proposed to increase by 2.0% in 2017-18 (2.5% in 2016-17), raising a total rate of \$70.111m, including \$687k generated from supplementary rates. The following table sets out future proposed rate increases based on the forecast financial position of Council as at 30 June 2017.

Year	Increase
	%
2017-18	2.0
2018-19	2.0
2019-20	2.0
2020-21	2.0

#### 15.3 Rating structure

Council has established a rating structure which is comprised of two key elements. These are:

- Property values, based on valuations approved by the Victorian Valuer General.
- · User pays component to reflect usage of services provided by Council.

Striking a proper balance between these elements provides equity in the distribution of the rate burden across residents.

CARDINIA SHIRE COUNCIL

74

PROPOSED BUDGET 2017-18

Council makes a further distinction within the property value component of rates based on the purpose for which the property is used, that is, whether the property is used for residential or business purposes. This distinction is based on the concept that business should pay a fair and equitable contribution to rates taking into account the benefits those businesses derive from the local community.

Having reviewed the various valuation bases for determining the property value component of rates, Council has determined to apply a Capital Improved Value (CIV) basis on the grounds that it provides the most equitable distribution of rates across the municipality. There are currently no plans to change that basis, but Council does review its rating structure every four years.

#### 16. Future borrowings

The borrowing guidelines are outlined in Appendix C.

Cardinia Shire Council, as with many other Councils in Victoria, face a dilemma of whether to borrow or increase rates to fund the requirement of infrastructure replacement and new capital works.

Council has a budgeted loan liability of \$55.259m (at 30 June 2017), and the costs to service these loans is approximately \$3.8 million (for the year ending 30 June 2017). This level of indebtedness was built between 2000 and 2005, subsequently, successive Councils have endeavoured to maintain and/or reduce the absolute debt. The strategic decision to purchase the new Civic Centre resulted in the drawdown of an additional \$20.0m loan in 2014-15. The continuing pressures placed on Council have limited Council's ability to significantly reduce the debt although the growth of this debt has been managed to reduce the overall percentage of debt servicing and redemption costs to rate revenue. The Debt guidelines in Appendix C set out the future strategy for Council to manage this debt and over time to bring the total debt in line with guidelines established by the Muncipal Association of Victoria and the Auditor Generals Office.

The table below shows information on borrowings specifically required by the Regulations.

	2016-17	2017-18
	\$'000	\$'000
Total amount borrowed as at 30 June of the prior year	57,116	55,259
Total amount to be borrowed	3,250	3,000
Total amount projected to be redeemed	(5,107)	(5,096)
Total amount proposed to be borrowed as at 30 June	55,259	53,163

Council's borrowings are proposed to be \$3.0m to partly fund the 2017-18 Capital Works program.

Financial pressures for the 2017-18 budget include:

- 1. This budget was developed under the State Government cap on the level of rate increases.
- Continued commitment of \$23.373m to renew and upgrade the Shire's infrastructure in the capital works program.
- 3. To ensure intergenerational equity in funding the acquisition, renewal or construction of assets, Council recognises that it may need to resort to the prudent use of loan borrowings.
- 4. Growth within the Shire and the increasing contract costs to regularly maintain the increased number of parks and gardens, buildings and other infrastructure.

The Borrowing Guidelines (Appendix C) are an explanation of the way forward bringing to the ratepayers and residents an understanding of the current Council's view about the question of debt and the considerations that surround this aspect of the Councils finances.

CARDINIA SHIRE COUNCIL

76

PROPOSED BUDGET 2017-18

#### **Appendices**

The following appendices include voluntary and statutory disclosures of information which provide support for the analysis contained in sections 1 to 16 of this report.

This information has not been included in the main body of the budget report in the interests of clarity and conciseness. Council has decided that whilst the budget report needs to focus on the important elements of the budget and provide appropriate analysis, the detail upon which the annual budget is based should be provided in the interests of open and transparent local government.

The contents of the appendices are summarised below:

- A Fees and charges schedule
- B Budget process
- C Borrowing guidelines

# Appendix A Fees and charges schedule

Description	GST Applies	Set by Council	Total Fee 2016-17 incl. GST (if applicable)	Total Fee 2017-18 incl. GST (if applicable)	% Chang 16-17 to 17-18
Family & Community Services					
Aged Services					
Mecwacare Pakenham provide Home & Community Care (HACC) services in					
Cardinia Shire. Contact them on 5941-5454 for current fees and charges. These	:				
services include Home Care, Personal Care, Respite Care, Home Maintenance, Meals on Wheels, and Planned Activity Groups.					
MCH Service  Breast Pump Kit Purchase - single	No	Yes	\$32.00	N/A	
Breast Pump Kit Purchase - double	No	Yes	\$43.00	\$45.00	4.7%
My Place					
Casual Room Hire - Consulting Room Half Day Rate	Yes	Yes	\$40.00	\$41.00	2.5%
Casual Room Hire - Consulting Room Full Day Rate	Yes	Yes	\$75.00	\$77.00	2.7%
Casual Room Hire - Meeting Room Half Day Rate Casual Room Hire - Meeting Room Full Day Rate	Yes Yes	Yes Yes	\$50.00 \$100.00	\$51.50 \$103.00	3.0%
Casual Room Hire - Activity Room Half Day Rate	Yes	Yes	\$55.00	\$56.50	2.7%
Casual Room Hire - Activity Room Full Half Day Rate	Yes	Yes	\$110.00	\$113.00	2.7%
Regular Room Hire - Consulting Room Half Day Rate	Yes	Yes	\$25.00	\$25.50	2.0%
Regular Room Hire - Consulting Room Full Day Rate	Yes	Yes	\$45.00	\$46.00	2.2%
Regular Room Hire - Meeting Room Half Day Rate	Yes	Yes	\$30.00	\$31.00	3.3%
Regular Room Hire - Meeting Room Full Day Rate	Yes	Yes	\$60.00	\$62.00	3.3%
Regular Room Hire - Activity Room Half Day Rate	Yes	Yes	\$35.00	\$36.00	2.9%
Regular Room Hire - Activity Room Full Day Rate	Yes	Yes	\$70.00	\$72.00	2.9%
Note - Half Day - up to and including 4 hours, Day - 4 to 8 hours Regular Rates - 6 or more consecutive bookings					
Children's Centres					
Private/for profit organisations:					
Community room half day	Yes	Yes	\$72.00	\$74.00	2.8%
Committee room half day	Yes	Yes	\$61.50	\$63.50	3.3%
ECIS room (half room) half day	Yes	Yes	\$61.50	\$63.50	3.3%
Consult room - half day	Yes	Yes	\$61.50 \$148.00	\$63.50	3.3%
Community room full day Committee room full day	Yes Yes	Yes Yes	\$123.00	\$152.50 \$126.50	2.8%
ECIS room (half room) full day	Yes	Yes	\$123.00	\$126.50	2.8%
Consult room full day	Yes	Yes	\$123.00	\$126.50	2.8%
Not for profit organisations:					
Community Room half day	Yes	Yes	\$50.00	\$51.50	3.0%
Committee Room half day	Yes	Yes	\$41.00	\$42.25	3.0%
ECIS room (half room) half day	Yes	Yes	\$41.00	\$42.25	3.0%
Consult room half day	Yes	Yes	\$41.00	\$42.25	3.0%
Community room full day	Yes	Yes	\$100.00	\$103.00	3.0%
Committee room full day ECIS room (half room) full day	Yes	Yes	\$82.00 \$82.00	\$84.50 \$84.50	3.0%
Consult room full day	Yes	Yes Yes	\$82.00	\$84.50	3.0%
Community groups:			55-55	S10. CC.	
Community groups.	Yes	Yes	\$20.50	\$21.00	2.4%
Committee room half day	Yes	Yes	\$15.50	\$16.00	3.2%
ECIS room (half room) half day	Yes	Yes	\$15.50	\$16.00	3.2%
Community room full day	Yes	Yes	\$41.00	\$42.25	3.0%
Committee Room full day ECIS room (half room) full day	Yes Yes	Yes	\$31.00	\$32.00	3.2%
ECIS room (nail room) full day	res	Yes	\$31.00	\$32.00	3.2%
Kindergarten Central Enrolment	No	Yes	\$26.00	\$27.00	3.8%
Customer Communications					
Land information certificates (statutory fee)	No	No	\$24.80	\$25.40	2.4%
Late payment of rates administration fee Sales Data (Valuers)	No Yes	Yes Yes	\$30.00 \$85.00	\$35.00 \$85.00	16.7%
	103	103	\$65.00	300.00	0.070
Information Services Fees - FOI (statutory fees applicable under FOI Act):					
Application Fee	No	No	\$27.90	\$28.45	2.0%
Search Charge per hour or part thereof	No	No	\$20.90	\$21.30	1.9%
Supervision Charge per quarter hour	No	No	\$5.00	\$5.00	0.0%
Photocopy charge	No	No	\$0.20	\$0.20	0.0%
T - Geographic Information System maps					
Setup fee per map	Yes	Yes	\$51.50	\$53.00	2.9%
A3 Plotter (per map)	Yes	Yes	\$18.00	\$18.50	2.8%
A2 (per map)	Yes	Yes	\$26.50	\$27.00	1.9%
A1 (per map) A0 (per map)	Yes	Yes Yes	\$40.00 \$58.50	\$41.00 \$60.00	2.5% 2.6%
21.1244 At 18 182 223 B					
T - Plan printing charges (per copy) PLAN OF SUBDIVISION (A3)	Yes	Yes	\$4.70	\$4.80	2.1%
SHIRE PLAN (AO)	Yes	Yes	\$4.70	\$4.80 \$35.00	2.1%
A4 PHOTOCOPIES	Yes	Yes	\$0.85	\$0.85	0.0%
Multiple Copies (10+)	Yes	Yes	\$0.85	\$0.85	0.0%
A1 SIZE PLAN	Yes	Yes	\$11.50	\$12.00	4.3%
A0 SIZE PLAN	Yes	Yes	\$22.00	\$22.50	2.3%
Development & Compliance Services					
Public Health and Wellbeing Act Premises (PHWBA)				****	
Registration of hairdressers, beauty parlours, etc-	No	Yes	\$159.10	\$163.90	3.

CARDINIA SHIRE COUNCIL 78 PROPOSED BUDGET 2017-18

Description	GST Applies	Set by Council	Total Fee 2016-17 incl. GST (if applicable)	Total Fee 2017-18 incl. GST (if applicable)	% Change 16-17 to 17-18
Ongoing Registration of Hairdressers	No	Yes		\$300.00	
Skin Penetration	No	Yes	\$159.10	\$163.90	3.0%
Registration renewal of prescribed accommodation (4-10 persons)	No	Yes	\$159.10	\$163.90	3.0%
Registration renewal of prescribed accommodation (11-20 persons)	No	Yes	\$240.50	\$247.70	3.0%
Registration renewal of prescribed accommodation (21-30 persons)	No No	Yes Yes	\$327.50 \$414.60	\$337.30	3.0%
Registration renewal of prescribed accommodation (more than 30 persons)  Registration renewal of prescribed accommodation (Hotel/Motel)	No	Yes	\$414.60 \$159.10	\$427.00 \$163.90	3.0%
Registration renewal of prescribed accommodation (Frote/Moter)	No	Yes	\$159.10	\$163.90	3.0%
Colonic Irrigation	No	Yes	\$159.10	\$163.90	3.09
Two or more activities conducted on the premises by the same proprietor	No	Yes	\$240.50	\$247.70	3.09
Transfer of Registration (Health Act premises)	No	Yes	50% Annual Fee	50% Annual Fee	
Caravan Parks *NOTE: - Transfer of Registration currently 5 fee units	No No	No No	\$13.94 per fee unit \$69.70	TBA TBA	
Food Act Registered Premises					
* Up to 5 employees					
Class 1 (includes one routine inspection and assessment of audit)	No No	Yes Yes	\$516.50 \$516.50	\$532.00 \$532.00	3.09
Class 2 (includes one routine inspection and compliance check)  Class 3 (includes one routine inspection)	No	Yes	\$164.30	\$200.00	21.79
Fee for inspections in addition to routine inspection - rate per hour.	Yes	Yes	\$82.40	\$84.90	3.09
Audit fees - rate per hour.	Yes	Yes	\$82.40	\$84.90	3.09
<ul> <li>For each additional effective full-time employee greater than 5.</li> </ul>	No	Yes	\$26.30	\$27.10	3.09
School Canteens				No de la constante de la const	1100000
* Not for Profit (same as Class 3)	No	Yes	\$115.40	\$118.90	3.09
<ul> <li>Privately run - calculated according to Class of premises</li> </ul>	No	Yes		11	
Transfer of Registration (Food Act premises)	No	Yes	\$193.60	\$199.40	3.09
Food Act Premises Establishment and PHWBA Fee	No	Yes	50% Annual Fee	50% Annual Fee	2.00
Maximum Fee (greater than 75 effective full time employees)	No No	Yes	\$2,282.00 \$60.30	\$2,350.40 \$63.30	3.09 5.09
Class 1 and 2 (Temporary Food Premises) Class 3 (Temporary Food Premises)	No No	Yes	\$60.30 \$39.10	\$63.30 \$40.30	3.19
Infringements (Food Act 184 and Public Health & Wellbeing Act 2008) as	No No	No	\$39.10	As prescribed by State	3.19
prescribed by State Government	No	140		Government legislation	
PHWBA and Food Act	Yes	Yes	\$82.40	\$84.90	3.09
Pre application Site Consultation.  After 1st July the Registration Fee will be 50% of the annual fee (plus the	No	Yes	50% Annual Fee	50% Annual Fee	3.07
establishment fee). Inspection requests from Solicitors or proposed proprietors	Yes	Yes	\$143,20	\$147.50	3.09
Late fee for Registration- All premises (after 31st December)	No	Yes	50% Annual Fee	50% Annual Fee	3.07
Sale of sharps containers	Yes	Yes	\$28.30	\$29.15	3.09
Septic Tanks					
Installation permits (new)	No	Yes	\$356.40	\$367.10	3.09
Permit for Alteration	No	Yes	\$179.22	\$184.60	3.09
Septic Tank consent report	No	Yes	\$47.40	\$48.80	3.09
Septic Tank Plan Search Fee	No	Yes	\$48.40	\$49.85	3.09
Reissue Septic permit	No	Yes	\$37.10	\$38.20	3.09
Infringements (Septic tanks) currently 5 penalty units as prescribed by State Government	No	No	\$777.30	As prescribed by State Government legislation	
Regulatory Services - Animal Control					
Dog registration	No	Yes	\$112.30	\$115.65	3.09
Cat registration Reduced Fee Dog - (microchipped, sterilised, 10 years of age plus, working dog)	No No	Yes Yes	\$112.30 \$34.00	\$115.65 \$35.00	3.09 2.99
Reduced Fee Cat - (microchipped, sterilised, 10 years of age plus)	No	Yes	\$33.00	\$34.65	5.09
Member Canine Assoc (unsterilised)	No	Yes	\$34.00	\$35.00	2.99
Reduced Fee Unsterilised Dog - Pensioner	No	Yes	\$56.10	\$57.80	3.09
Reduced Fee Unsterilised Cat - Pensioner	No	Yes	\$56.10	\$57.80	3.09
Reduced Fee Sterilised Dog - Pensioner	No	Yes	\$17.00	\$17.50	2.99
Reduced Fee Sterilised Cat - Pensioner	No	Yes	\$17.00	\$17.50	2.99
Domestic animal businesses - Licence to operate breeding establishment	No	Yes	\$461.40	\$475.25	
Animal Register inspection fees	No Yes	Yes Yes	\$35.00 \$30.90	\$36.05 \$31.80	3.09 2.99
Hire of cat traps Hire of anti barking collars (citronella collars)	Yes	Yes	\$60.80	\$62.60	3.09
Bonds/deposits on anti barking collars, cat traps, and possum traps	No	Yes	\$64.90	\$66.85	3.09
Animal Release Fee - Cat - day one	No	No	\$128.80	\$130.00	0.99
Animal Release Fee - Dog - day one	No	No	\$128.80	\$200.00	55.39
Daily Impound (Court hold only)			200000000	\$37.50/day	
Animals - Excess numbers permit	No	Yes	\$74.20	\$76.40	3.09
Animal-related fines	No	No	As prescribed by State	As prescribed by State	
Asimala Fuscas aurabasa	Ne	Va-	Government legislation	Government legislation	
Animals - Excess numbers	No	Yes	\$74.20	\$76.40	
Animals – Grazing on nature strips  Animals – Fence off nature strip for grazing	No No	Yes Yes	\$155.50 \$155.50	\$160.15 \$160.15	3.09
Impound fee (small and large animals )	No	No	\$43.80	\$45.10	
Sustenance large animal	No	No	\$13.40	\$13.80	3.09
Sustenance small animal	No	No	\$10.30	\$10.60	2.99
Labour (business hours / out-of-business hours) Stock Transportation	No Yes	Yes No	\$67.00 / \$94.80 Fees as charged by	69.00 / 97.65 Fees as charged by	1000
Andrew Address Processes	NC.51		contractor	contractor	
Regulatory Services - Local Laws Local Law Fines	No	Yes	As per CSCs Local Laws	As per CSCs Local Laws	
Parking Fines	No	No		As per CSCs Local Laws	
Copies of any local laws	No	Yes	\$27.80	\$28.65	
Charity bins	No	Yes	\$68.00	\$70.05	3.09
Advertising Signs - A Frames	No	Yes	\$155.50	\$160.15	3.09
Advertising Signs - Real Estate Auction Boards (3 months)	No	Yes	\$203.90	\$210.00	3.09
	No	Yes	\$203.90	\$210.00	3.09
Advertising Signs, Flags overhanging roads-3 metres (3 months)	1.1				3.09
Advertising signs schools (up to three per year)	No	Yes	\$100.00	\$103.00	
	No No No	Yes Yes Yes	\$100.00 \$155.50 \$155.50	\$160.15 \$160.15	3.09

CARDINIA SHIRE COUNCIL 79 PROPOSED BUDGET 2017-18

Description	GST Applies	Set by Council	Total Fee 2016-17 incl. GST (if applicable)	Total Fee 2017-18 incl. GST (if applicable)	% Change 16-17 to 17-18
Footpath - Table and Chairs - Fee per chair	No	Yes	\$30.90	\$31.80	2.9%
Footpath - Windbreaker screen	No	Yes	\$183.30	\$188.80	3.0%
Rubbish Containers - Skips on public land per day	No	Yes	\$48.90	\$50.35	3.0%
Commercial Bins Business use eg. restaurants, businesses in CBD per month	No	Yes	\$155.50 \$155.50	\$160.15	3.0%
Heavy Vehicle – on land under 0.8ha (2 acres) Liquor - Consumption/Possession – within 500 metres of licensed premises	No No	Yes Yes	\$155.50 \$155.50	\$160.15 \$160.15	3.0%
Recreational Vehicles	No	Yes	\$360.00	\$370.80	3.09
Personal Trainers in public place	No	Yes	\$183.30	\$188.80	3.09
General Permit	No	Yes	\$155.50	\$160.15	3.09
Mobile Crane/Tower	No	Yes	\$155.50	\$160.15	3.09
Roadside Trading (Highway Sites by Tender) - per year	No	Yes	Subject to tender	Subject to tender and undertaking	
Roadside Trading (Highway Sites by Tender) - per day	No	Yes	Subject to tender	Subject to tender and undertaking	
Street Stalls (inc. sausage sizzles) (No charge applicable to Community Groups) per day	No	Yes	\$47.90	\$49.30	2.99
Vegetation/Firewood - removal/destruction per application	No	Yes	\$94.30	\$97.10	3.09
Abandoned Vehicle Release	Yes	Yes	\$268.80	\$276.85	3.09
Impounded Item Release	Yes	Yes	\$133.90	\$137.90	3.09
General Local Laws Fines	No	Yes	As per CSCs Local Laws	As per CSCs Local Laws	0.00
Release of impounded recreational vehicle/monkey bike	Yes	Yes	\$308.00	\$317.25	3.09
Building  Note that Council charge the maximum statutory fee as set out in the Building					
Regulations 2006					
Lodgement Fee (cost of building work \$5,000 or more)	No	No	\$38.30	TBA	
Property Information	No	No	\$51.20	TBA	2.00/
Copies of Plans Copies of Documents	No No	Yes Yes	\$96.50 \$40.30	\$99.40 \$41.50	3.0%
Council Consent/Siting dispensation	No	No	\$40.30	341.50 TBA	3.076
Council Consent/String dispensation  Council Consent/Building over easement dispensation	No	No	\$256.90	TBA	
Council Consent/Land liable to flood/inundation dispensation	No	No	\$256.90	TBA	
Council Consent/Protection of the Public	No	No	\$256.90	TBA	
Building Inspection	No	Yes	\$163.80	\$170.00	3.8%
Heritage/Demolition Consent (Secton 29a)	No	No	\$64.10	TBA	
Temporary Public Structure Siting	No	Yes	\$217.30	\$264.60	21.8%
Occupancy Permits - Place of Public Entertainment	No	Yes	\$408.40	\$420.60	3.0%
Community Infrastructure Levy - Pakenham	No	Yes	\$630.00	TBA	
Community Infrastructure Levy - Cardinia Rd & Officer Trust System (Hoarding Deposits)	No No	Yes Yes	\$900.00 \$206.00 per 15m	TBA \$212.20/15m + \$90/month	
Note that Council charge the maximum statutory fee as set out in the Building Regulations 2006  For a declaration by the Council as to whether a matter specified on a permit to be carried out to the "satisfaction of the Council" has in fact been completed:-	No	No	\$306.70	\$306.70	0.09
Applications for Permits					
1 An application for use only. An application to develop land or to use and develop land for a single dwelling per lot or to undertake development ancillary to the use of the land for a single dwelling per lot if the estimated cost of development included in the application is	No	No	\$1,240.70	\$1,240.70	0.09
2 < \$10,000 - \$100,000	No	No			
3 > \$100, 001  An application to develop land (other than for a single dwelling per lot) if the	No	No			
estimated cost of development included in the application is:					
4 <= \$10,000	No	No			
5 > \$10,001 - \$250,000	No	No			
6 > \$250,001 - \$500,000	No	No			
7 > \$500,001 - \$1,000,000	No	No			
8 > \$1,000,001 - \$7,000,000 9 > \$7,000,001 - \$10,000,000	No No	No No			
9 > \$1,000,001 - \$10,000,000 0 > \$10,000,001 - \$50,000,000	No	No			
1 > \$50,000,001	No	No			
2 An application to subdivide an existing building.	No	No	\$1,240.70	\$1,240.70	0.0
An application to subdivide land into two lots     To effect a realignment of a common boundary between lots or to consolidate two	No No	No No	\$1,240.70 \$1,240.70	\$1,240.70 \$1,240.70	0.09
or more lots 5 An application to subdivide land 6 An application to remove a restriction (within the meaning of the Subdivision Act	No No	No No	1240.70 per 100 lots \$1,240.70	1240.70 per 100 lots \$1,240.70	0.0
1988) over land if the land has been used or developed for more than 2 years before the date of the applications in a manner which would have been lawful under the Planning and Environment Act 1987 but for the existence of the restriction.				133010.00	
7 An application to create, vary or remove a restriction within the meaning of the	No	No	\$1,240.70	\$1,240.70	0.09
Subdivision Act 1988; or to create or remove a right of way			37,021,311,9	4.35.40.4	
8 To create, vary or remove an easement other than a right of way; or to vary or remove a condition in the nature of an easement other than a right of way in a Crown grant	No	No	\$1,240.70	\$1,240.70	0.0
An application to develop land or to use and develop land for a single dwelling per lot or to undertake development ancillary to the use of the land for a single dwelling per lot if the estimated cost of development included in the application is		No			
		No	\$188.20	\$188.20	0.09
2 Less than \$10,000		Int.	\$592.50	\$592.50	0.09
3 \$10,000 - \$100,000		No			
3 \$10,000 - \$100,000 4 \$100,000 - \$500,000		No	\$1,212.80	\$1,212.80	0.0
3 \$10,000 - \$100,000 4 \$100,000 - \$500,000 5 \$500,000 - \$1,000,000		No No	\$1,212.80 \$1,310.40	\$1,212.80 \$1,310.40	0.0
3 \$10,000 - \$100,000 4 \$100,000 - \$500,000		No	\$1,212.80	\$1,212.80	

CARDINIA SHIRE COUNCIL 80 PROPOSED BUDGET 2017-18

Description	GST Applies	Set by Council	Total Fee 2016-17 incl. GST (if applicable)	Total Fee 2017-18 incl. GST (if applicable)	% Change 16-17 to 17-18
8 More than \$10,000		No	\$404.30	\$404.30	0.0%
9 To subdivide or consolidate land To develop land (other than a class 2, 3, 7 or 8 or a permit to subdivide or		No			
consolidate land) if the estimated cost of development is:			AND DESCRIPTION	######################################	
10 Less than \$100,000		No	\$1,080.40	\$1,080.40	0.0%
To develop land (other than a class 4, 5, or 8 or a permit to subdivide or consolidate land) if the estimated cost of development is:			100000		
11 \$100,000 - \$1,000,000		No	\$1,456.70	\$1,456.70	0.0%
To develop land (other than a class 4, 5, or 8 or a permit to subdivide or		(1050)	4.74.00.000	-72.00 T.10 T.	VIDOLUI
consolidate land) if the estimated cost of development is:	-	Na	60 040 00	60.040.00	0.00/
12 \$1,000,001 - \$5,000,000  To develop land (other than a class 8 or a permit to subdivide or consolidate	1	No	\$3,213.20	\$3,213.20	0.0%
land) if the estimated cost of development is:					
13 \$5,000,000 - \$15,000,000		No	\$8,189.80	\$8,189.80	0.0%
14 \$15,000,000 - \$50,000,000	-	No	\$24,151.10	\$24,151.10	0.0%
15 more than \$50,000,000		No	\$54,282.40	\$54,282.40	0.0%
Plan of subdivision (certification)	No	No	\$164.50	\$164.50	0.0%
Planning Enquiries	No	Yes	\$110.00	\$113.30	3.0%
Provide a copy of an endorsed plan	No	Yes	\$100.00	\$103.00	3.0%
Extension of time to planning permit Voluntary amendment permit and or plan	No No	Yes	\$125.00 \$200.00	\$128.75 \$206.00	3.0%
Advertising Fee (up to 20 notices)	No	Yes	\$87.50	\$90.10	3.0%
Advertising Fee (20 to 40 notices)	No	Yes	\$175.00	\$180.25	3.0%
Advertising Fee (over 40 notices	No	Yes	\$200.00	\$206.00	3.0%
Planning Certificate (Priority)	No	No	N/A	N/A	2.00
Planning Certificate (Priority) Sign	No Yes	Yes Yes	\$58.70 \$60.00	\$60.45 \$61.80	3.0%
Sign	165	165	\$00.00	301.00	3.070
Applications for Amendments to Permits					
1 An application to amend a permit to use the land if that amendment is to change	No	No	\$1,240.70	\$1,240.70	0.0%
the use for which the land may be used.	Na	No	64 040 70	64 040 70	0.00/
2 An application to amend a permit (other than a permit to develop land or to use and develop land for a single dwelling per lot or to undertake development ancillary to the use of the land for a single dwelling per lot) - (a) to change the	No	No	\$1,240.70	\$1,240.70	0.0%
statement of what the permit allows; or (b) to change any or all of the conditions					
which apply to the permit; or (c) in any way not otherwise provided for in this					
regulation.  An application to amend a permit (other than a permit to subdivide land) to - (a)					
develop land for a single dwelling per lot; or (b) use and develop land for a single					
dwelling per lot; or (c) undertake development ancillary to the use of the land for a	9				
single dwelling per lot - if the estimated cost of any additional development to be					
permitted by the amendment is:	No	No	\$188.20	\$188.20	0.00/
3 >10,000 or less 4 >\$10,000 - \$100,000	No No	No No	\$592.50	\$592.50	0.0%
5 >\$100,000 - \$500,000	No	No	\$1,212.80	\$1,212.80	0.0%
6 >\$500,000 - \$2,000,000	No	No	\$1,310.40	\$1,310.40	0.0%
7 An application to amend a permit originally assessed in accordance with VicSmart if the estimated cost of any additional development to be permitted by	No		***************************************		255/955-0-
the amendment is: 8 \$10,000 or less	No	No	\$188.20	\$188.20	0.0%
9 >\$10,000	No	No	\$404.30	\$404.30	0.0%
An application to amend a permit originally assessed in accordance with VicSmart to subdivide or consolidate land			\$188.20	\$188.20	
Certificates of compliance	No	No	\$306.70	\$306.70	0.0%
Amendment of plans prior to certification	No	Yes	\$147.00	\$104.60	-28.8%
Amendment of plans after certification	-		\$132.40	\$132.40	
			24 200 40	04 000 40	0.000
An application to amend a permit to develop land, other than - (a) a permit to	No	No	\$1,080.40	\$1,080.40	0.0%
undertake development ancillary to the use of the land for a single dwelling per lo where the total estimated cost of the development originally permitted and the	4				
additional development to be permitted by the amendment is not more than					
\$100,000; or (b) a permit to subdivide land; (c) or a permit originally assessed in					
accordance with VicSmart - if the estimated cost of any additional development to					
be permitted by the amendment is not more than \$100,000 or less.  An application (other than a Class 4, Class 5 or Class 8 application or a permit to	1		\$1,456.70	\$1,456.70	0.0%
subdivide or consolidate land) to amend a permit if the estimated cost of any	1		\$1,400.70	\$1,430.70	0.07
additional development to be permitted by the amendment is more than \$100,000					
and not more than \$1,000,000.			12/20/21/00/21/00		
An application (other than a Clause 8 application or a permit to subdivide or			\$3,213.20	\$3,213.20	0.0%
consolidate land) to amend a permit if the estimated cost of any additional development to be permitted by the amendment is more than \$5,000,000.					
An application to amend a permit to - (a) subdivide an existing building; or (b)			\$1,240.70	\$1,240.70	0.0%
subdivide land into 2 or more lots (other than a Class 9 or Class 16 permit); or (3)			- Acceptance		
effect a realignment of a common boundary between lots or to consolidate 2 or					
more lots (other than a Clause 9 permit).			64040 70 40044	64040.70 4001	
An application to amend a permit to subdivide land (other than Clause 9, Class 16, Class 17 and Class 18)			\$1240.70 per 100 lots cre	\$1240.70 per 100 lots created	
An application to amend a permit to - (a) create, vary or remove a restriction	No	No	\$1,240.70	\$1,240.70	
within the meaning of the Subdivision Act 1988; or (b) create or remove a right of			7.12.137.0		
way; or (c) create, vary or remove an easement other than a right of way; or (d)					
vary or remove a condition in the nature of an easement (other than right of way)	1				
in a Crown grant.					
Strategic Planning					
1 Planning Scheme Amendment Stage 1	No	No	\$2,871.60	\$2,871.60	0.0%
a) considering a request to amend a planning scheme; and			and the second		
b) taking action required by Division 1 of Part 3 of the Act; and					
<ul> <li>c) considering any submissions which do not seek a change to the amendment and</li> </ul>					
and d) if applicable, abandoning the amendment	1				
Planning Scheme Amendment Stage 2					
	*. ;	2.0			

CARDINIA SHIRE COUNCIL 81 PROPOSED BUDGET 2017-18

Description	GST Applies	Set by Council	Total Fee 2016-17 incl. GST (if applicable)	Total Fee 2017-18 incl. GST (if applicable)	% Change 16-17 to 17-18
a) considering					
<ul> <li>up to and including 10 submissions which seek a change to an amendment and where necessary referring the submissions to a panel; or</li> </ul>	No	No	\$14,232.70	\$14,232.70	0.09
<ul><li>(ii) 11 to (and including) 20 submissions which seek a change to an amendment and where necessary referring the submissions to a panel; or</li></ul>	No	No	\$28,437.60	\$28,437.60	0.09
(iii) Submissions that exceed 20 submissions which seek a change to an amendment, and where necessary referring the submissions to a panel; and	No	No	\$38,014.40	\$38,014.40	0.09
<ul> <li>b) providing assistance to a panel in accordance with section 158 of the Act;</li> </ul>					
and c) making a submission to a panel appointed under Part 8 of the Act at a					
hearing referred to in section 24(b) of the Act; and d) considering the panel's report in accordance with section 27 of the Act; and	-				
e) after considering submissions and the panel's report, abandoning the					
amendment. 3 Planning Scheme Amendment Stage 3	No	No	\$453.10	\$453.10	0.0
<ul> <li>a) adopting the amendment or part of the amendment in accordance with</li> </ul>			NA. 12.22.2.2.2.2.2.2.2.2.2.2.2.2.2.2.2.2.		
section 29 of the Act; and b) submitting the amendment for approval by the Minister in accordance with					
section 31 of the Act; and c) giving the notice of the approval of the amendment required by section 36(2)					
of the Act.					
Planning Scheme Amendment Stage 4     a) consideration by the Minister of a request to approve the amendment in	No	No	\$453.10	\$453.10	0.0
accordance with section 35 of the Act; and					
<ul> <li>b) giving notice of approval of the amendment in accordance with section 36(1) of the Act.</li> </ul>					
Community Strengthening					
Fire Prevention Fail to Comply with a Notice (Fire Prevention Notice)	No	No	\$1,555.00	TBA	
Active Communities Beaconsfield Community Complex	-				
Please phone 8768 4400 for the current hire rates					
Cardinia Cultural Centre Banquet Room (incl. Lakeview & Dance rooms)					
4 hours - Standard	Yes	Yes	\$640.00	\$660.00	3.1%
8 hours - Standard  Expo rate (10 hours+) - Standard	Yes Yes	Yes Yes	\$1,110.00 \$1,595.00	\$1,150.00 \$1,650.00	3.6%
4 hours - Community Group	Yes	Yes	\$545.00	\$560.00	2.8%
8 hours - Community Group  Expo rate (10 hours+) - Community Group	Yes Yes	Yes Yes	\$945.00 \$1,360.00	\$975.00 \$1,400.00	3.2% 2.9%
Lakeview Room					
4 hours - Standard 8 hours - Standard	Yes Yes	Yes Yes	\$340.00 \$600.00	\$350.00 \$620.00	2.9% 3.3%
Expo rate (10 hours+) - Standard	Yes	Yes	\$850.00	\$875.00	2.9%
4 hours - Community Group 8 hours - Community Group	Yes Yes	Yes Yes	\$290.00 \$510.00	\$300.00 \$521.00	3.4% 2.2%
Expo rate (10 hours+) - Community Group  Dance Room	Yes	Yes	\$725.00	\$750.00	3.4%
4 hours - Standard	Yes	Yes	\$320.00	\$330.00	3.1%
8 hours - Standard  Expo rate (10 hours+) - Standard	Yes	Yes Yes	\$550.00 \$795.00	\$570.00 \$820.00	3.6%
4 hours - Community Group	Yes	Yes	\$275.00	\$285.00	3.6%
8 hours - Community Group  Expo rate (10 hours+) - Community Group	Yes Yes	Yes Yes	\$475.00 \$675.00	\$490.00 \$695.00	3.2%
Gallery Room		Ver			
4 hours - Standard 8 hours - Standard	Yes Yes	Yes Yes	\$185.00 \$325.00	\$190.00 \$335.00	2.7% 3.1%
Expo rate (10 hours+) - Standard	Yes Yes	Yes Yes	\$465.00 \$160.00	\$480.00	3.2%
4 hours - Community Group 8 hours - Community Group	Yes	Yes	\$275.00	\$165.00 \$285.00	3.1%
Expo rate (10 hours+) - Community Group Seminar Room	Yes	Yes	\$390.00	\$400.00	2.6%
4 hours - Standard	Yes	Yes	\$165.00	\$170.00	3.0%
8 hours - Standard  Expo rate (10 hours+) - Standard	Yes Yes	Yes Yes	\$290.00 \$410.00	\$295.00 \$425.00	1.7% 3.7%
4 hours - Community Group	Yes	Yes	\$140.00	\$145.00	3.6%
8 hours - Community Group  Expo rate (10 hours+) - Community Group	Yes	Yes Yes	\$250.00 \$355.00	\$260.00 \$370.00	4.0%
Workshop Room				200	
4 hours - Standard 8 hours - Standard	Yes Yes	Yes Yes	\$65.00 \$115.00	\$70.00 \$120.00	7.7% 4.3%
Expo rate (10 hours+) - Standard	Yes	Yes	\$160.00	\$165.00	3.1%
4 hours - Community Group 8 hours - Community Group	Yes	Yes Yes	\$55.00 \$95.00	\$60.00 \$100.00	9.1% 5.3%
Expo rate (10 hours+) - Community Group	Yes	Yes	\$135.00	\$140.00	3.7%
When used as overflow Dressing Room Theatre				\$100.00	
White light rehearsal per hour (includes 1 tech) - Standard	Yes	Yes	\$185.00	\$190.00	2.7%
Rehearsal per hour (includes 1 tech) - Community Group White light rehearsal per hour (includes 1 tech) - Not for Profit	Yes Yes	Yes Yes	\$170.00 \$145.00	N/A \$150.00	3.4%
Performance per hour (includes 1 tech) - Standard	Yes	Yes	\$240.00	\$250.00	4.2%
Performance per hour (includes 1 tech) - Community Group Performance per hour (includes 1 tech) - Not for Profit	Yes Yes	Yes Yes	\$225.00 \$195.00	N/A \$200.00	2.6%
Orchestra Pit	.00	, 30	\$100,000	\$320.00	2.073
Stage extension Amphitheatre				\$465.00	
Amphitheatre hire				\$220.00	
3 Phase power - provision thereof				\$185.00	

CARDINIA SHIRE COUNCIL 82 PROPOSED BUDGET 2017-18

Description		Set by Council	Total Fee 2016-17 incl. GST (if applicable)	Total Fee 2017-18 incl. GST (if applicable)	% Change 16-17 to 17-18	
Standard Booking fee				\$2.20		
Not for profit Booking fee				\$1.10		
Ticket set				\$178.00		
Subsequent ticket sets  Administration levy 3.5% on all EFTPOS and CC sales administered at Centre	_			\$89.00		
Staff Recovery						
Technicians				\$55.00		
Ushers				\$40.00		
Pakenham Hall						
Community Hall, Supper Room & Kitchen - Standard - per hour	Yes	Yes	\$85.00	\$88.00	3.5%	
Community Hall - Standard - per hour	Yes	Yes	\$65.00	\$68.00	4.6%	
Supper Room - Standard - per hour	Yes	Yes	\$55.00 \$55.00	\$60.00	9.1%	
Kitchen - Standard - per hour Community Hall & Kitchen - Standard - per hour	Yes Yes	Yes Yes	\$75.00 \$75.00	\$60.00 \$80.00	9.1% 6.7%	
Community Hall & Supper Room - Standard - per hour	Yes	Yes	\$70.00	\$75.00	7.1%	
Supper Room & Kitchen - Standard - per hour	Yes	Yes	\$65.00	\$70.00	7.7%	
Community Hall, Supper Room & Kitchen - Community Group - per hour Community Hall - Community Group - per hour	Yes Yes	Yes Yes	\$70.00 \$52.50	\$75.00 \$55.00	7.1%	
Supper Room - Community Group - per hour	Yes	Yes	\$42.50	\$45.00	5.9%	
Kitchen - Community Group - per hour	Yes	Yes	\$42.50	\$45.00	5.9%	
Community Hall & Kitchen - Community Group - per hour	Yes	Yes	\$60.00	\$60.00	0.0%	
Community Hall & Supper Room - Community Group - per hour Supper Room & Kitchen - Community Group - per hour	Yes Yes	Yes Yes	\$55.00 \$52.50	\$60.00 \$55.00	9.1% 4.8%	
			002.00	<b>G G G G G G G G G G</b>		
Emerald Lake Park Parking - all day	Yes	Yes	\$6.00	\$6.00	0.0%	
Shelter Hire - Lions Den	Yes	Yes	\$145.00	\$150.00	3.4%	
Shelter Hire - Messmate	Yes	Yes	\$91.00	\$94.00	3.3%	
Shelter Hire - Boatshed	Yes	Yes	\$63.00	\$65.00	3.2%	
Shelter Hire - Poolside Shelter Hire - Lakeside	Yes	Yes	\$63.00	\$65.00	3.2%	
Amphitheatre Hire - Gus Ryberg	Yes Yes	Yes Yes	\$63.00 \$293.00	\$65.00 \$302.00	3.2% 3.1%	
Amphitheatre Hire - Bunerong	Yes	Yes	\$219.00	\$226.00	3.2%	
Amphitheatre Hire - Carl Stemp	Yes	Yes	\$219.00	\$226.00	3.2%	
Amphitheatre Hire - The Pines	Yes	Yes	\$87.00	\$90.00	3.4%	
Amphitheatre Hire - The Gums Lakeside Function Room	Yes Yes	Yes Yes	\$219.00 \$200.00	\$226.00 \$206.00	3.2%	
Lakeside Function Room	res	res	\$200.00	\$206.00	3.0%	
Cooweerup Community Complex Please phone 5997-9679 for the current hire rates	1					
Council Managed Recreation Reserves	Yes	Yes	\$1,260.50	\$1,311.00	4.0%	
Lakeside Recreation Reserve oval (Seasonal use 6 months, summer and winter)	0.0000	103	***********	277520077000	100000	
O'Neil Road Recreation Reserve oval (Seasonal use 6 months, summer and winter)	Yes	Yes	\$1,260.50	\$1,311.00	4.0%	
Don Jackson Recreation Reserve oval (Seasonal use 6 months, summer and winter)	Yes	Yes	\$1,260.50	\$1,311.00	4.0%	
Holm Park Recreation Reserve oval (Seasonal use 6 months, summer and	Yes	Yes	\$1,260.50	\$1,311.00	4.0%	
winter) Holm Park Recreation Reserve netball courts - full year	Yes	Yes	\$1,169.00	\$1,216.00	4.0%	
Heatherbrae Recreation Reserve oval (Seasonal use 6 months, summer and	Yes	Yes	\$1,169.00	\$1,216.00	4.0%	
winter) Heatherbrae Recreation Reserve netball courts - full year	Yes	Yes	\$584.50	\$608.00	4.0%	
Holm Park Community Room	Yes	Yes	\$25 per hour Non	\$25 per hour Non	4.0%	
	. 33	, 55	Community group	Community group		
			\$12.50 per hour	\$12.50 per hour		
			Community group	Community group	10000	
IYU Recreation Reserve - Northern / Junior Turf Soccer Pitches (Seasonal use 6	Yes	Yes	\$845.00	\$879.00	4.0%	
months, summer and winter) IYU Recreation Reserve - Southern / Senior Turf Soccer Pitch (Seasonal use 6	Yes	Yes	\$630.00	\$655.00	4.0%	
months, summer and winter)	110200-7	934 3763,		35000000		
IYU Recreation Reserve Synthetic Soccer Pitch - Full Pitch, no lights	0.000	2.5		444		
Cardinia based Sporting Clubs - per hour	Yes	Yes	\$45.00	\$46.00	2.2%	
Non Cardinia based Sporting Clubs - per hour	Yes Yes	Yes Yes	\$55.00 \$22.00	\$57.00 \$23.00	3.6% 4.5%	
Cardinia Schools - per hour Non Cardinia Schools - per hour	Yes	Yes	\$22,00 \$30.00	\$23.00 \$31.00	3.3%	
Corporate - per hour	Yes	Yes	\$70.00	\$72.00	2.9%	
IYU Recreation Reserve Synthetic Soccer Pitch - Full Pitch, with lights				- Street		
Cardinia based Sporting Clubs - per hour	Yes	Yes	\$60.00	\$62.00	3.3%	
Non Cardinia based Sporting Clubs - per hour	Yes	Yes	\$70.00	\$72.00	2.9%	
Cardinia Schools - per hour	Yes	Yes	\$30.00	\$31.00	3.3%	
Non Cardinia Schools - per hour	Yes	Yes	\$40.00	\$41.00	2.5%	
Corporate - per hour	Yes	Yes	\$85.00	\$87.00	2.4%	
IYU Recreation Reserve Synthetic Soccer Pitch - Half Pitch, no lights	V	V-	000.00	60/ 10	0.000	
Cardinia based Sporting Clubs - per hour	Yes	Yes	\$30.00	\$31.00		
Non Cardinia based Sporting Clubs - per hour Cardinia Schools - per hour	Yes Yes	Yes Yes	\$40.00 \$15.00	\$41.00 \$16.00	2.5% 6.7%	
Non Cardinia Schools - per hour	Yes	Yes	\$22.00	\$23.00	4.5%	
Corporate - per hour	Yes	Yes	\$55.00	\$57.00	3.6%	
IYU Recreation Reserve Synthetic Soccer Pitch - Half Pitch, with lights						
Cardinia based Sporting Clubs - per hour	Yes	Yes	\$40.00	\$41.00	2.5%	
Non Cardinia based Sporting Clubs - per hour	Yes	Yes	\$50.00	\$52.00	4.0%	
Cardinia Schools - per hour	Yes	Yes	\$20.00 \$30.00	\$21.00 \$31.00	5.0%	
New Condition Cohools and here				531 00	3.3%	
Non Cardinia Schools - per hour Corporate - per hour	Yes Yes	Yes Yes	\$65.00	\$67.00	3.1%	

CARDINIA SHIRE COUNCIL 83 PROPOSED BUDGET 2017-18

Description		Set by Council	Total Fee 2016-17 incl. GST (if applicable)	Total Fee 2017-18 incl. GST (if applicable)	% Change 16-17 to 17-18	
IYU Recreation Reserve Synthetic Soccer Pitch - Quarter Pitch, no lights						
Cardinia based Sporting Clubs - per hour	Yes	Yes	\$20.00	\$21.00	5.0%	
Non Cardinia based Sporting Clubs - per hour	Yes	Yes	\$30.00	\$31.00	3.3%	
Cardinia Schools - per hour	Yes	Yes	\$10.00	\$11.00	10.0%	
Non Cardinia Schools - per hour	Yes	Yes	\$15.00	\$16.00	6.7%	
Corporate - per hour	Yes	Yes	\$38.00	\$39.00	2.6%	
IYU Recreation Reserve Synthetic Soccer Pitch - Quarter Pitch, with lights						
Cardinia based Sporting Clubs - per hour	Yes	Yes	\$27.00	\$28.00	3.7%	
Non Cardinia based Sporting Clubs - per hour	Yes	Yes	\$37.00	\$38.00	2.7%	
Cardinia Schools - per hour	Yes	Yes	\$15.00	\$16.00	6.7%	
Non Cardinia Schools - per hour	Yes	Yes	\$20.00	\$21.00		
Corporate - per hour	Yes	Yes	\$45.00	\$46.00		
Infrastructure Services						
Engineering Services						
Asset protection fee	No	Yes	\$247.00	\$254.41	3.0%	
Asset protection bond	No	Yes	\$1,000.00	\$1,100.00		
Application For Works Within Road Reserve Inspection Fee on Road	No	Yes	\$129.60	\$129.60	0.0%	
Application For Works Within Road Reserve Inspection Fee not on Road	No	Yes	\$83.80	\$83.80		
Road opening permits - works conducted on, or any part of, the roadway,	No	No	\$144.36	900.00	-100.0%	
shoulder, or pathway (minor works)						
Road opening permits - works not conducted on, or any part of, the roadway, shoulder, or pathway	No	No	\$63.00		-100.0%	
Garbage Collection/Waste Disposal						
Residential Garbage (1 x 120L garbage bin and 1 recycling bin)	No	Yes	\$235.05	\$235.05	0.0%	
Residential Garbage (1 x 80L garbage bin and 1 recycling bin)	No	Yes	\$205.05	\$205.05	0.0%	
Commercial Waste service	Yes	Yes	\$277.00	\$277.00	0.0%	
Green Waste Service	No	Yes	\$132.85	\$132.85	0.0%	
Additional Residential Recycling Service	No	Yes	\$48.95	\$48.95	0.0%	
Additional Residential Garbage Bin (120 litre bin only)	No	Yes	\$217.35	\$217.35	0.0%	
Additional Commercial Garbage Bin	Yes	Yes	\$242.05	\$242.05	0.0%	
Additional Commercial Recycling Bin	Yes	Yes	\$53.55	\$53.55	0.0%	
Additional Bundled Branch option - Green and Hard Waste service (being trialled)		Yes	\$60.00	\$62.00		
Litter and Waste Amenity Charge	No	Yes	\$117.45	\$121.00	3.0%	
Community Event Bin Service	Yes	Yes	\$58.70	\$65.00		
Waste for Events - trailer hire	Yes	Yes	\$144.20	******		
Asset Management						
Supervision of private works	No	Yes	2.5% of E.C.	2.5% of E.C.		
Design checking	No	Yes	0.75% of E.C.	0.75% of E.C.		
Stormwater discharge points	No	Yes	\$32.00	\$33.00	3.1%	
Drainage Levy	No	Yes	Set in line with	Set in line with		
			Melbourne Water Area Drainage Levies	Melbourne Water Area Drainage Levies		
Sale of standard drawings	Yes	Yes	\$156.50	\$161.20		
Sale of specification documents	Yes	Yes	\$156.50	\$161.20	3.0%	
Operations						
Supervision of private landscape works	No	Yes	2.5% of E.C.	2.5% of E.C.		
Landscape design checking	No	Yes	0.75% of E.C.	0.75% of E.C.		

# Appendix B Budget process

This section lists the budget processes to be undertaken in order to adopt the Budget in accordance with the Act and Regulations.

The preparation of the budget starts with Officers beginning to prepare the operating component of the annual budget during August, and the Senior Leadership Team (SLT) commencing the capital component also during August. SLT discuss the draft budgets at a series of meetings from September to February. The new Council, sworn in in late 2016, are provided with budget information and updates at subsequent Council briefings. A draft consolidated budget is then prepared and various iterations are considered by Council at briefings during February and March. A 'proposed' budget is prepared in accordance with the Act and submitted to Council in March for approval 'in principle'. Council is then required to give 'public notice' that it intends to 'adopt' the budget. It must give 28 days notice of its intention to adopt the proposed budget and make the budget available for inspection at its offices and on its web site. A person has a right to make a submission on any proposal contained in the budget and any submission must be considered before adoption of the budget by Council.

The final step is for Council to adopt the budget after receiving and considering any submissions from interested parties. The budget is usually required to be adopted by 30 June and a copy submitted to the Minister within 28 days after adoption, however for 2017-18 only, the adoption date has been extended to 31 August. The key dates for the 2017-18 budget process for Cardinia Shire Council are summarised below:

Budget process	Timing
Officers begin preparing the operating budget	August
2. Senior Leadership Team (SLT) begin preparing the capital budget	August
SLT discuss draft budgets	Sep to Feb
Budget presentations to Councillors at briefings	Nov to Mar
7. Proposed budget submitted to Council for approval	March
Public notice advising intention to adopt budget	April
Budget available for public inspection and comment	April
0. Submissions period closes (28 days)	May
1. Submissions considered by Council	May
2. Budget and submissions presented to Council for adoption	May
13. Copy of adopted budget submitted to the Minister	May

# Appendix C

### **Borrowing guidelines**

The purpose of these guidelines is to provide for the effective management of the Council's debt in the short to medium term. Debt does not mean a Council is living beyond its means, debt merely provides an alternative and immediate form of capital to allow works to proceed in line with growth and other associated factors. A zero debt policy is often inappropriate for local government as it implies that current ratepayers are expected to meet the full cost of infrastructure assets, while in reality most of the benefit will actually be gained by future ratepayers.

#### I. Intent

These guidelines outline Cardinia Shire Council's Borrowing Strategy and its intent is to ensure the sound management of Council's existing and future debt. Whilst the preferred policy position of the Cardinia Shire Council is to reduce the existing debt (except for self supporting loans), the Council recognises that in order to ensure intergenerational equity in funding the acquisition, renewal or construction of assets, it may need to resort to the prudent use of loan borrowings from time to time.

#### 2. Scope

- 2.1 As part of the Council's continuing commitment to the development of Cardinia Shire and in accordance with Section 146 of the Local Government Act, Council is required, as part of its annual budgetary process, to identify the borrowings planned for each budgetary year.
- 2.2 These borrowings will include funds borrowed:
- a. to finance the cost of new capital works and asset acquisitions, which cannot be financed from normal Council operating revenues such as rates, fees and charges;
- b. for short-term working capital, which is to be repaid within the current financial year; and
- c. for a genuine emergency hardship.
- 2.3 Where assets are acquired, the Council will minimise debt servicing obligations by maintaining debt at terms in accordance with the effective life of the class of assets acquired.

#### 3. Objectives

To disclose Council's planned Financial Management for existing and future debt:

- 3.1 Borrowing is the financial funding option of last resort;
- 3.2 Existing assets are to be replaced from depreciation costs;
- 3.3 Operational works are not to be funded from long term debt.
- 3.4 Councils Target is to reduce debt to recommended levels of the MAV and Victorian Auditor General.

#### 4. Policy Principles

#### 4.1 Borrowing Purposes

- a. Borrowings will only be used to finance capital works that will provide services now, and into the future. No borrowings will be used to finance recurrent expenditure and the operational activities of the Council; and
- b. When seeking funding for capital works, Council will, whenever possible, use its existing cash reserves. The use of any existing cash reserves will be subject to maintaining all relevant financial ratios and measures within adopted targets.

CARDINIA SHIRE COUNCIL

86

PROPOSED BUDGET 2017-18

#### 4.2 Repayments and Repayment Ability

- a. Borrowings will be undertaken for capital works only where the interest and debt principal repayments can be serviced and relevant financial ratios and measures are maintained within approved targets;
- b. If sufficient cash resources are available, Council may further consider repaying instalment(s) in advance;
- c. Council will continue to discharge this debt in the shortest possible time subject to overall budgetary constraints; and
- d. New loans will be taken up only if the subsequent increase in debt servicing payments allows the total debt servicing ratio to remain within corporate targets.

#### 4.3 Borrowing Sources

Council shall raise all external borrowings at the most competitive rates available and from sources available as defined by legislation.

#### 5. Schedule of borrowings

Total borrowing requirements over the next four years are expected to be in the order of:

- \$3.0m for 2017-18;
- \$3.45m for 2018-19;
- · \$3.0m for 2019-20; and
- \$3.0m for 2020-21.

#### 6. Controls

Prior to undertaking any borrowing the Council shall assess its capacity to pay, to ensure that the community is not burdened with unnecessary risk. The Council shall then reassess its 6.1 A report will be prepared as part of budget discussions each year to Council suggesting strategies for debt financial management, with key ratios identified and approval sought for each borrowing requirement annually.

- 6.2 Detailed capital works and asset acquisition programs for the next five (5) years together with the ten (10) year financial model will provide the basis for determination of funding options.
- 6.3 Table of Maximum Debt

# 7. Debt Management: Total Debt as a % of Rates and Charges Revenue

Total Debt as a %	Target	Period for Achievement			
> 100%	Proposed New Borrowing Rejected				
85%. < 100%	85%				
66%, < 85%	66%	3 Years			
50%, < 66%	50%	7 Years			
40%, < 50%	Review Debt Strategy	Not applicable			



# Committee of Management P.O. Box 578, Emerald Vic. 3782. Ph. (03) 5968 2152 e-mail enquiries@emeraldmuseum.org.au www. emeraldmuseum.org.au ABN 32 210 906 807

CARDINIA CHIRE COUNCIL

Mr Garry McQuillan CEO Cardinia Shire Council PO Box 7 Pakenham Vic 3810

22/07/16

RE: Budget Submission for year 2017/18

Dear Mr. McQuillan,

On behalf of the Nobelius Heritage Park and Emerald Museum Committee of Management I am pleased to submit our budget submission for the year 2017/18.

Our forecast is for a maintenance grant of \$19,400. The breakdown reflects current costs but also some increases including \$3,000 for the urgent updating of computers and the purchase of a Laser Printer to enable the more efficient digitisation of the collection, as required of museums, currently being undertaken by our volunteers.

Our specialised displays, for example "Ploughing up our Heritage" supported by specially designed information panels has been very successful and is attracting many visitors to the Museum. Forward planning is for an expanded display of the nationally significant Nobelius Collection. We are also restoring many items currently in storage to add to displays.

The final figure requested, of \$34,400, reflects our desire to have a Council funded Museum Officer, one day a week, working with the Emerald Museum to give professional assistance to our committed group of volunteers. We have included an anticipated cost of \$15,000 above our maintenance grant for this, in the hope it can be included in the Council budget. Ongoing expertise in museum practice would consolidate and enhance the excellent progress we have made to engage both the broader Cardinia community, including tourists, to local history and heritage. We recognise the difficulty with financial constraints, but feel that the professional guidance by a Museum Officer is important in maximising the great potential of this Museum, particularly since gaining National Significance assessment of the Nobelius Collection.

We submit this application for Council consideration.

Yours faithfully, Chris Bullon

Chris Britton, President

# **EMERALD MUSEUM**

# **Budget Submission for Year 2017- 2018**

Secretarial and Administration	วก					
Postage inc box fee		\$	200.00			
Internet and teleph	one	\$	1,500.00			
Contents Insurance		\$	1,100.00			
Computers, website	ink,	\$	3,000.00			
Stationery		\$	400.00			
Acquisitions and Re	ference	\$	300.00			
Equipment, repairs	and maintenance	\$ \$ \$	1,800.00			
Restoration costs		\$	500.00			
Subscriptions and N	lemberships	\$	400.00			
Archival Storage/Co	nservation		1,000.00			
	Total	\$	10,200.00		\$ 1	0,200.00
Electricity					\$	3,000.00
Security Monitoring and Call out					\$	400.00
Cleaning Service					\$	1,800.00
Promotion- Brochures, Posters, Advertising, Events					\$	4,000.00
Operation Costs Total					\$ 1	9,400.00
				-	~~~	and the second second
Potential Museum Officer for 1 day per week*					\$15,000.00	
*Please see covering letter  TOTAL				\$3	4,400.00	





PO Box 654 Cockatoo 3781
President Tate McFarlane 0425 774 361
Secretary Nicky Hughes 0416 035 085
Email cockatootownship@gmail.com

3rd February 2017

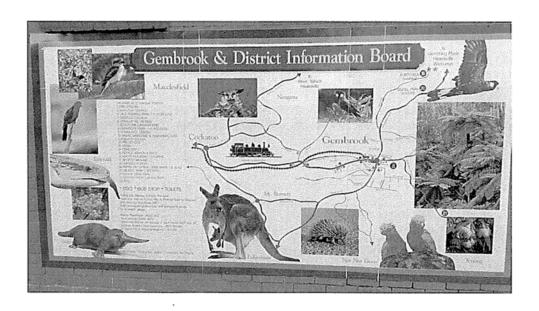
Mr Garry McQuillan CEO Cardinia Shire Council PO Box 7 Pakenham 3810

#### Dear Mr McQuillan


On behalf of the Cockatoo Township Committee, I wish to submit the following information for consideration in the upcoming 2016–17 budget deliberations by the members of the Cardinia Shire Council.

The following maintenance works have been listed in order of priority, some have been retained on this list from previous years as they were not successfully completed in recent budget allocations:


1. Public signage. The town is lacking public signage for many of our wonderful organisations and public buildings making it difficult for visitors. Signage for AWBEC, RSL, Hills Men's Shed, Neighbourhood house and Alan Bailey Hall are hard to locate without prior knowledge of their location. A general town map would also like to be included in this request similar in nature to the one below.



- Seaview Avenue upgrade. This road is very steep and residents have ongoing concerns about access, especially for emergency vehicles in wet and very dry weathers which cause deterioration of the road surface. If the cost of sealing prohibitive, further measures to protect the road surface from crumbling are sought.
- 3. Puffy Billy Station upgrade. We are seeking support from the council to lobby Puffing Billy Railway for Cockatoo train station to be restored to its original heritage condition within the next 12 months. It is the only town along the line that does not have a reasonable presentation of a train station.



4. Township Art. A large sculpture of a Cockatoo(s) in flight to be located either on the embankment of the Belgrave-Gembrook & Woori Yallock Road roundabout or the Y-intersection of the Belgrave-Gembrook and Pakenham Road to beautify the town. An example of this is shown below



- 5. Alma Treloar Playground. Many young families don't see the local playground as enjoyable place to go with their children. The playground is in full sun and is quite small and old and does not cater for the current demographic of families wanting to be able to take their children or grandchildren down to the local playground.
- Additional Bin Pickup post Christmas period. The residents of Cockatoo
  are requesting an additional rubbish & recycling pickup post Christmas to help
  handle the increase in waste and recycling material following the festive
  season.
- 7. Upgrade of Allan Bailey Hall Facilities. Allan Bailey hall is in a shocking condition the kitchen is not at a food health standard and so can't be used and the toilets and general condition of the hall require a large amount of attention. This facility is underutilised currently because of its poor condition and with some improvements could be used as a better asset for the town.

Should you require any further details about any of the items listed above, we shall be happy to provide them upon request.

Yours sincerely

Tate McFarlane

President, Cockatoo Township Committee



residents for being self-sufficient. PENALISES retirement village Melbourne's rating system

Council rates and village maintenance fees result in DOUBLE charging for one set Our village services and facilities save the Council money, but we get little or no of services.

FAO. BRETT OWEN

30 Siding Avenue

This is not fair.

recognition for this.

So I am calling on the Cardinia Shire Council to apply a differential rating on all local retirement villages to restore equity for rate payers.





4



Melbourne's rating system PENALISES retirement village residents for being self-sufficient.

Council rates and village maintenance fees result in **DOUBLE** charging for one set of services.

Our village services and facilities save the Council money, but we get little or no recognition for this.

This is not fair.


So I am calling on the Cardinia Shire Council to apply a differential rating on all local retirement villages to restore equity for rate payers.

Property Council of Australia Level 7, 135 Exhibition St MELBOURNE VIC 3000

 Authorised by: Saly Copp VICTORIAN EXECUTIVE DIRECTOR Property Council of Australia


ustralia St







6



General Managen of Assets + Seavices

Council rates and village maintenance fees result in DOUBLE charging for one set

of services.

residents for being self-sufficient.

PENALISES retirement village

Our village services and facilities save the Council money, but we get little or no recognition for this.



So I am calling on the Cardinia Shire Council to apply a differential rating on all local retirement villages to restore equity for rate payers.



Attachment 2 - Submissions received





Ms Marie Loy Cardina Waters Unit 211 36-40 Racecourse Prevent Treat

Rd PAKENHAM VIC 3810 5

GENERAL MANNERR OF ASSETS

Council rates and village maintenance fees result in DOUBLE charging for one set

of services.

residents for being self-sufficient. PENALISES retirement village

Our village services and facilities save the Council money, but we get little or no recognition for this.

This is not fair.

+ SERVICES

3810 PAKENHAM Po Box

Property Council of Australia Level 7, 135 Exhibition St MELBOURNE VIC 3000

Authorised by: Saly Copp VICTORIAN EXECUTIVE DIRECTOR Property Council of Australia

So I am calling on the Cardinia Shire Council to apply a differential rating on all local retirement villages to restore equity for rate payers.

Attachment 2 - Submissions received





AUSTRALIA

Melbourne's rating system PENALISES retirement village residents for being self-sufficient. Council rates and viilage maintenance fees result in **DOUBLE** charging for one set of services.

Our village services and facilities save the Council money, but we get little or no recognition for this.


This is not fair.

So I am calling on the Cardinia Shire Council to apply a differential rating on all local retirement villages to restore equity for rate payers.

- Aurnorland by, Saly Capp voctorian a Recurre Diffector Proporty Council of Australia

Proud Supporter Mr Kiley
Gancor U 153/26-40 RACECOURSE ROAD
Council PAKENHAM VIC 3810









#### HERITAGE VILLAS OWNERS CORPORATION

Address all correspondence to: The Secretary

1 MALOUF COURT

**PAKENHAM** 

VIC. 3810

Tuesday April 4th 2017

Cardinia Shire Council, P.O. Box 7, Pakenham Vic. 3810

Dear Sir/Madam.

I am writing on behalf of the 55 residents of our Owners Corporation who in these days of ever increasing costs are called upon to contribute to the upkeep of our roads, street lighting and gardens as well as other administrative costs associated with the maintenance of our complex such as the culling of trees etc.

We note the Council is responsible for garbage removal but even this is sub-contracted to JJ Richards.

Our Villa Owners are almost entirely made up of people over 55 and living on a fixed income, most are on the wrong side of 70. Thus in addition to the Owners Corporation fees our residents pay full council rates, less any pension concession.

We feel that as council are not called upon to provide any services, whatsoever, we should be entitled to a discount off our Council rates.

We trust you will give this matter your earnest consideration and reward us with a favourable decision.

Yours Faithfully,

John Sinclair

Secretary

**Heritage Springs Villas Owners Corporation** 

Phone 5941 4953

Email johnmsinclair@bigpond.com

منامئ سرام سازست سبع

cc Peter Wilson Chairman, HVOC

CARDINUS A MAGE COUNCIL

LE COR - 6 APR 2017

LE CHARGE CORVENSIS

EN MAGE DIGITAL



To: THE CEO- Cardinia Shire Council

Dear Sir

## Re Road Dust - All Roads in Rythdale area

I write to you to request that steps be taken to eliminate the extreme health hazard being generated by dust from your Council's gravel roads. This problem has continued to grow in recent years with increased traffic use and the poor choice of road pavement material.

The dust is prevalent on all but wet days and no apparent attempt by your council has been made to eliminate the problem. In fact during a recent accident on KooWeeRup Road when traffic was diverted through Rythdale my call to your office received the response "not our problem"

Mr McQuillan "it is your problem"

State legislation says that all persons are entitled to clean air.

Breathing the dust is a health hazard as indicated by the many eye and lung infections we have been subjected to in recent years and with tank water as my only drinking water heaven knows what ingesting your dust is doing to my digestive system.

My rural grazing property is often covered by a "fog" of dust and this adversely affects primary production.

Every property owner in the area located adjacent to your gravel roads is being subjected to this is be ongoing unreasonable health and lifestyle hazard.

Would you tolerate this at your home or at the council office in Officer- I think not

Your council has acknowledged that dust problems can be reduced by dust suppressant but have then have the audacity to ask me to pay for your problem. Remember I pay significant rates and for this I expect you to correctly manage your assets

Mr McQuillan I ask you to take the necessary steps to eliminate this problem within the next 90 days and to make the appropriate allocation in your annual budget to ensure that such conditions do not re-occur in future years

Max Hobson / M A Most

4 April 2017

18 APR 2017

HARD CLTY EXISTS

MADE DISITAL

Village Residents Association Hillview Bunyip Aged Car (Inc) 22 A'Beckett Road Bunyip Vic 3815

The Chief Executive Officer and Councillors Cardinia Shire Council PO Box 7 Pakenham 3810

## RESPONSE TO CARDINIA SHIRE DRAFT BUDGET 2017 - 2018

## INEQUITIES IN COUNCIL'S CURRENT RATING POLICY IN RESPECT TO RETIREMENT VILLAGES

## Background

Both the Board of Management of Hillview Bunyip Aged Care (Inc), the Chief Executive Officer, Mr. Frank Hoff, and in particular the residents of the twenty five (25) Independent Living Units (ILU's) are amazed and disappointed at the huge increase and glaring inequity in the Council's rating policy as they apply to land used for the purpose of a retirement village.

By example, the 2016-2017 rates have increased a staggering 100% from the previous year (e.g. in some cases \$414 to in excess of \$1,000).

On its face, this disproportionate increase appears to be in contempt of state government attempts to resist councils from "rate gouging", for which so much publicity has been given. It is not unreasonable therefore that ILU residents regard the excessive rate rise as being a grossly unfair and opportunistic move by council.

Needless to say this rise is partly reflected in the valuation change, but it is our view that council has failed, or have given scant regard to the financial structure and the complexities surrounding retirement village culture and environment, and more particularly, the value such establishments add to the Bunyip community.

## Issues

The issues listed below are by no means exhaustive and have been canvassed before the Chief Executive Officer of the Shire, senior Shire staff and some individual Councillors over recent years. Unfortunately our pleas for rate equity have received a negative response.

The draft budget presents a window of opportunity when council decision makers might reconsider our concerns in a new light.

One again we offer the following:-

- As opposed to the general urban ratepayer, Hillview ILU residents purchase a 100
  year lease. They therefore have no proprietary rights such as title to their property, a
  right that is enjoyed by the owner of the quarter acre suburban block. They are
  unable to sub-lease their units, mortgage them or offer them as any form of security.
- Further, ILU residents, as opposed to the suburban block owner, are required to comply with restrictive lease terms and by-laws. It is of course conceded that persons who decide to move into a retirement village do so as a lifestyle choice and accept the burdens placed upon them by their lease agreements. However, there is a cost to such a lifestyle, and it comes in the form of management fees which provide funding for capital works and maintaining the infrastructure and upon any test, defray the costs to council in providing those services as is their function in maintaining neighborhood amenities to other parts of the Shire. As a result, Hillview ILU's are in many ways self sufficient and to a large degree are not dependent upon expensive council services as demanded by the quarter acre block owner.
- Retirement villages also provide the opportunity in increased rate revenue due to medium to small density housing. Such a rate increase is said to be up to 3 times that of a standard housing development.
- Drainage to village streets, car parks, paths and gardens are maintained at no cost to council.
- In an emergency, there is the availability of trained nursing staff.
- The Bunyip and District Mens Shed constructed by Hillview on retirement village grounds is fully maintained by funds contributed in part by ILU fees and charges.
- Reduced capital expenditure for council for aged community facilities and infrastructure.
- Self funded and organized residents activity programs (e.g. current Quilt Show).
- Reduced demand for HACC services due to support services available within the village.
- There is a reduced demand for council for community transport services due to Hillview having ownership of a small bus which is used on a regular basis to transport residents to shopping complexes.
- · Reduced public liability and infrastructure insurance risk policy.

It ought to be common ground that there is an abundance of council services available that are ordinarily provided to the suburban block owner in the normal course of council activities and functions that are not required by ILU residents, simply because those items of infrastructure (and maintenance) are supplied and funded solely by the ILU residents. For these reasons alone it could be cogently argued that the rates imposed by council on ILU residents are needlessly duplicated.

More strident ILU objectors might describe such a duplication as "double dipping" resulting in the council being unjustly enriched.

It may be suggested by council that applying their Base Rate (Levy) of 0.003364 (rate in the dollar) to village residents, as opposed to applying the Urban Rate (Levy) of 0.003566 described, "as Land with a dwelling in the Urban Growth Corridor..." would be a sufficient discount to ILU residents. Such a claim ought to be rejected out of hand for all the reasons advanced in this submission.

## Conclusion

Therefore, based on the views expressed above, that council seriously consider in their budget process for the 2017 – 2018 financial year, setting a differential rate in the dollar that adequately reflects the concerns of the Hillview ILU residents both here at Bunyip, and for the many other mature aged residents who have chosen such a lifestyle within the Cardinia Shire.

Such a favourable decision would provide a great deal of peace of mind to the residents, and as a consequence, inject some equity and fairness into the Shire's rating policy for now and into the future.

Forwarded for your favourable consideration please.

Yours sincerely,

Mr. Lawrie Milne President

Hillview Bunyip

Independent Living Units Residents Association.

Mr. Garry McQuillan

CEO

Cardinia Shire Council

PO Box 7

Pakenham 3810

Dear McQuillan

On behalf of the Nar Nar Goon Progress Association, Nar Nar Goon Recreation Reserve Committee and the Nar Nar Goon Primary School I wish to submit the following submission for consideration in the upcoming 2017-2018 budget deliberations by the members of the Cardinia Shire Council.

Sealing of the car park at the Nar Nar Goon Soldiers Memorial Community Centre (Community Centre)

The current gravel car park has served the community well over the past 37 years when the original hall was replaced with a new building. The hall is well used and the car park is used daily by parents of school children. It is also regularly used by visitors to the Community Centre such as

Bingo every Thursday night

Card Players Tuesday nights

**Scouts** 

Family celebrations Friday and Saturday nights

VFF Annual dinner

Weddings

Community meetings

Football and Netball matches

The car park can be dangerous at times due to loose gravel, uneven surface and falls have occurred. The construction of a sealed asphalted parking area would enhance the surrounding area and improve the experience of visitors to the Community centre.

We ask the council give consideration to this proposal

Regards

**Geoff Bramley** 

President

Nar Nar Goon Progress Association





Cardinia Shire Council

P.O. Box 7 Pakenham, Vic, 3810

Saturday 22 April 2017

P.O. Box 177
Pakenham, VIC, 3810

CARDINIA SHIRE COUNCIL

REC'D 2 6 APR 2017

☐ HARD COPY EXISTS☐ MADE DIGITAL

Dear Mayor and Fellow Councillors,

On behalf of the Cardinia Art Society and its members I am writing in support of the proposed development of the Cultural Centre Pakenham.

The new Art Space, increased foyer, improved rehearsal space and dance studio will be a huge asset to Cardinia Shire. The diversity of this project is well considered and very exciting!

I congratulate the shire in the timing of this venture as it is important to cease the moment. With a vibrant Art Community currently active within the Shire, this development will be well appreciated and utilized. New groups recently formed include the Cardinia Art Society and secan. Also it is important to note that with Mark Fawcett as Manager we also have the required expertise to develop and manage this facility.

I wish you well in your budget deliberations and look forward to the exciting year ahead.

Please find attached a petition generated to demonstrate the wide support for this venue redevelopment. The petition signatures have been collected over several events.

Yours sincerely,

Gilli Rorald.

Jillian Ronald

Secretary Cardinia Art Society President Art Show Pakenham

Name	Phone	Date
Mellind a Kavanagh	0422 443296	23/4/17
Dena Ottallown	0435463366	23/4/17
Bell Quadara	0414 07167	23/4/12
Geren Weef!	059411283	33/4/17
Mayaret Photos	6421:785534	23/4/17
Greeta Moore.	0407335508	23/4/17
LEAH DENTON	0447074465	23/4/17.
-INNETTE SLATTER!	0419890150	23/4/17
WILMA VAN EVIK.	041703050	23/4/17
Mendy ANKUS	0417169133	274/17
		AND

Name	Phone	Date
Matilda (naffey	0407831159	23/4/17
Asmi Gipla	0450040846	23/4/17
Carol Levelles	C413 622 426	23/1/17.
Alexander Funde	0416 560 417	23/4/17
Truly Loundes	0497280580	23/4/17
Sheree Martin	G4181 93 327	23/4/17
Hannelose Hofelie	E & E F & 6 20 PJ	23/4/17
C BALLETZ	0417316945	23/4/17
R. FISHEL	0409772911	23/4/17
A FISHER	0409772911	23 4-17
Juan Leever		13.4.17
Nous O'corrocc	out on 764	23/4/17.
ANNA ESERCECUEI	0459270140	23-04-67
Louise Marsh	0415524298	23/4/17
AND IN PROPERTY AND ADDRESS AN		

Name	Phone	Date
Name Barbara Ward	0411211388	4.3.17
	0400195347	4.3.17.
alan Buskid	5945 7816	4.3.17
Dorsen Burkett	1 /	, 1
Kapina Jen	0409202702	4-3-17
1. Scoling		
I Dent	97896442	4-317.
cmc master	0456 417 422	4-17.
V+ M MITCHELL	0417035201	4-3-2014.
Annie Jones	0447590933	4/3/17.
Grace Mietzcke	040 1431640	4/3/17
Jan Dohenty	C) 468 360 801	5/3/17-
Margaret Tasket.	59959652	5/3/17.
mayard Bailey	0425878222	5-3-17
	0405317-244	5/3/17

Name	Phone	Date	
L. wentherwel.	03 59428401	5-3-17	
B. Westhorhed	0359428401	5-3-17	
C. DATKINS	0431278900	5.3.17	
C. Guince	0417528017	5-3-2017	
DENTY OCHWELL	5946959	5-3-7217	
Wal May	59451877	5. 3.2017	
- Ton Multo CK	59457587	5 3 2017	
Rita Barsons	5945 7884	5 3 2011	
DAVINE GIERRE	0435 22 495	5.3.17.	
TINO CIANGO	Û1128 118 488	5.3.17	
CUE SLATTERY	0419 533 837	5.3.1/1	
Hower Cudyes	O433433982	5.3.17	
Robine	0422003464.	5-3-17.	
Di Leokusoo)	9796 8234	5-3-17	

Unit 213,	CARDINIA SHIRE COUNCIL
Cardinia Waters Village,	REC'D - 1 MAY 2017
36-40 Racecourse Road,	☐ HARD COPY EXISTS ☐ MADE DIGITAL
Pakenham Victoria 3810	MADE DIGITAL
28/4/2017	

Dear Sir,

I bring to your attention the enclosed printout highlighting the inequality forced upon residents in Retirement Villages.

In a nutshell this outlines what retirement village residents across (not just Victoria), Australia as to the unfairness of the Council rating system.

I am horrified to have discovered that my Council rates at the above address, are almost the equivalent of where I previously lived in Windermere Boulevard,

It is indeed 'double dipping' at the expense of retirement village residents, and we respectfully request that this matter be reviewed and adjusted as soon as possible.

Yours respectfully,

Pakenham.

Mrs. Jill Henderson



Melbourne's rating system PENALISES retirement village residents for being self-sufficient. Council rates and village maintenance fees result in **DOUBLE** charging for one set of services.

Our village services and facilities save the Council money, but we get little or no recognition for this.

This is not fair.

So I am calling on the Cardinia Shire Council to apply a differential rating on all local retirement villages to restore equity for rate payers.

- Authorised by: Saly Capp VICTORIAN EXECUTIVE DIRECTOR Property Council of Australia



uncil of Australia Shibaon St VIC 3000



1 May 2017

Committee of Management Cardinia Waters Village 36 Racecourse Road Pakenham 3810

#### SUBMISSION TO CARDINIA SHIRE COUNCIL

## Ref. Differential Rates/Rebate Scheme for Retirement Villages

Dear Councillor,

This submission is presented on behalf of residents who reside within the self-funded community of Cardinia Waters Village. We seek consideration for a rate differential or rebate scheme that acknowledges the fact that retirement villages do not use or place strain on the general infrastructure expenditure that Council collects on rateable properties.

Retirement villages are designed to provide independent living to residents through the collection of maintenance fees (resident levy) which fund the provision of private services such as waste disposal, street lighting, 24/7 emergency care call systems, road and footpath construction, landscaping, street signage and sporting facilities. In addition, our village provides health and wellness facilities (pool, gymnasium, water aerobics, yoga etc.) for residents as well as visiting health professionals.

It is our contention that whilst similar facilities are also provided by Council through its collection of general rates, retirement village residents are incurring additional costs each year because of the duplication of services which must be recognised.

I refer Council to a 2014 Petition that was presented to the Legislative Council of Victoria, and which states:

"In Victoria there are approximately 38,000 residents living in approximately 400 retirement villages. Currently residents pay totally to repair and maintain their own facilities within their villages by fees paid to the managers and/or owners of the villages.

These facilities include several kilometres of roads, footpaths, kerbs, drainage and street lighting. A number of villages also manage their own rubbish removal and include that cost to residents.

Many villages also provide a number of services such as library, swimming pools, suitable sporting facilities, medical support etc., thus reducing pressure on the community use of these facilities provided by council".

For the record, Cardinia Waters Village provides and maintains the following facilities within the village:

- · Gymnasium and associated sports equipment
- Pool, sauna and spa associated water exercise activities
- Competition level bowling green and sport equipment
- Meeting and medical consulting rooms
- · Cinema cum lecture room
- Hairdressing salon

- Children's playground area and BBQ facilities
- · Registered wetlands and wildlife area

We also would like to draw attention to the objective in Section 3C (2) (f) of the Local Government Act i.e. for Council to:

## "Ensure the equitable imposition of rates and charges"

We note that Council has the power, under Section 161 of the Local Government Act, to adopt a differential rate for a specified range of land uses, including retirement villages.

Under Section 3A (1) the primary objective is to endeavour to achieve the best outcome for the local community; while under Section 3C (2) (f) a council has the objective to ensure the equitable imposition of rates and taxes.

Under the Ministerial Guidelines for Differential Guidelines the council <u>must</u> give consideration to reducing the rate burden for retirement village land as defined by the Retirement Villages Act 1986.

Village representatives have enquired of retirement villages in other municipalities and found some councils do offer a form of rebate through what is called a "Development Grant". Simply put:

- > Council looks at the current occupancy of rateable units as at 1st July each year
- > It then applies that figure and multiplies it by an indexed figure each year
- > The village applies for the development grant each year, and
- > The village must outline on what and how the grant will be disbursed
- > Expenditure must be on improving village infrastructure or capital items
- > If this meets basic guide-lines then council approves that year's application

In conclusion, we ask that Cardinia Shire reviews its stance on rate relief for retirement villages within the municipality, and request strong consideration be given to such relief when finalising the 2017 – 2018 Shire Budget.

We would appreciate the opportunity for village representatives to personally present this submission to Councillors prior to adoption of the Council Annual Budget.

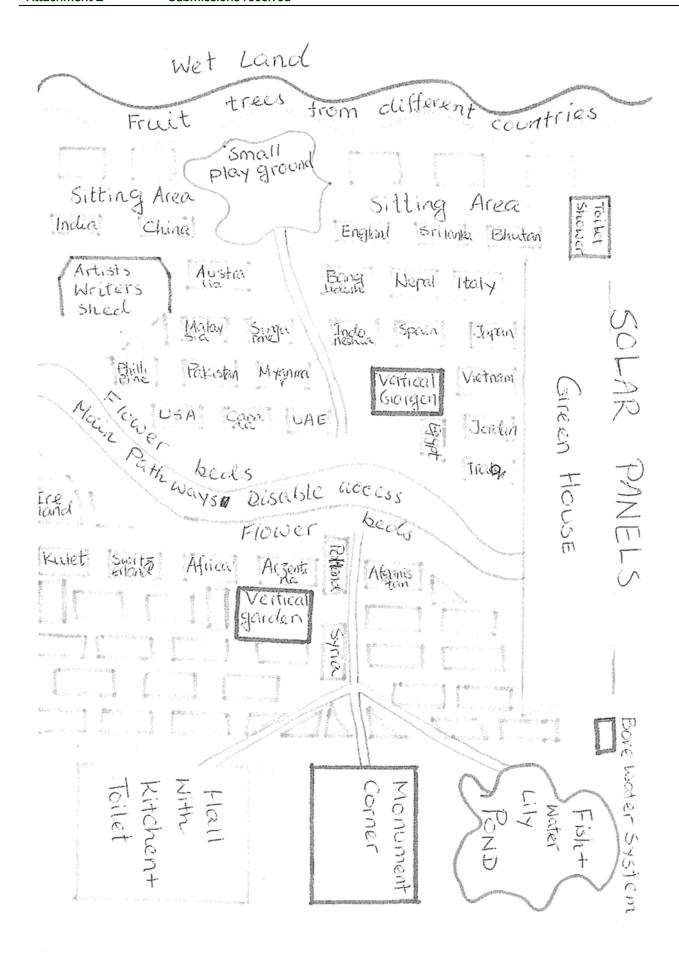
Yours sincerely,

Dorothy Tippelt Chairperson Cardinia Waters Village Services Association Inc.

# THINGS WE CAN DO & ACHIEVE

- Social Cohesian by involving Community, schools and businesses.
- Schools will form different group based on nationalities. Each school then can send 1/2 group in each day of the week to mix up the children from different schools. Eq: Public, Catholic, Private, Islamic, an special needs and many more schools
- · We will run "Well Being & Health" classes for school childrens. Women & Men.
- · Cooking classes where people can share recipes, cooks meal, school children can cook for elders 2 volunteer other time.
- Run monthly/Fortnightly Lunch/Dinner Where we can showcase different cultural cultural cultural be able to sell food to local people. Profit will be used for maintainance of the facility. This can also help our community to understand 2 embrace diversity.
- · Play group for young childrens.
- · English & technology classes.
- · Sewing, baking, yoga, dance classes for Women.
- · Music & drama for Youth
- · Men's shed & coffee club.

- · Home work classes.
- · Math & Chess club.
- · Help set up small business like, catering, alterations, dress making, horticulture e.t.c. OFFICER is the most diverse community in CARDINIA SHIRE. Where many migrant+refue Womens are staying home for various reasons. In ability of speaking english, overseas education, not being able to drive or simply for looking after childrens. They are isolated from family & friends. Depends on husband/partner for going shopping or out. Their self-esteen becomes very low, can't trust others. We need to get them strength their self-esteem 2 skills through some of these programs So, they can achieve what they want to do, Go back to work, start small business, make decision, stand up for themselves or their families



To Cardinia Shire Council
Attention Chief Executive Officer

Please accept the following comment with reference to the Council Plan and Annual Budget 2017/18.

The Council Plan has been very well prepared and encompasses a huge amount of responsibilities for which Council is now responsible having regard to the growth of population and development that continues to increase according to government policy. The attention to social, health and community wellbeing strategies is impressive as is also the plan for managing the environment, which will all rely on the outcome of the economic strategy on which the Council budget is based.

Considering the amount of people now resident in the municipality, the interest in the Annual Budget preparation is not very strong. Attention should be given to the need for increased input and community interest and by what means that can be achieved. It will be important to note the number of people who attended any of three community consultation opportunities offered in the Council Budget public notices.

The capping of rates will be at 2% this rating year will be a challenge for the Council Budget and careful choices will be necessary as the spending goes forward.

In the growth corridor, there will be government funding provided which is obviously tied to the various needs of the increasing urban development and intended to supplement council expenditure on new infrastructure of all kind including, sportsgrounds, child and maternal care, and the huge variety of required community needs listed in the Budget. The level of government funding needs to increase on the basis that Council has to fund its commitments to the communities beyond the urban growth boundary.

The following items are recommended as needing Council attention and should be noted and included in Budget allocation.

In established older Pakenham residential streets located south of the town, there are neglected drainage pits which have not been regularly serviced and cleaned out and which urgently require maintenance. Several identified drainage points north of the highway require cleaning and maintenance.

A damaged metal bollard corner of John and Main Street requires replacement.

Items outside the urban growth boundary in the rural location also require Council funding. Several sections of Seven Mile Road between Nar Nar Goon and Ballarto Road could be regarded in dangerous condition for vehicle traffic and need urgent attention.

Latta Road in Nar Nar Goon has drainage problems that are being neglected.

Nar Nar Goon Community Centre car park is in need of sealing due to its frequent use by local residents.

Civic Centre Reception. Due to greater demand by an obviously increasing number of callers, the Council telephone reception service requires assessment with regard to the ability of callers to contact Council in a reasonable timeframe. Employment of a casual or part time extra person during identifiable heavy load period of calls would benefit both staff and callers.

Gloria O'Connor

Cardinia Ratepayers & Residents Association.

3rd May 2017

5 Landy Cct Pakenham, Vic, 3810 2017.05.02

CEO Cardinia Shire Council

Response to Budget 2017



#### **Executive Summary**

The attachment affirms the approach of Council in "Creating a future, 2017" that considers the needs of its people. The Budget affirms the principles with allocated resources.

Council has identified many issues facing the Shire whilst solutions are harder to pin down.

By not including the draft "Pedestrian and Bicycling Strategy 2017", still to be finalised and adopted by Council, the budget estimates beyond the current year or so are likely to be seriously understated.

By not considering the above strategy to date, Council is now in a great place to tackle many of the identified social and welfare issues faced by the whole Shire. By using the strategy as a vehicle for change, Council in working with its communities can initiate "bottom-up programs" that nurture and grow individuals, families and communities across the whole Shire simultaneously.

( lib ash (se)

Rob Castelow

2017.05.02 5 Landy Cct Pakenham, Vic, 3810

Cardinia Shire Council
Proposed Budget 2017-18

Creating the future
Draft Council Plan 2017

CEO Cardinia Shire Council

Thank you for the opportunity to respond to these documents.

In considering the Budget, I have also considered the document "Creating the future; draft Council Plan 2017"

The document "Creating the future" is a very good guide for the future directions of the Council, should it be adopted, however I believe that changes are needed to its suggested methodology. This will impact on the future budgets of Council.

For me the document shows good intentions by Council to tackle some of the real issues of growing healthy communities, but I am concerned that Council does not have the resources or the skills to implement the programs in a timely manner.

For example, the health concerns of obesity and proper nutrition are primarily individual issues before they become community problems. These two "people problems" will cost the community greatly, but how people live their lives as sentient individuals cannot be changed by imposition (in Australia). Only individuals can change their own behaviour, and even then, positive educational programmes promoted by doctors, health experts and Councils will fail unless the individual can find something that will benefit them in real terms, i.e. there has to be an incentive to change.

In this sense and for this example, maybe Council can consider incentives that link healthy lifestyles (healthy body mass, healthy eating, proper nutrition, exercise etc.) with something that Council can provide to individuals that will help them change their values, attitudes, and finally, their behaviours. (An example might be – an obese person sees their GP, starts a program of weight reduction through better nutrition etc. which is organised by Council, and the person receives free membership to a gym or personal trainer for six months. An

accredited agent helps the individual stick to the program and helps them integrate into a mutual support group which is also supported by Council.) Council promotes the ideas with GPs and other stake-holders, they develop methodologies and in due course it is promoted and put into place.

In this sense Council is tackling the community development issues (that it has identified in their "Creating the future" document) in really creative ways. It is not top down "imposed", but it is individual and community development, delivered in creative ways. It is building strong healthy cohesive resilient communities, from the bottom up.

A key strategy for building communities is for Council to remember its roots – "roads, rates, rubbish'.

Roads and tracks were the connectors of families and communities. Communication was by people walking, riding or driving – delivering the news, sharing ideas and dreams. People gathering in halls or churches and they shared in growing community through telling their stories. Council has a real role in building "new roads" of community building. TV and mobile phones and alike have improved information sharing but they have done nothing to improve communication skills and community growth.

I am disappointed that "Creating the future" does not include the draft "Pedestrian and bicycle strategy 2017" in its consideration. These are the real roads that Council needs to develop and maintain because they allow people to connect with family and friends and build real communities of people within the Shire. (p.9 the strategy is not mentioned)

Under the title of Our Community, The Council wants to "foster a strong sense of connection between ... diverse communities". The Ped and Bike Strategy encourages that form of objective.

4 I have considered the financial data found on pages 26 and 27 of the "Creating the future".

It seems to me that the Council has not really considered anything more that the next financial year. The projections out to four years are not really believable.

Here is a summary of my analysis based on the supplied data:

The Shire population is to rise by about 4453 persons per year from 95219 in 2016, to about 117484 in 2021.

#### Statement of Human Resources

For the four years ending in June 2021

Salaries and Oncosts - operating (p.27)

	2016-17	2017-18	2018-19	2019-20	2020-21	
Budget	\$30.792m	\$33.130m	\$34.424m	\$35.744m	\$37.154m	
Est Pop'n	97446	101899	106087	110805	115258	
Operation Oncosts per resident of the Shire:						
	\$315.99	\$325.13	\$323.68	\$322.59	\$322.36	

As one might expect, there is practically no change in the Council overheads per unit of population. This is a good outcome in the sense that hardly anyone would complain!

## Capital and Maintenance Expenditure

For the four years ending in June 2021 (One item alone considered for this exercise.)

2016-17	2017-18	2018-19	2019-20	2020-21		
d Cycleways						
\$1.512m	\$2.375m	\$2.702m	\$1.401m	\$1.529m		
ucture						
\$31.690m	\$38.971	\$28.426m	\$22.863m	\$21.702m		
Total new works						
\$36.793m	\$44.486m	\$33.874m	\$28.954m	\$27.544m		
Footnaths and Cycleways as a Proportion of Total New Works						
	-			r		
4.1170	5.29%	7.98% .	4.84%	5.55%		
Expenditure on Footpath and Cycleways per unit of population						
\$15.52	\$23.31	\$25.41	\$12.64	\$13.27		
	d Cycleways \$1.512m ucture \$31.690m irks \$36.793m d Cycleways as 4.11% on Footpath an	d Cycleways \$1.512m \$2.375m  ucture \$31.690m \$38.971  rks \$36.793m \$44.486m  d Cycleways as a Proportion of 4.11% 5.29%  on Footpath and Cycleways p	d Cycleways \$1.512m \$2.375m \$2.702m  ucture \$31.690m \$38.971 \$28.426m  rks \$36.793m \$44.486m \$33.874m  d Cycleways as a Proportion of Total New W 4.11% 5.29% 7.98%  on Footpath and Cycleways per unit of popular	d Cycleways \$1.512m \$2.375m \$2.702m \$1.401m  ucture \$31.690m \$38.971 \$28.426m \$22.863m  irks \$36.793m \$44.486m \$33.874m \$28.954m  d Cycleways as a Proportion of Total New Works 4.11% 5.29% 7.98% 4.84%  on Footpath and Cycleways per unit of population		

The figures for 2019-20 and 2020-21 hopefully understate the reality of a growing Shire.

The projected costs of adopting the Pedestrian and Bicycling Strategy 2017 have to be added to the above expenditures other than those expenditures set aside to complete more of the Emerald to Gembrook trail. Council will have to find on average an additional \$4m to \$5m per year. This will include Grants sourced from others, and some additional Oncosts to be carried by Council.

## 5 The Budget Paper

The section "Strategic and Economic Development" of the Shire gives me great hope for the future. Dot points 3 and 4 highlight the need for Council to foster a culture of entrepreneurship and maintain a strong agribusiness sector.

In this sense, and in a wider sense, Council needs to consider partnerships with those who are able to deliver some of their programs. It is time for Council to act as an entrepreneur.

The Pedestrian and Bicycle Strategy 2017 provides Council with opportunities to develop and grow new ways of providing infrastructure and social programs.

It is understood that Council does not have the resources to build the entire infrastructure that is suggested in the Pedestrian and Bicycle Strategy 2017 – forgetting about finding the money. What an opportunity for Council to work with stake-holders in developing, constructing and maintaining walking and bike trails.

Local communities working with Council could provide resources beyond expectations. With the right balance of guidance and financial controls, Council might find that not only are local communities strengthened, new communities are formed that involve schools, farmers, land-owners, other stake-holders (like Melbourne Water, or VicRoads, or Landcare groups). Tourism possibilities can be realised, local farmers can find new outlets for their produce.

This is thinking outside the box for the sake of people. This is how the "challenges" (p.77) that Council thinks that it faces can be addressed; again not top down but rather facilitating a bottom-up approach to solving social, welfare and health outcomes. This is how individual behavioural changes can occur; people are encouraged to participate in new ways of identifying the reality of who they are, gradually accepting that they would like to be in "different place" and then giving themselves permission to make the change.

Council can do that. The Pedestrian and Bicycle Strategy 2017 gives Council the vehicle to change its relationship with the people of the Shire by empowering them to implement the strategy.

In doing so, Council provides real opportunities for individual growth and personal development. Council provides opportunities for local community growth through shared dreams, hopes and values, and at the same time promotes an environment for the whole Shire to lead the nation in helping people change their behaviours for the sake of their health, welfare and the wider good of their society.

This is a model for change that is empowering people for their own sake and for the greater good of society.

Rob Castelow Pakenham